# JAWAHARLAL NEHRU CENTRE FOR ADVANCED SCIENTIFIC RESEARCH



# ANNUAL REPORT 2015-16

ISSN.0973-9319



Smt. Nirmala Sitharaman, Minister of State for Commerce & Industry conferring IPO Special Mention Award to Prof K S Narayan, President In-Charge, and Dean (R&D), JNCASR, April 24, 2015.



Group Photo of IV India@DESY Steering Committee Meeting, in Goa on October 11-12, 2015. In the picture: front row (Left to Right) Ajay Sood, Helmut Dosch, Milan Sanyal, Praveer Asthana, A.N. Jayachandra. Second Row (Left to Right) Christian Schroer, Wolfgang Drube, Edgar Weckert, Dipankar Das Sarma, Frank Lehner, Chandrabhas Narayana



Student Buddy Programme, October 19, 2015 In the picture: A student from Jawahar Novodaya Vidyalaya participating in a lab activity with a student buddy from JNCASR.



In the picture: (from left to right)Mr Duncan Selbie, Chief Executive, PHE, Prof C N R Rao, Prof K S Narayan, Prof S S Vasan, PHE, (In last row) Mr A N Jayachandra, Sr Administrative Officer, JNCASR and Dr Jayanta Haldar, NCU, JNCASR



Conferment of Honorary Fellowship of JNCASR on Dr Kiran Mazumdar-Shaw, November 09, 2015

In the picture: (Left to Right) Prof V Nagaraja, President, JNCASR, Dr Kiran Mazumdar-Shaw, Chairman and Managing Director, Biocon Ltd., Bangalore and the Bharat Ratna Prof C N R Rao, Linus Pauling Research Professor, JNCASR.



Prof. Michael L. Klein, FRS, Temple University, Philadelphia, USA, conferred with the Honorary Fellowship of JNCASR on December 03, 2015.

# **ANNUAL REPORT**

2015-16



# JAWAHARLAL NEHRU CENTRE FOR ADVANCED SCIENTIFIC RESEARCH

(A Deemed to be University)

Jakkur, Bangalore – 560 064

Website: http://www.jncasr.ac.in

# **CONTENTS**

| The Centre   |     |
|--|-----|
| Foreword   | 1   |
| Introduction   | 3   |
| Objectives   | 4   |
| Progress   | 5   |
| Highlights of research and other activities                                  | 7   |
| Activities Chart   | 15  |
| Organisation Chart   | 16  |
| The Organisation   |     |
| Council of Management  | 17  |
| Finance Committee  | 18  |
| Academic Advisory Committee  | 19  |
| Faculties  | 20  |
| Administration   | 20  |
| Units, Centres, Computer Laboratory, Library and Endowed Research Professors | 22  |
| Academic Programmes  |     |
| Academic Activities  | 70  |
| Discussion Meetings  | 73  |
| Endowment Lectures   | 73  |
| Symposia/Workshops/Conferences/Winter School                                 | 74  |
| Fluid Dynamics Colloquia   | 75  |
| Seminars   | 75  |
| Lectures delivered at the Annual Faculty Meeting                             | 79  |
| Extension Activities   |     |
| Student Buddy Programme  |     |
| Visiting Fellowships   | 80  |
| Summer Research Fellowship Programme   |     |
| Project Oriented Chemistry Education Programme                               |     |
| Project Oriented Biology Education Programme                                 | 82  |
| JNCASR-CICS Fellowship Programme   | 82  |
| Intellectual Property  | 84  |
| Research Programmes  |     |
| Research Areas   | 88  |
| Research Facilities  | 90  |
| Sponsored Ongoing Research Projects  | 91  |
| New Sponsored Research Projects  | 96  |
| Publications   |     |
| Research Publications of Units   |     |
| Research Publications of Honorary Faculty / Endowed Professors               |     |
| Awards / Distinctions  | 128 |
| Financial Statements   | 132 |

# THE CENTRE

### **FOREWORD**

I am delighted to present the Annual Report for the year 2015-16 while JNCASR is emerging as one of the leading institutions in the country for higher learning and research in frontier areas of science and engineering. Recently, in a report on ranking of Indian educational and research institutions (published by Nature Group of Publishing), JNCASR was placed in the seventh position, pointing to our emergence.

Being a Deemed-to-be-University, the Centre awards degrees such as M.S. (Engg.), M.S. of Integrated Ph.D., Ph.D., and Post-graduate Diploma in Materials Science (PGDMS). In addition, Post-graduate Diploma in Science Education (PGDSE) is also offered to provide opportunities for science teachers in enhancing their teaching skills. There is a steady increase in the number of research students in the Centre pursuing various academic programmes. The present student strength is 305. Sixty-three students joined the Centre during August 2015 session and eight students joined during the mid-year admission in January 2016. Twenty-nine students were awarded Ph.D. and three with M.S. (Engg.). Under the M. S. of Integrated Ph. D. – eight students were awarded M. S. in Biological Sciences, five students with M. S. in Chemical Sciences and four students with M.S. in Materials Science. In addition, one student was awarded the Postgraduate Diploma in Science Education (PGDSE) and three with Postgraduate Diploma in Materials Science (PGDMS).

It is satisfying to note that academic, research, fellowship and extension programmes have been progressing as per the plan. A series of programmes were organized by Education Technology Unit (ETU) and Hall of Science toward the popularization of science within Karnataka as well as other remote areas of the Country.

It is a matter of great pride that Prof. Umesh V. Waghmare has received the prestigious Infosys Prize 2015 in the category of Engineering and Computer Science. Prof. C.N.R. Rao was felicitated with Honorary Doctor of Science from Institute of Liver and Biliary Sciences (ILBS), New Delhi and Honorary Doctor of Engineering from National Cheng Kung University, Tainan, Taiwan. A number of other faculty colleagues have received awards and honours during the year 2015-2016 (a detailed list is given under Awards/Distinctions in pg. no. 128). Students have also marked their presence in national and international conferences and received best poster awards. Hearty congratulations.

Researchers in JNCASR have continued to excellence in science through their discoveries and inventions. Increasing number of publications in reputed high-impact factor international journals is one of the indicators of our scientific performance. The quality of our research is also evident from the fact that during the financial year 2015-2016, 28 patent applications were filed (India-10, International Patent Application under PCT-4, USA-3, Europe-2, Australia-2, Canada-2, China-1, Japan-1, Korea-1, Brazil-1, Hong Kong-1) and 13 patents were granted (USA-5, Europe-4, China-2, Japan-1, Germany-1). Taken together, the Centre till date has filed 219 patent applications (India-73, PCT-45, USA-46, Europe-20, Japan-7, China-6, Korea-5, Australia-5, Brazil-3, Canada-3, S. Africa-2, Vietnam-1, Israel-1, Germany-1, Hong Kong-1) and obtained 53 patents (USA-25, India-8, Europe-8, Japan-4, China-3, S. Africa-2, Australia-1, Korea-1, Germany-1), in addition to registering one Industrial Design and One Trade Mark.

Vibrant research collaborations within and across the Units, with institutions in India and abroad have contributed in no small measure to our success. One such example is the signing of the Memorandum of Understanding (MoU) with Public Health of England for the research and development of antimicrobial compounds and

exploration of their pharmaceutical applications. We have achieved success in translating our discoveries and innovations and also explored ways to get them licensed. The inauguration of our first start up called Sankhya Sutra Labs Pvt. Ltd., is in that direction. This start up is of importance to the strategic sector of the country as well. The visit of European Union (EU) delegation on October 28, 2015, led by Mr. Denis Dambois, First Counsellor and Head of Research and Innovation along with members from different EU countries has given us an opportunity to increase and expand our international collaborations. To enhance interaction between academia and industry with an objective to license our discoveries, Industry Meet at JNCASR was held on March 08, 2016. Technical Research Centre (TRC) has been established at JNCASR in early 2016 with support from the Department of Science & Technology, GoI as an in-house multifaceted platform to escalate JNCASR's efforts in translating its research and development into products and processes for greater economic and societal benefits. Accordingly, TRC has been working to achieve the said objectives through multiple means, viz., building R&D infrastructure required to graduate its select technologies/know-how/IP to next technology readiness level, creating and nurturing start-ups based on IP developed at JNCASR, transferring/licensing JNCASR's technologies/IP for commercial exploitation, and collaborating with industrial partners to undertake joint R&D projects of techno-commercial importance. The visit of Shell Global R&D team and Singapore Astar team has given us an opportunity to further expand our international collaborations. Hon'ble Union Minister of Science and Technology and Earth Sciences, Dr. Harsh Vardhan inaugurated the Neuroscience Building at the Centre on February 09, 2016 and addressed the faculty members. Prof. K. VijayRaghavan, Secretary, DBT also visited the Centre and had a discussion with the faculty.

The Centre maintains its vibrant academic activities through conferences, seminars, colloquia and discussion meetings.

The progress and the developments at JNCASR were possible with the continuous support from the Department of Science and Technology, Govt. of India. Now we are hoping to further improve the infrastructure and augment facilities through the funding from Department of Science and Technology (DST), Department of Biotechnology (DBT) and other sources. We have also begun embarking on some new initiatives and areas of research to remain as an emergent institution of higher learning.

**Prof. V. Nagaraja** President, JNCASR



### INTRODUCTION

The Jawaharlal Nehru Centre for Advanced Scientific Research (JNCASR), Bangalore, a premier research institute in the country, was established in the year 1989, the birth centenary year of Pandit Jawaharlal Nehru, by the Department of Science and Technology. The objectives of the institute are to pursue and promote scientific research and training at the highest level in the frontier and interdisciplinary areas of science and engineering. The number of publications in international journals of repute and the filing of patents is steadily increasing year by year. The Centre, which is now twenty-seven years old, is creating news regularly in the scientific world with its breakthrough discoveries. The Centre has research collaborations with several national and international institutions. In recognition of the achievements of the Centre, the Ministry of Human Resource Development (GOI) has accorded the status of Deemed-to-be-University, to enable the Centre to train quality manpower. The faculty members of the Centre have received national and international recognitions. Several faculty members of the Centre are Fellows of National and International science and engineering academies.

Prof. C.N.R. Rao, the founder of the Centre, held the office of President from 1989 to 1999. He is presently the Honorary President of the Centre. Prof. V. Krishnan, who succeeded him, served as President from 2000 to 2003. Prof. M.R.S. Rao was President from 2003 to 2013 and Prof. K.S. Narayan was In-charge President from 2013 to 2015. Prof. V. Nagaraja is the current President since October 2015.

\*\*\*

# **OBJECTIVES**

### The objectives of the Centre are:

- 1. Establish and conduct world-class research in science and engineering;
- 2. Foster interdisciplinary and collaborative research;
- 3. Establish state-of-the-art laboratories, computational and infrastructural facilities for conduct of scientific research;
- 4. Generate human capital through high-quality Ph.Ds in science and engineering;
- 5. Increase awareness about science and research among school and college students through science outreach and extension activities;
- 6. Take research from laboratory to society.

\*\*\*



### **PROGRESS**

We have accounted several memorable and exciting moments including some major discoveries and innovations during the reporting year. Significant progress has been reported by all the research units of the Centre.

There was a good intake of students into the different degree programmes during August 2015 and January 2016 academic sessions, wherein 63 students joined in August 2015, and 8 in the mid-year admissions during January 2016. The current student strength at the Centre is 305. After completing a successful tenure at the Centre, 53 students have received their degrees this year under the different degree programmes which include the award of 29 Ph.D. and 3 M.S. (Engg.) degrees. Under M.S. of Integrated Ph.D. out of total 17 degrees awarded - 8 were in Biological Sciences, 5 in Chemical Sciences and 4 in Materials Science. In addition, 1 student was awarded Postgraduate Diploma in Science Education (PGDSE) and 3 students were awarded the Postgraduate Diploma in Materials Science (PGDMS). Thus far the research and training at the Centre have led to the award of a total of 208 Ph.D. degrees, 58 M.S. (Engg.), 3 M.S. (Research), 103 M.S. (of Int. Ph.D.), and 1 M.Sc. (by Research) degrees, and 8 PGDSE and 12 PGDMS.

The Centre has emerged as a place for interdisciplinary research, with effective interactions among scientists with backgrounds in biology, chemistry, engineering and physics. The JNC community has been working not only in pursuit of research but also on dissemination of science-related activities reaching out to the common man. In recognition of its contributions to research and training, the Centre and its faculty members have received various national and international honors and accolades during the year. In recognition of the Centre's significant achievements in the field of patent oriented R&D and intellectual property promotion, the Centre received the IPO Motivation Award from Indian Patent Office in the National IP Awards 2015 function.

Among faculty members, Prof. C.N.R. Rao received several prestigious awards including the Japanese Government's highest civilian award, the Order of the Rising Sun, Gold and Silver Star and Kanbirkar Award 2016 of Shivaji University, Kolhapur; as well as Honoris Causa Doctorate of Science from Institutes and Universities namely, Institute of Liver and Biliary Sciences (ILBS), New Delhi, National Cheng Kung University, Tainan, Taiwan, D. Y. Patil University, Pune, and Indian Institute of Technology (IIT) Kanpur. Prof. Roddam Narasimha received Guru Shreshta Award-2015 from the Institution of Engineering and Technology and Distinguished Alumnus from University of Mysore Alumni Association. Prof. M.R.S. Rao received Goyal Prize in Life Sciences for 2012-2013. Prof. Umesh V. Waghmare received the prestigious Infosys Prize in Engineering and Computer Science (2015) and C.N.R. Rao Prize Lecture in Advanced Materials from Materials Research Society of India, 2016. Prof. K.R. Sreenivas was felicitated with Prof. Satish Dhawan Award for Young Engineers for the year 2013 and Dr. T. Govindaraju received Sir C V Raman State Award for Young Scientists for the year 2014 from Karnataka State Council for Science and Technology (KSCST) and Department of Information Technology, Biotechnology and Science & Technology, Government of Karnataka. Prof. Tapas Kumar Kundu received Dr. Nitya Anand Endowment Lecture Award by Indian National Science Academy, 2015 and G.P. Chatterjee Memorial Award for 2015-2016, awarded by the Indian Science Congress Association. Prof. Srikanth Sastry received the Distinguished Alumnus Award, Indian Institute of Technology, Bombay, 2015. Dr. Sebastian C. Peter was the recipient of MRSI (Materials Research Society of India) Medal for 2016. Dr. Subi J. George received NASI-SCOPUS Young Scientist Award 2015 in Chemistry. Dr. Santosh Ansumali was named as 2016 Outstanding Referee of American Physical Society (APS) journals. Dr. Kanishka Biswas received NASI-Young Scientist Platinum Jubilee Award (2015) in Chemical Sciences; Young Scientist Research Award, DAE-BRNS, India (2015) and Emerging Investigator 2015 in inorganic chemistry by Inorganic Chemistry Frontiers, Royal Society of Chemistry (RSC).

Several Ph.D. students have received awards and Best Poster prizes at national and international fora as a recognition of their contributions to science.

The Faculty members of the Centre have published around 257 scientific papers in reputed international journals, conference proceedings and books during the year 2015-2016. Most of the publications are from journals with a high impact factor. The average impact factor of the total 250 journal articles published for the year 2015 is 4.561.

Many patent applications were filed for new inventions. Details are provided in a separate section on "Intellectual Property".

The interactions with academic institutions and universities globally have continued and the Centre is expanding its formal ties in respect of collaborative research, exchange of graduate students and consultancy projects.

Honorary Faculty Members of the Centre have continued to play an important role in guiding academic and extension activities of the Centre.

Summer Research Fellowships, Project Oriented Chemistry Education Programme, Project Oriented Biology Education Programme, Visiting Fellowships Programmes and several other academic exchange programmes have attracted wide attention and have been highly successful. Thirteen scientists from research institutions across the country were selected for the Centre's Visiting Fellowships 2015-2016. The selected scientists were hosted by the faculty of CPMU, EOBU, MBGU, NCU, NSU, and TSU. Sixty-nine students availed the scholarship for Summer Research Fellowship Programme 2015 and received research training in various areas of physics, chemistry, biology or engineering at research institutes in Bangalore, and elsewhere in the country. Thirteen students were awarded the Rajiv Gandhi Fellowship for the year 2015. For Project Oriented Biology Education (POBE), out of 171 applications received, 10 students have been selected and under Project Oriented Chemical Education (POCE), out of 263 applications received, 11 students were selected. Nine students of POCE 2013-2015 have completed the programme successfully. Six scientists who were shortlisted under the JNCASR-CICS Fellowship Programme 2015-16 are from Nigeria, Uzbekistan, Ethiopia, Sri Lanka, Zambia and Cameroon.

During the financial year 2015-2016, 10 Discussion Meetings, 12 international conferences, workshops, and symposia were supported, either wholly or partially by the Centre. Around 47 seminars were held in addition to 13 Endowment Lectures, 8 Fluid Dynamic Colloquia, and 1 special lecture were delivered by eminent scientists.



### HIGHLIGHTS OF RESEARCH AND OTHER ACTIVITIES

### Chemistry and Physics of Materials Unit (CPMU)

The Molecular Modeling Group has made vital contributions in several areas, including gas storage, enzymatic catalysis, supramolecular assemblies and room temperature ionic liquids (RTIL). The vibrational and diffusional dynamics in the plastic crystalline phase of several RTILs have been studied using MD simulations. In Prof. S.M. Shivaprasad's research group, studies were pursued on the epitaxial growth of thin films and nanostructures which has resulted in interesting observations made in the growth of Gallium and Indium Nitride nanostructures. The research group discovered the mechanism of bond formation in the gallium nanowall network. Dr. M. Eswaramoorthy's research group worked on metal-free, electrocatalysts potential for hydrogen production (in electrochemical water splitting) and oxygen reduction (in fuel cells) with the focus to replace traditional Pt based catalysts. Direct synthesis of hydrogen peroxide using bimetallic catalysts, and gas separations through 2-dimensional layered membranes were few other areas of focus. Prof. A. Sundaresan's research group has discovered linear magnetoelectric effect in several A-site antiferromagnetic oxides, Co<sub>2</sub>O<sub>4</sub> and MnB,  $O_4$  (B = Al, Ga), which belong to the family of AB<sub>2</sub>O<sub>4</sub> oxides with spinel structure (Fd3 m). In these normal spinels, the magnetic ions (Co<sub>2+</sub> and Mn<sub>2+</sub>) located at the A-site, undergo collinear antiferromagnetic ordering at low temperatures where it exhibits magnetoelectric properties. Dr. Sridhar Rajaram's research group has developed a clear understanding of the charge transfer dynamics in twisted perylene solar cells. The Molecular Materials Group has explored various porous materials over the year and has studied a wide range of properties starting from gas adsorption, catalysis and sensing to super-hydrophobicity. The Light Scattering Laboratory has continued with the work on using SERS to study drug-protein interactions in p300 for its histone acetyl transferase activity, understanding the importance of Mg<sub>2+</sub> ion on transcription co-activator kpn1, developing a credible non-PCR based nucleic acid detection. Prof. K. S. Narayan's research group has demonstrated the utility of electric field application during the fabrication process which enables higher performance characteristics of organic transistors and solar cells.

### **Education Technology Unit (ETU)**

The Unit was involved in the concept, development, and production of books and multimedia CD-ROMs dealing with various disciplines of science for school students and teachers. The lectures/workshops for students and teachers were highly popular. These lectures and workshops are conducted on subjects such as Physics, Chemistry, and Biology. The Summer 2015 - Science Outreach Programme sponsored by the C.N.R. Rao Hall of Science, JNCASR was conducted in association with Himalayan Gram Vikas Samiti, Gangolihat by Prof. K.S. Valdiya during April 29-30, 2015. The Science Outreach Program conducted at Dashaithal, Gangolihat, Pithoragarh, Uttarakhand had participation from 122 students and teachers from various schools in the region. The Centre in collaboration with the C.N.R. Rao Education Foundation presented the National Award of Chemical Education (Donated by AVRA Laboratories, Hyderabad) to Prof. Uday Maitra. The C.N.R. Rao Education Foundation sponsored 2014 prizes for Outstanding Science Teachers were awarded to Smt. Meenu Wadhwa and Shri. Prakash Ramachandra Garagatti. A Science Orientation Workshop for Jawahar Navodaya Vidyalaya (JNV) students was organised for Class XI students from various JNV's across Karnataka. A workshop on '100 years of the chemical bond' was specially organized on January 29, 2016, to commemorate the centenary of the discovery of the chemical bond. The National Science Day programme had a short talk on the wonders of science followed by a demonstration of experiments in physics and chemistry by faculty and students of the Centre. The programme attended by 150 students and teachers was held on February 25, 2016. A Programme in chemistry was organized on December 8, 2015, where Prof. C.N.R. Rao, Prof. Andy Cooper, Prof. Ashok Ganguli and Prof. S. Balasubramanian delivered lectures on the theme of the chemical bond. 200

ANNUAL REPORT 2015-16

students and teachers participated in the programme. A 'Festival of Science' was organized in association with an NGO, Parikrama on January 21-23, 2016 for 200 children from about 40 schools. The theme of the festival was 'Energy'. Prof. C.N.R. Rao inaugurated the festival and addressed the students.

### **Engineering Mechanics Unit (EMU)**

For the year 2015-2016, activities in the Engineering Mechanics Unit include study of convection and instabilities in vibrated granular bed, fluid exchange between chambers having different density fluids through vertical and horizontal openings, shock-waves in dilute granular gases, development of an improved algorithm based on delayed difference scheme for large scale scientific simulations, implementation of lattice scheme for three dimensional multiphase simulations with high density ratios. Experimental study on drag-reducing polymer (DRP) indicated the occurrence of a delayed transition, the shift of instability to longer wavelengths in the DRP solution compared to that for plain-water. Considerable progress has been made during the year on DNS studies of the flow past a low pressure turbine blade. A very high resolution (190 million grids) direct Navier Stokes computer simulation has provided for the first time pressure distributions on the blade that are very close to measured values. The novel low drag wing planforms for turbo-prop aircraft, obtained by using optimization techniques, has now received patents from US, South Korea, and Japan.

### **Evolutionary and Organismal Biology Unit (EOBU)**

The Unit also continues to train personnel in the area of whole organismal biology through Ph.D., Integrated Ph.D. and M.S. programmes, as well as through participation of the faculty in POBE and SRFP programmes of JNCASR as well as similar outreach programmes run by the three Indian Science Academies and by DST and KVPY. A theory to understand why not only density (eggs per unit volume of food) but also the total height of the food column in Drosophila culture vials affects the nature of selection in crowded cultures and potentially leads to the evolution of competitive ability via different sets of traits has been developed. Work on the social structure of female Asian elephants was continued in Nagarahole and Bandipur National Parks. Distinct clans within the population was detected. It was found that clan membership did not change across years, that there were preferred associations within clans, and that there were significant correlations in pairwise association strengths across years, suggesting a fair degree of stability in this social structure. Observations on common myna foraging showed that there was a high degree of ephemerality in food resources at the level of the grids examined, and resource depletion within a day. In collaboration with colleagues at IISER Mohali researchers at EOBU had established NMR-based metabolomics combined with multivariate statistical analysis as a useful method for future studies on the interactions between circadian clocks and metabolic processes. Studies of the interaction between circadian pacemakers and sleep homeostat show that PDF+ neurons promote daytime wakefulness by silencing sleep-promoting dorsal Fan shaped Body neurons. In a study it was found that D. melanogaster populations selected for evening adult emergence exhibit delayed pupation and development times, higher fecundity, and reduced adult lifespan. D. melanogaster populations selected for evening adult emergence evolve circadian clocks composed of weak oscillators, greater developmental plasticity and higher period plasticity. The effects of polygamy were established on the activity/rest rhythm of male fruit flies Drosophila Pair-wise social interaction in males results in clock-independent sleep-enrichment in fruit flies D. melanogaster. Or47b olfactory sensory neurons regulate male-mating success in fruit flies D. melanogaster.

### Geodynamics Unit (GDU)

During the reporting period, the previously initiated studies on the plate deformation and the long-term tsunami



recurrence in the Andaman region continued. The ongoing research was also focused on the neotectonics and earthquake generation in the central Himalaya in addition to the Holocene climate evolution. The activities also included initiatives in organizing science outreach programmes in various districts of Uttarakhand. Work was continued to develop a robust chronological database on the Indian Ocean tsunami history from deep coring the tidal inlets and wetlands of South Andaman. Around 10-m long cores were collected from several sites near Port Blair that preserve bands of tsunami depositions alternating with regular cycles of tidal sedimentation. Research work on crustal deformation in the Andaman region involved the collection of GPS data from permanent sites established in the Andamans - a collaborative project with Centre for Earthquake Research and Information, University of Memphis, US. The work on the pre-earthquake campaign mode (before the great 2004 earthquake) acquisitions at Port Blair showed that the site started to subside between 2003 and 2004. In addition, during this period, the horizontal displacement of Port Blair with respect to India, deduced from 1996-2000 GPS data, changed its orientation from to that obtained during the 26th Dec 2004 co-seismic. As part of the studies on the earthquake recurrence along the Himalaya, varying techniques were employed. Stalagmites were used within the caves of the central Himalaya as proxies to characterize earthquake induced damage and developed a chronology of deformations identified on them. Earthquake induced liquefaction features was also used within the flood plains of Bihar and eastern Uttar Pradesh and a time series of major earthquakes was generated that affected the Bihar region. From studies related to the past climatic changes in Kashmir Himalaya, it was found that the Himalaya displays complex climatic variability as the mountains act as a barrier to atmospheric circulation for both the summer monsoon and the winter westerlies. Continuing climate change is predicted to lead to major changes in the strength and timing of the Asian monsoon, inner Asian high pressure systems, and winter westerlies are the main systems affecting the climate of the Himalayan region.

### Molecular Biology and Genetics Unit (MBGU)

In studies related to autophagy and autophagy related pathways in health and disease, the laboratory has identified small molecules that regulate autophagy in both yeast and mammalian systems. To identify these small molecules, a high throughput screening of several libraries consisting of ~ 200,000 compounds was carried out at University of California, Los Angeles (UCLA) using an in house developed real time autophagy assay.

In the studies dealing with the definition and epigenetic definition of centromeres, Molecular Mycology Laboratory (MML) has identified centromeres in related Candida and Cryptococcus species complex and established rapid evolution of centromere sequence and organization of centromere DNA elements in closely related species. This group also showed that the physical chromosomal location, rather than the DNA sequence per se, plays a determining role in centromere identity in Candida.

In Transcription regulation and chromatin dynamics studies, the Transcription and Disease Laboratory has discovered that highly abundant, multifunctional nuclear protein, PC4 is a bonafide chromatin component involved in the chromatin compaction and thereby genome organization and transcription regulation. PC4 knockdown stable cell line was generated and it was found that PC4 is indeed involved in genome stability. Interestingly, in a large number of breast cancer samples, PC4 expression was found to be down regulated.

Research related to stem cell potency and cardiovascular development, the research group has integrated small molecule mediated and microparticle engineering approaches to modulate the mesenchymal stem cell (MSC) secretome in a non-genetic approach for stem cell manipulation. Through this, the pro-inflammatory components were inhibited, yet generally the beneficial anti-inflammatory and pro-angiogenic components were maintained.

In HIV-1 subtype-C strain research, the research group has been actively engaged in understanding how HIV-1 establishes and maintains viral latency. It was found that stronger the viral promoter, the faster the rate of latency establishment which appears to be paradoxical. However, the process of latency is controlled by Tat. The process of viral latency is more intriguing in the context of subtype C of HIV-1 as these viral strains are acquiring a greater magnitude of variation in the viral promoter.

In the studies related to molecular genetics of hereditary, prelingual, sensorineural hearing impairment, over 500 families with at least two members with congenital, autosomal recessive, prelingual, non-syndromic, severe-to-profound deafness were examined. A detailed examination of seven deafness-causing genes was carried out: Cx26 (connexin 26), Cx30 (connexin 30), TMPRSS3 (transmembrane serine protease 3), TMC1 (transmembrane cochlear-expressed gene 1), HAR (Harmonin), CDH23 (cadherin 23) and TMIE (Transmembrane inner ear expressed gene). This work has revealed a large spectrum of pathogenic mutations in these genes: 18 mutations in Cx26, 1 mutation in Cx30, 8 mutations in TMC1, 4 mutations in TMPRSS3, 6 mutations in HAR, 4 mutations in CDH23 and 4 in TMIE.

In protein engineering and molecular parasitology research, the Laboratory has continued its studies on mitochondrial metabolism in Plasmodium falciparum and on molecular enzymology with focus on enzymes involved in purine nucleotide metabolism in the parasite. Using biochemical and X-Ray crystallography tools, the group has established for the first time a molecular basis for ammonia channeling in GMPS. Further, a highly stable succinimide and its role in stability of HjGATase has been established. In collaboration with the groups of Prof. S. Balasubramanian and Dr. Meher Prakash, the molecular mechanism of the activation of parasite HGXPRT was established using experimental approaches and MD simulation.

With regard to mechanisms underlying pathogenesis of human cerebral malaria, the Molecular Parasitology Laboratory has focused its research activities last year on functional characterization of autophagy proteins in Plasmodium falciparum, which is relatively an unknown field.

Mrhl is a long non-coding RNA that was discovered in Prof. M.R.S. Rao's laboratory encoded within meiotic recombination hotspot locus. It is a 2.4 kb, unspliced, polyadenylated transcript, transcribed from the 15th intron of PHKB gene present in chromosome 8 of mouse. The expression of lncRNA is significantly altered in hormone responsive cancer tissues. The RNA is down-regulated in breast cancer tissue and cell lines and ectopic expression of the RNA in breast cancer cells reduced cell proliferation and migration suggesting a possible role of LOC284454 RNA in breast cancer pathobiology.

### **Neuroscience Unit (NSU)**

Epilepsy is a relatively common brain disorder defined by recurrent and unprovoked seizures. Genetic generalized epilepsies (GGE) account for 50% of all epilepsies and have substantially complex genetic basis to their etiology. In an earlier work in this laboratory it was identified that a number of mutations in CASR present exclusively among genetic generalized epilepsy patients. The six mutations, identified by the researchers of the group led by Prof. Anuranjan Anand, are rare, missense changes altering highly conserved CASR residues: p.Glu354Ala, p.Asp433His, p.Ser580Asn, p.Ile686Val, p.Arg898Gln and p.Ala988Val. A functional analysis was carried out comprising a (i) MAPK (mitogen-activated protein kinase) assay and (ii) Inositol monophosphate (IP1) accumulation assay, in cultured mammalian cells for the six CASR mutations identified.

In collaboration with colleagues at IISER Mohali, Dr. Sheeba Vasu's research group has established NMR-based metabolomics combined with multivariate statistical analysis as a useful method for future studies on the interactions between circadian clocks and metabolic processes. Their studies reveal that the oscillations in neuropeptide levels in the axonal arbors of critical circadian neurons are not causal agents of circadian activity/rest rhythms unlike previously believed.



In Dr. Chellaiah's lab, efforts were made to understanding the functions of SYNGAP1 in brain development. One of the questions the Group has attempted to answer is how does Syngap1 heterozygous mutation affects the function of GABA by modulating the switch of Cl- transporters during development. Their preliminary results show that this mutation advances the switch of Cl-transporters during development, thereby regulating the function of GABA during development.

Organic polymers serve as the active biomaterials for the bioelectronic interface in the field of neuroprosthesis based on their opto-electronic properties, mimicking the natural photosystems. In this study, Prof. K. S. Narayan's research group used a human neuronal in vitro model, SH-SY5Y & in vivo model, BALB/c, to access the viability and proliferation of cells towards different substrates and converting them into mature human neurons by differentiation process.

### **New Chemistry Unit (NCU)**

Several aspects of the chemistry of materials were pursued by Prof. C.N.R. Rao. For more than five decades, Prof. Rao has been working on transition metal oxides. His group has initiated two major programmes on energy research: one related to artificial photosynthesis involving photocatalytic oxidation of water by nanoparticles of Mn and Co oxides and the other on photocatalytic H2 generation by hybrid nanostructures by using the Z-scheme. He is continuing to conduct research on graphene and graphene mimics. Graphene mimics include a few layer or single layer materials formed by layered inorganic compounds such as MoS<sub>2</sub> and TaS<sub>2</sub>.

Dr. T. Govindaraju's major research efforts were in the development of diagnostics and therapeutics for currently incurable neurodegenerative diseases such as Alzheimer's (AD) and Parkinson diseases (PD). Several solutions were explored to address issues related these diseases by elegantly combining the multidisciplinary-chemical biology approaches. Hybrid peptoids and small molecule-based molecular tools were developed in his laboratory, which are capable of clearing the toxic plaques through the natural cellular process.

Efforts were made by Dr. Jayanta Haldar's research group to design various strategies to prevent and treat pathogenic infections, especially towards pathogens that have developed resistance to the already marketed drugs. One such strategy utilizes lipidated vancomycins and their sugar conjugates, which is the most active drug against vancomycin resistant Enterobacter sp. reported so far. Catheters coated with organo-soluble antimicrobial polymers developed by the group, were found to prevent the formation of biofilms in subcutaneous models of infection in mice (GYTI-BIRAC award, 2016). An injectable hydrogel with superior antimicrobial properties has also been designed that could act as an adhesive or sealant.

Dr. Kanishka Biswas's research group discovered several new classes of inorganic metal chalcogenides, which exhibit high thermoelectric performance owing to ultralow thermal conductivity. The research group has also investigated the intergrowth layered structures which are natural heterostructure which resembles van der Waals heterostructure. Two-dimensional few-layer nanosheet intergrowth PbmBi2nTe3n+m, by solution phase synthesis have been synthesized. These few-layered materials exhibit a semiconducting band gap, with exotic electronic transport properties.

Dr. Ranjani Viswanatha worked extensively on doping transition metals into quantum dots and using them as nanosensors to probe the electronic structure of the host quantum dots. The research group has worked on the synthesis of uniformly doped semiconductor nanocrystals with the constructive use of diffusion of dopants out of the nanocrystal with a wide range of dopants like Mn, Fe, Co, and Ni. Consecutively, some extremely important and promising magnetic, optical and magneto-optical responses compared to earlier materials have been studied.

In Dr. Sebastian C. Peter's Laboratory, the low cost nanomaterials in the form of alloys, intermetallics, bimetallics,

core-shell etc. was developed as the replacement for Pt and other expensive current state-of-the-art materials for the production of green energy in fuel cell and CO2 reduction. The group also designed novel inorganic-organic hybrids based on polyoxometalates for their potential applications in energy and catalysis. The group also focused on the application of these materials as supercapacitors, topological insulator, catalysts of various important industrial chemical reactions, battery, thermoelectric and so on.

Dr. Subi George's research group targeted the electronic, optical and self-assembling properties of the  $\pi$ -conjugated backbone for the design of materials. During the last year, the research group has made significant contributions in the field of supramolecular optoelectronics and on the fundamental understanding of supramolecular polymerization. This group also introduced a novel concept of chirality driven self-sorting for controlling the organization of donor and acceptor molecules.

Dr. Sarit Agasti's research group has worked towards developing new techniques along with generating compatible molecular probes so that the group can overcome the diffraction limit (~200-300 nm) of light microscopy and localize molecules inside cells in nanometer precession. In addition, an important feature has been integrated with this imaging technique, the ability to simultaneously image and quantitate 100s of target molecules from a single cell.

Research work of Prof. H. Ila's group revolve mainly around design and development of new general, highly efficient synthetic methods for biologically important five and six membered heterocyclic compounds using novel organosulphur building blocks/synthons derived from a broad range of active methylene compounds. The various methodologies involve design and development of new domino and multi component reactions, transition metal (especially palladium and copper) catalyzed C-C and C-N bond formation reactions, regio-and chemoselective C-C and C-heteroatom bond formations with various carbon and heteronucleophiles on these synthons, heteroaromatic annulations with bifunctional heteronucleophiles and cycloadditions with activated isocyano methylene compounds on these substrates.

Dr. Sridhar Rajaram developed a clear understanding of the charge transfer dynamics in twisted perylene solar cells. The nature of phase segregation in blends of polymer and twisted perylene was studied using a ferroelectric matrix. Using these input the research group has further pushed the efficiencies of perylene containing cells. In the area of catalysis, the research group has shown that sodium cations can be used to control the conformation of organo–catalysts.

### Theoretical Science Unit (TSU)

Members of the Materials Theory group of Prof. Umesh V Waghmare demonstrated (a) controlled confinment of electrons to 2-D in oxide based polar superlattices; (b) how electronic topology influences thermopower of thermoelectrics; (c) atomistic processes inside electrodes during charging and discharging of a battery. They also developed phonon eigenspectrum-based formulation of the atomistic Green'd function method for thermal transport across interfaces; and developed derivation of a model Hamiltonian for Neel transition and associated magnetoelastic effect in multiferroic YMnO3.

Dr. N. S. Vidhyadhiraja's research group focused on three issues: quantum criticality, combined effect of disorder and interactions and phonon localisation due to disorder. A variety of model Hamiltonians like the Anderson-Hubbard model, a Kondo insulator-metal bilayer model, and a gapped Anderson impurity model were investigated.

Dr. Kavita Jain's research group studied an autocorrelation function in a class of non-equilibrium processes. Research work was initiated to understand the properties of eigenvalues in a class of random matrices. The group obtained an exact solution of a population genetics model with beneficial mutations.

The research group of Prof. Shobhana Narasimhan continued to use ab initio density functional theory to study



nanosystems computationally. Some of the significant research findings of this group are: doping graphene with boron nitride significantly increases the binding of methanol; a new way to make a topological insulator was found; discovered that growing Fe films on an Ir substrate results in a magnetic and structural transition as the thickness of the film is increased.

Prof. Swapan Pati's research group: The anisotropic nature of the electron hole mobilities found experimentally for 3-layer phosphorene has been analyzed and microscopic reasons have been found using Boltzman transport equation. It was demonstrated that Borocarbonitride can act as an Anode for Superior Performance in Sodiumion rechargeable Battery and Capacitor.

Dr. Subir Das and his research group worked on problems related to equilibrium and nonequilibrium statistical mechanics. In this broad area, they worked on topics like (1) application of molecular dynamics methods to quantify critical singularities in transport properties like mutual diffusivity, shear viscosity and bulk viscosity; (2) hydrodynamic mechanism in fluid phase separations with disconnected morphology. Behavior of two-time order-parameter correlation function during phase separation in solid binary mixtures was studied via Monte Carlo simulations and finite-size scaling analysis.

Dr. Meher Prakash's research group was involved in interdisciplinary research collaborating with Chemists, Biochemists, and Biologists. Some of the research activities were for understanding the function and dynamics of proteins, and rational design of drugs specifically disrupting bacterial membranes.

Prof. Srikanth Sastry's research group researched on length scales relevant to slow relaxation, the relationship between structure and entropy in glass formers, analysis of thermodynamic and kinetic fragilities and the Stokes-Einstein relation in model glass formers, models of memory in glasses subjected to oscillatory deformation, approach to plasticity and yield in amorphous solids, analysis of shear jamming.

### **International Centre for Materials Science (ICMS)**

Prof. C.N.R. Rao has initiated two major programmes on energy research: one related to artificial photosynthesis involving photocatalytic oxidation of water by nanoparticles of Mn and Co oxides and the other on photocatalytic H2 generation by hybrid nanostructures by using the Z-scheme, Synthesis, characterization and properties of anions substituted metal oxides where in oxygen is replaced by nitrogen and fluorine were investigated.

Prof. S.M. Shivaprasad continued to pursue the interesting observations made in the growth of Gallium and Indium Nitrides nanostructures. The research findings have shown the mechanism of bond formation in the gallium nanowall network.

Dr. Sridhar Rajaram developed a clear understanding of the charge transfer dynamics in twisted perylene solar cells. The nature of phase segregation in blends of polymer and twisted perylene was studied using a ferroelectric matrix.

Spintronics is a new upcoming area of research taken up by Dr. Ranjani Viswanatha which has various applications. The most preferred materials for these applications are semiconductors with a small percentage of magnetic dopants and are known as dilute magnetic semiconductors. However, these materials are extremely non-trivial to synthesize even in the bulk regime.

Dr. Rajesh Ganapathy's Soft Matter group primarily focused on elucidating the various aspects of the glass transition phenomena. In a work, that appeared in Phys. Rev. Lett, it was reported that the breakdown of the Stokes-Einstein relation in colloidal glasses coincides with the change in shape of cooperatively rearranging regions.

### **Academic Activities**

During the August admissions of 2015-16, 63 students joined, and during the mid-year admissions of January

2015-16, 8 students joined JNCASR under different degree programmes. Fifty-three students have received their degrees this year under various academic degree programmes which include the award of 29 Ph.D. and 3 M.S. (Engg.) degrees. Under M.S. of Integrated Ph.D., out of a total 17 degrees awarded - 8 were in Biological Sciences, 5 in Chemical Sciences and 4 in Materials Science. In addition, 1 student was awarded Postgraduate Diploma in Science Education (PGDSE) and 3 students were awarded the Postgraduate Diploma in Materials Science (PGDMS).

### **Fellowship & Extension Programmes**

Thirteen scientists from research institutions across the country were selected for the Centre's Visiting Fellowships 2015-16. The selected scientists were hosted by the faculty of CPMU, EOBU, MBGU, NCU, NSU, and TSU. Sixty-nine students availed the scholarship for Summer Research Fellowship Programme 2015 and received research training in various areas of physics, chemistry, biology or engineering at research institutes in Bangalore, and elsewhere in the country. Thirteen students were awarded the Rajiv Gandhi Fellowship for the year 2015. For Project Oriented Biology Education (POBE), out of 171 applications received, 10 students have been selected and under Project Oriented Chemical Education (POCE), out of 263 applications received, 11 students were selected. Nine students of POCE 2013-15 had completed the programme successfully. Six scientists were shortlisted under the JNCASR-CICS Fellowship Programme 2015-16 from Nigeria, Uzbekistan, Ethiopia, Sri Lanka, Zambia and Cameroon.

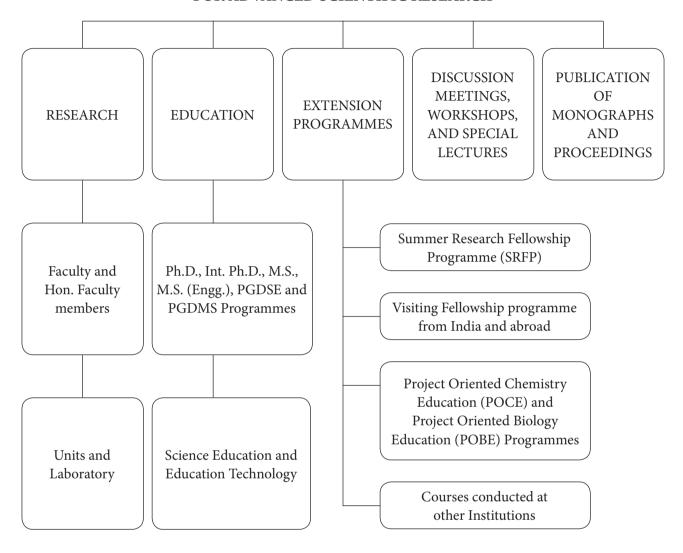
### Reservation, Official Language and Implementation of the judgments/orders of the CAT

The Centre follows the national policy on reservation and official language as per rules and orders issued by the Government of India with necessary guidelines from the Council of Management from time to time. During the current year, there were no cases pertaining to the Centre that appeared before the CAT.



### **ACTIVITIES CHART**

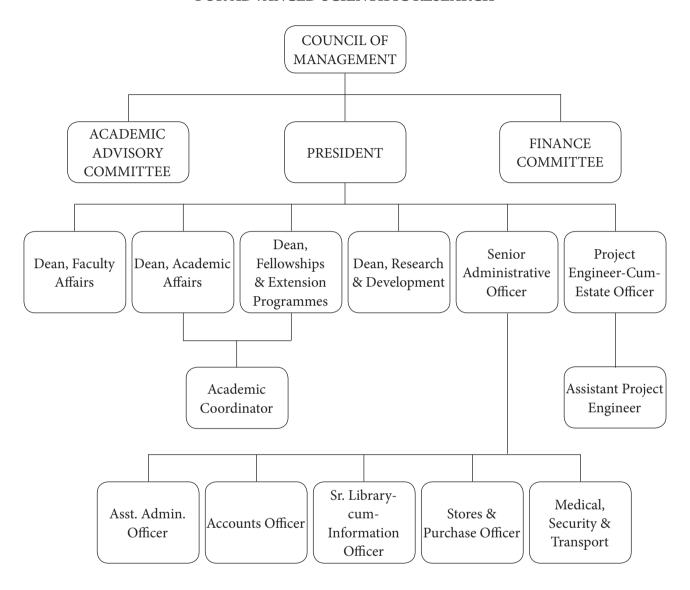
# JAWAHARLAL NEHRU CENTRE FOR ADVANCED SCIENTIFIC RESEARCH



ANNUAL REPORT 2015-16

### **ORGANISTION CHART**

# JAWAHARLAL NEHRU CENTRE FOR ADVANCED SCIENTIFIC RESEARCH





### **COUNCIL OF MANAGEMENT**

Administration and management of the affairs and finances of the Centre are conducted by the Council of Management. The Council of Management of the Centre meets twice a year.

17

The following are the members of the Council:

Dr. P. Rama Rao Chairman

Hyderabad

Prof. V. Nagaraja Member

President, JNCASR

Prof. C.N.R. Rao Member

Hon. President, JNCASR (JNC nominee)

Prof. Ashutosh Sharma Member

Secretary, DST

Shri J.B. Mohapatra Member

JS & FA, DST

Dr. Baldev Raj Member

Director, NIAS (DST nominee)

Prof. S.K. Joshi Member

NPL, New Delhi (UGC nominee)

Prof. Anurag Kumar Member

Director, IISc

Prof. Chandan Dasgupta Member

IISc (IISc nominee)

Mr. A.N. Jayachandra Secretary

Sr. Administrative Officer, JNCASR

ANNUAL REPORT 2015-16

## FINANCE COMMITTEE

The Finance Committee of the Centre scrutinizes all financial proposals, and makes recommendations to the Council of Management.

The constitution of the Finance Committee is as follows:

Prof. V. Nagaraja Chairman (Ex-officio)

President

Prof. C.N.R. Rao Member

National Research Professor

Shri J.B. Mohapatra Member

Joint Secretary and Financial Advisor, DST

Mr. Sampad Patra Member (Ex-officio)

Accounts Officer

Prof. Chandan Dasgupta Member

Dean, Undergraduate Studies, IISc

Mr. A.N. Jayachandra Member (Ex-officio)

Sr. Administrative Officer



### ACADEMIC ADVISORY COMMITTEE

The functions of the AAC include planning, execution and coordination of research and other academic activities of the Centre. It also regulates the courses of study, procedure for admission of students, examination, etc. It meets at least twice a year. The Committee makes its recommendations to the Council of Management on all academic matters.

The members of the Academic Advisory Committee are:

Prof. V. Nagaraja Chairman (Ex-officio)

President, JNCASR

Prof. Hemalatha Balaram Member (Ex-officio)

Dean, Faculty Affairs, JNCASR

**Prof. Shobhana Narasimhan** Member (Ex-officio)

Dean, Academic Affairs, JNCASR

Prof. Maneesha S Inamdar Member (Ex-officio)

Dean, Fellowships and

Extension Programmes, JNCASR

**Prof. K.S. Narayan** Member (Ex-officio)

Dean, R&D, JNCASR

**Prof. U. Ramamurty** Member

Mat. Engg., IISc

Prof. George K Thomas Member

IISER, Thiruvhapuram

**Prof. D.D. Sarma** Member

SSCU, IISc

Prof. Devang V. Khakhar Member (UGC Nominee)

Director, IIT, Mumbai

Mr. A.N. Jayachandra Secretary (Ex-officio)

Sr. Administrative Officer, JNCASR

### **FACULTIES**

All the faculty members are involved in various academic activities of the Centre and assist the Academic Advisory Committee in discharging its functions. The last Annual Faculty Meeting was held in November 2015 which included lectures by the faculty on the advances made in various research areas.

### **ADMINISTRATION**

President

V. Nagaraja Ph.D., F.A.Sc., F.N.A.Sc.

Dean, Faculty Affairs

Hemalatha Balaram Ph.D.

Dean, Academic Affairs

Shobhana Narasimhan Ph.D.

Dean, Fellowships and Extension Programmes

Maneesha Inamdar Ph.D.

Dean, Research and Development

K. S. Narayan Ph.D.

Warden & Student Counsellor

Tapas Kumar Maji Ph.D.

Associate Warden

Ranjani Vishwanatha Ph.D.

Sr. Administrative Officer

A. N. Jayachandra B.Com., ICWA (Inter)

**Assistant Administrative Officer** 

C. S. Chitra B.Com.

**Academic Coordinator** 

Princy Jaison Pereira Ph.D.

**Accounts Officer** 

Sampad Patra B.Com, PGDCA, MBA

Jr. Accounts Officer

Venkatesulu B. B.Sc.

**Stores & Purchase Officer** 

P. Cheeranjeevi

Sr. Library-cum-Information Officer

Nabonita Guha MLIS

Sr. Secretary to President

A. Srinivasan B.A.



**Project Engineer** 

S. Chikkappa BE

**Project Engineer Gr.II (Civil)** 

Nadiger Nagaraj DCE

Junior Project Engineer (Civil)

Veeresha N. R. DCE

**Assistant Project Engineer (Elec.)** 

Sujeeth Kumar S. DEE

**Consulting Medical Officer** 

G. R. Nagbhushan MBBS

**Consulting Lady Medical Officers** 

Kavitha Sridhar MBBS Archana, M. L. V. MBBS H. V. Chandralekha MBBS

Physiotherapist

Y Yogesh BPT

**Honorary Medical Officers** 

L. Sharada MBBS
C. Satish Rao MBBS
R. Nirmala MBBS

**Honorary Security Officer** 

M.R. Chandrasekhar B.Sc., LLB

ANNUAL REPORT 2015-16

21

# UNITS, CENTRES, COMPUTER LABORATORY, LIBRARY AND ENDOWED RESEARCH PROFESSORS

# CHEMISTRY AND PHYSICS OF MATERIALS UNIT (CPMU)

### **Research Progress and Achievements**

The Molecular Modeling Group has made vital contributions in several areas, including gas storage, enzymatic catalysis, supramolecular assemblies and room temperature ionic liquids (RTIL). The vibrational and diffusional dynamics in the plastic crystalline phase of several RTILs have been studied using MD simulations. The effect of an external electric field on the liquid crystalline phase of supramolecular system showed a remarkable change in its handedness. Although such experiments were carried out as part of studies on organic (lead-free) ferroelectrics, researchers had not anticipated the change in helical handedness. Hence, this is a very novel result. The group has also intensively studied intermolecular interactions and dynamics of a tetramer of HG(X) PRTase, an enzyme involved in the biochemical pathway of the malarial parasite. Using biased MD simulations with multiple collective variables, the product release pathway in this enzyme has been delineated. Density functional theory, MD simulations and Grand Canonical Monte Carlo simulations were employed to study gassolid interactions and gas adsorption isotherms in a variety of porous solids. A correlation between accessible surface area and mass density of amorphous porous polymer networks was established.

Bulk heterojunction (BHJ) polymer solar cells and organic electronics components such as field effect transistors (FETs) have reached a stage where the performance and cost effectiveness is considered quite feasible. Prof. K. S. Narayan's laboratory demonstrated the utility of electric field application during the fabrication process which enables higher performance characteristics. In case of BHJs, the application of electric field during the film drying and annealing process is observed to be beneficial in forming an active blend layer with noticeable increase in the solar cell parameters. While in the case of polymer FETs, the presence of lateral-surface electric field induced effects get further accentuated when the underlying substrates offer appropriate topology and the active layer represent molecular assembly which can respond to the cue offered by such external factors. This method of tailoring the microstructures translates to enhance device performance. They presented a host of examples to demonstrate this strategy.

In Prof. S.M. Shivaprasad's research group, studies were pursued on the epitaxial growth of thin films and nanostructures which has resulted in interesting observations made in the growth of Gallium and Indium Nitrides nanostructures. The research group discovered the mechanism of bond formation in the gallium nanowall network. By uniformly adsorbing Ag nanoparticles on these self-organized nanowalls with a large surface area, this morphology was used as a substrate for Surface Enhanced Raman Spectroscopy for biomolecular detection with very high sensitivity and low detection limits. The unprecedentedly high mobility of electrons in the nanowall configuration was observed to be originating from a 2D electron gas formation at the wedge shaped tips of the nanowalls as determined by magnetoresistance and FET measurements. Some calculations were performed to see the morphological origin of the 2DEG that show this unprecedented mobility. Ultra-high resolution TEM studies have shown the defect free nature of the tops of the nanowalls and the inter-wall mis-orientation that has led to the mosaicity of the network. The research group has also been successful in spontaneously forming InGaN nanorods on Si(111) surface with varying band-gaps and chemical phase separations and have related them to the band-edge emission of these thin films.

Dr. M. Eswaramoorthy's research group has worked on sustainable and efficient metal-free, heteroatom doped, carbon based bi-functional electro-catalysts potential for hydrogen production using electrochemical water



splitting and oxygen reduction in fuel cells and metal-air batteries is developed with the focus to replace traditional Pt based catalysts. Rationally designed, nitrogen doped carbons with wider mesopores exhibiting very good mass transfer properties were obtained by pyrolysis and demineralisation of polydopamine coated clay nanotubes. The nitrogen doped carbon prepared showed excellent electrocatalytic activity for hydrogen evolution and oxygen reduction reactions.

Prof. A. Sundaresan's research group has discovered linear magnetoelectric effect in several A-site antiferromagnetic oxides,  $Co_3O_4$  and  $MnB_2O_4$  (B = Al, Ga), which belong to the family of  $AB_2O_4$  oxides with spinel structure (Fd<sub>3</sub>m). In these normal spinels, the magnetic ions ( $Co_{2+}$  and  $Mn_{2+}$ ) located at the A-site, undergo collinear antiferromagnetic ordering at low temperatures where it exhibits magnetoelectric properties. The group has also investigated A-site ordered but B-site chromites spinels for magnetoelectric properties. The compounds LiMCr<sub>4</sub>O<sub>8</sub> (M = Ga and In) exhibit interesting magnetostructural, magnetodielectric effects but do not show magnetoelectric effect. New series of multiferroic materials have been discovered based on Aeschynite type structure RFeWO<sub>6</sub> (R = Dy, Tb and Eu).

Dr. Sridhar Rajaram's research group has developed a clear understanding of the charge transfer dynamics in twisted perylene solar cells. The nature of phase segregation in blends of polymer and twisted perylene was studied using a ferroelectric matrix. Using these inputs, the research group has further pushed the efficiencies of perylene containing cells. In the area of catalysis, the Group has shown that sodium cations can be used to control the conformation of organo –catalysts. The structure of the sodium bound urea catalyst was studied using Raman spectroscopy. Additionally, the mechanism of the cyanide free synthesis of  $\alpha$ -amino esters was also studied. Currently, the research group is working on developing novel catalysts based on our mechanistic studies.

The Molecular Materials Group has explored various porous materials over the year and has studied a wide range of properties starting from gas adsorption, catalysis and sensing to super-hydrophobicity. The Group has also started exploring the conductive properties of MOFs and CMPs. Many of these materials are electron rich in nature and owing to facile electron transfer, show good conductivity. The Group aims at fabricating devices with unique properties based on this. Also, during last year, work was undertaken extensively on electrochemistry and efforts were made to develop green metal-free materials for ORR, OER and HER. The group has published 22 papers in multiple peer-reviewed journals. Nivedita Sikdar presented her work in Euro-MOF 2015 held in Germany, while Papri Sutar presented her work in the esteemed Gordon Research Conference held in Italy. Both M. V. Suresh and Arpan Hazra received their Ph.D. degrees from the group in this academic year. M.V. Suresh has received the prestigious Humboldt fellowship for post-doctoral research.

The Light Scattering Laboratory has continued with the work of using SERS to study drug protein interactions in p300 for its histone acetyl transferase activity, understanding the importance of  $\mathrm{Mg}_{2+}$  ion on transcription co-activator kpn1, developing a credible non-PCR based nucleic acid detection. The group has been working on understanding the selective gas adsorption studies on metal organic framework (MOF) using Raman and Brillouin Spectroscopy have come out with leads to help in making better MOFs. The group has been working on electronic topological insulators induced by pressure and have developed an indirect method of identifying these transitions using Raman spectroscopy, x-ray diffraction and resistivity studies. The group has come up with for the first time a second sound in any system at room temperature, namely, in carbon nanotube.

### New programmes launched during the year:

High pressure and high temperature synthesis facility has been established and it will be used for making new materials with interesting physical properties. The High Power Computational facility has been operational with 0.2 petaflops capacity.

The following are the members of the Unit:

### Chair

Chandrabhas Narayana Ph.D., F.N.A.Sc.

### **Professors**

C. N. R. Rao Ph.D., D Sc, F A Sc, F N A, F R S, F T W A S, Hon. F R S C

S Balasubramanian Ph.D., F.A.Sc.

K. S. Narayan Ph.D., F.N.A.Sc., F.A.Sc., F.N.A.

G. U. Kulkarni Ph.D. S.M. Shivaprasad Ph.D.

Chandrabhas Narayana Ph.D., F.N.A.Sc.

A. Sundaresan Ph.D. M Eswaramoorthy Ph.D.

Associate Professor

Tapas Kumar Maji Ph.D.

Faculty Fellow (Jointly with NCU)

Sarit S Agasti Ph.D.

### **Technical Officers**

V Sreenath (BE), S Srinivas (BE), Usha G. Tumkurkar (M.Phil)

### **Research Students**

Umesha Gopalakrishnan K., Mogera, Amritroop Achari, Venkata B. Satyanarayana, S. Kiruthika, B. Karteek Kumar, A.Z. Ashar, Tarak Karmakar, Nivedita Sikdar, Devendra Singh Negi, Arpan De, Somnath Ghara, Sunita Dey, Sreedhara M.B., Sanjay Kumar Nayak, Swathi, Papri Sutar, Dheeraj Kumar Singh, Dibyashree Chakraborti, Syamantak Roy, V. Rajaji, Bharath B., Chaitali Sow, Sudip Das, Abhijit Chatterjee, Badri Vishal, Korlepara Divya Bharathi, Apoorva Singh, Priyanka Jain, Meenkshi Pahwa, C.S. Deepak, Ganesh N., Shivaram B. Kubakaddi, Rajendra Kumar, Divya C., Monodeep Mondal, Yanda Premakumar, Ravi Shankar P. N., Usha Manjunath Bhat, Sharona Thomas Horta, M. S. Deena Dayalan, Nisha Mariam Mammen, Dileep Krishnan, M. Pandeeswar, Rana Saha, Sudeshna Sen, Varun Thakur, Dibyajyoti Ghosh, Anindita Chakraborty, Prashant Kumar, Ankush Kumar, Ram Kumar, Sisir Maity, Chandan Kumar, Chandan De, Anirban Mondal, Koushik Pal, Abhijit Sen, Rajib Sahu, Sonu K.P., Raaghesh A.V., Suchitra, Uttam Gupta, Sohini Bhattacharyya, Shantanu Aggarwal, Priyank Singh, Abhiroop Lahiri, Nikita Gupta, Srimayee Mukherji, Anirudha Mirmira, Pavitra Nityanand Shanbhag, Anaranya Ghorai, Narendra Kumar. Lakshay Dheer, Rajendra Singh, Niloyendu Roy, Janaky S., Sukanya Das

### Research Scientist C

Dr. K.S. Subrahmanyam

### Research Scientist B

Vijay Amirtharaj A., Ananda Raman, Sanjit Kumar Parida

### **Research Associates**

Dr. Suman Banerjee, Dr. R. Vengadesh Kumara Mangalam, Dr. Venkata Suresh M., Dr. Sorb Y.A., Dr. Arpan Hazra, Dr. Piyush Kumar Chaturbedy, Dr. Satyanarayana Bonakala

### **DST Post-Doctoral Fellows**

Dr. Deepa Narang, Dr. Murali Gedda



### **Research Associates (Provisional)**

Manasa Nune, Dhanya R.

### **Senior Research Fellow**

Umesha Mogera

### **Junior Research Fellow**

Shivanna M.

### **SERB National Post-Doctoral Fellow**

Dr. Shafeekh Kulathinte Meethal (Jointly with NCU)

### **Programme Assistant**

K. Venkatesh

### **Technical Assistants**

N. R. Selvi, Shivakumar, K.M.

### **R&D** Assistants

Dr. Saibal Jana, Rajashekhar Pujar, Reshma Kakunje Raveendranatha, Rahul Kumar Sharma, Nisha Palanisamy Rajendran

### Sr. Helper

M. Narayana Swamy

### Helper

T. Basavaraj

### Glass blower

Nanda Kishore

### **Secretarial Assistant Trainee**

Pavana R.

# **EDUCATION TECHNOLOGY UNIT (ETU)**

### **Activities and Achievements**

The Unit was involved in the concept, development, and production of books and multimedia CD-ROMs dealing with various disciplines of science for school students and teachers. The Unit has developed and produced CD-ROMs and books in English and vernacular Indian languages.

The lectures/workshops for students and teachers were highly popular. These lectures and workshops were conducted on subjects like Physics, Chemistry, and Biology.

A meeting of the Resource Persons was organised on May 26, 2015, to decide the Teachers/students program schedule for the year 2015-2016. The meeting was chaired by Prof. C.N.R. Rao.

A multimedia presentation titled 'A brief history of chemistry (Great Pioneers)' was developed and produced. The book was authored and narrated by Prof. C.N.R. Rao. The text, graphics and recording and editing of the voice-over were completed at the Unit. The presentation was made ready for replication. The inlay cover was designed at the Unit with relevant graphics and information. 1000 CD-ROMs were replicated for distribution to participants of the TWAS Meeting held at the Centre and to participants of the Workshop for Teachers, Lecturers, and Research Scholars. Also, the above multimedia presentation was presented at the Orientation Programme for new students and for NCU and CPMU students and faculty on August 3 and August 4 respectively.

The task of bringing out the print-ready copy of the Book 'Lives and Times of Great Pioneers in Chemistry (Lavoisier to Sanger)' authored by Prof. CNR Rao and Dr. Indumati Rao was initiated. The text, graphics, references formatting and editing was completed at the Unit as per the authors specifications. The cover was designed and sent along with the completed manuscript to World Scientific for publishing. The Book has 21 chapters with each one describing the story of a chemist who made a mark on the subject and traces the development of chemistry through these stories. ETU collaborated with World Scientific Pvt. Ltd., Singapore for editing, proof-reading and completing the manuscript. The book was published and released in December 2015.

The task of producing the print-ready copy of the book titled 'New forms of Carbon (Nanocarbons)' by Prof. C.N. R. Rao was started. The layout was designed and the graphics were completed and the print-ready material was sent to the National Book Trust (NBT), New Delhi for printing and publishing. The book was released in January 2016. The book was distributed to participants of Bangalore-Nano 2016.

ETU and the CNR Rao Hall of Science created and printed several posters for Prof. C.N.R. Rao Archives. The Archives is being constantly updated and maintained. The CNR Rao Hall of Science webpage was maintained and updated with the events, activities and video recordings of the lecture programs conducted for students and teachers.

### **Organisation of Programmes**

The Summer 2015 - Science Outreach Programme sponsored by the C.N.R. Rao Hall of Science, JNCASR was conducted in association with Himalayan Gram Vikas Samiti, Gangolihat by Prof. K.S. Valdiya during April 29-30, 2015. The Science Outreach Program was conducted at Dashaithal, Gangolihat, Pithoragarh, Uttarakhand where 122 students and teachers from various schools participated in the program. Prof. C.N.R. Rao gave the lecture titled 'A Celebration of Chemistry'. Also, faculty members from the Centre delivered lectures during the two-day programme. A Science Outreach Programme was conducted in the Garhwal region during November 3-9, 2015 where lectures were delivered by the faculty members of the Centre.



On May 28 & June 3, 2015, a one-hour multimedia presentation from the CD-ROM 'Nanoworld' and excerpts from the CD-ROM 'Understanding Chemistry' was presented to the students of Project Oriented Chemistry Education (POCE).

During 2015-2016, 11 lecture programmes were held for students and teachers. In addition to the planned programs, a three-day special lecture program for Chandan School students (Gadag, Karnataka) was conducted at the Madan Mohan Malviya Amphitheatre.

The Teachers-students workshop was conducted under the auspices of the Science Outreach Programme on June 30, 2015. In 2015, JNCASR in collaboration with the C.N.R. Rao Education Foundation presented the National Award of Chemical Education (Donated by AVRA Laboratories, Hyderabad) to Prof. Uday Maitra. The C.N.R. Rao Education Foundation sponsored 2014 prizes for Outstanding Science Teachers were awarded to Smt. Meenu Wadhwa and Shri. Prakash Ramachandra Garagatti. In the Lecture Programme following the award ceremony, one lecture in Chemistry and one in Biology were presented. The titles of the lectures were: "Fun with chemistry", delivered by Prof. Uday Maitra (IISc., Bangalore); and "How shape & size are controlled in biology", by Prof. Utpal Nath (IISc., Bangalore). Around 220 students and teachers attended the programme.

The list of other programmes/workshops organised were as follows:

· 30 June 2015 – Lecture Program (Science Teacher Award Function)

· 13-16 July 2015 – Science Orientation Workshop for Jawahar Navodaya Vidyalaya Students

• 6 August 2015 – Program in Physics for students

24 August 2015 – Program in Biology for students

· 21 September 2015 - Program in Chemistry for students

• 5 November 2015 - Program in Chemistry (Jointly organized with NCU)

19 November 2015 – Program in Physics for students

· 8 December 2015 - Program in Chemistry

 29 January 2016 – Workshop for Teachers, Lecturers, and Research Scholars on `100 years of Chemical bond' (Jointly organized with NCU)

25 February 2016 – National Science Day Program

· 22-24 March 2016 – Special Lecture Program

In each of the above programmes, over 200 students and teachers participated and were consisted of lectures and demonstrations followed by an interactive Question and Answer session. The programmes were organized and conducted by CNR Rao Hall of Science and ETU under the auspices of the Science Outreach Programme.

A Science Orientation Workshop for Jawahar Navodaya Vidyalaya (JNV) students was organised for Class XI students from various JNV's across Karnataka. The programme had lectures in physics, chemistry, and biology delivered by faculty from the Centre followed by a laboratory tour. There were three lectures organized each day followed by a Q&A session at the end of each lecture.

A workshop on '100 years of the chemical bond' was specially organized on January 29, 2016, to commemorate the centenary of the discovery of the chemical bond. There were four lectures on different aspects of the chemical bond followed by a multimedia presentation of the CD-ROM 'A brief history of chemistry'. The participants also visited the Chemistry of Materials Exposition and Prof. C.N.R. Rao Archives.

The National Science Day programme had a short talk on the wonders of science followed by a demonstration of experiments in physics and chemistry by faculty and students of the Centre. The participants visited several

laboratories and the Chemistry of Materials Exposition and Prof. C.N.R. Rao Archives. The programme participated by 150 students and teachers was held on February 25, 2016.

A programme was organised with New Chemistry Unit on November 5 for students of Class X. There were two lectures followed by a chemistry quiz. There was a demonstration of Chemistry Experiments by NCU students and faculty. In the concluding session, Mrs. Indumati Rao presented prizes to the winning team members of the Quiz competition. Around 175 students and teachers participated in the program.

A Programme in chemistry was organized on December 8, 2015, where Prof. C.N.R. Rao, Prof. Andy Cooper, Prof. Ashok Ganguli and Prof. S. Balasubramanian delivered lectures on the theme of the chemical bond. 200 students and teachers participated in the programme. The participating teachers were given the CD-ROM "*A brief history of Chemistry*" developed and produced by ETU.

The CNR Rao Hall of Science and ETU worked with Parikrama, (an NGO that educates street and slum children and runs 4 schools and a college for these children) in conducting a 'Festival of Science' on January 21-23, 2016 for 200 children from about 40 schools. The theme of the festival was 'Energy'. Prof. C.N.R. Rao inaugurated the festival and addressed the students. Two of our faculty members delivered lectures to the students: 'Solid State Lighting' by Prof. S. M. Shivaprasad and Prof. Umesh V. Waghmare on 'Materials for smart functions and energy conversions'. The teachers participating in this programme also visited the Chemistry of Materials Exposition and Prof. C.N.R. Rao Archives. The copies of *Learning Science Part 2* (English and Kannada) were presented to the participating students as this book covered concepts in Physics and Energy. Mrs. Indumati Rao addressed the students and teachers on January 23 and gave copies of *Learning Science* (Set of 4 Parts) to the teachers.

A Special Lecture Programme was organized for 'School Chandan' students (from Gadag, Karnataka) of Classes IX and X during March 22-24, 2016. The three-day program had two lectures each in Physics, Chemistry and Biology followed by an interactive session. The participating students also conducted experiments on chemistry at the SOP-POCE Lab. A visit to the planetarium was scheduled for the participants.

Following are the members of the Unit:

Chair

Prof. V. Krishnan Ph.D., F.A.Sc., F.N.A., F.T.W.A.S.

Coordinator (Hon.)

Indumati Rao Ph.D. (Hon. Causa), M.A., M.S., C.E.

Sr. Technical Officer

Jatinder Kaur M.Sc.

Assistant (Multimedia)

Sanjay S.R. Rao B.Sc., Cert. Multimedia



# **ENGINEERING MECHANICS UNIT (EMU)**

During the year 2015-16, activities in the Engineering Mechanics Unit include study of convection and instabilities in vibrated granular bed, fluid exchange between chambers having different density fluids through vertical and horizontal openings, shock-waves in dilute granular gases, development of an improved algorithm based on delayed difference scheme for large scale scientific simulations, implementation of lattice scheme for three dimensional multiphase simulations with high density ratios.

A close comparison between flow fields was obtained in experiments and LBM-based 3-D simulations of flapping flight. Experimental studies also showed the importance of accounting for three-dimensional nature of the flow and variation in lift produced for rigid and flexible wings during flapping. Experimental study on drag-reducing polymer (DRP) indicated the occurrence of a delayed transition, the shift of instability to longer wavelengths in the DRP solution compared to that for plain-water.

Particle-level simulations, with a rigorous accounting for hydrodynamic interactions, were used to examine the nature of correlations and fluctuations in microscopic swimmer suspensions.

Considerable progress has been made during the year on DNS studies of the flow past a low pressure turbine blade. A very high resolution (190 million grids) direct Navier Stokes computer simulation has provided for the first time pressure distributions on the blade that are very close to measured values. Many other interesting aspects of the flow, revealed by the simulation, are currently being analyzed in detail. The novel low drag wing planforms for turbo-prop aircraft, obtained by using optimization techniques, has now received patents from US, South Korea, and Japan.

Following are the members of the Unit:

### Chair

K.R. Sreenivas Ph.D.

**Honorary Professor** 

Roddam Narasimha Ph.D., F.A.Sc., F.N.A, F.T.W.A.S, F.R.S.

**Professors** 

K.R. Sreenivas Ph.D. Meheboob Alam Ph.D.

**Associate Professors** 

Ganesh Subramanian Ph.D.
Santosh Ansumali Ph.D.

### **Research Students**

Ujjayan Paul, Mohammed Istafaul Haque Ansari, K. Siddharth, Lakshminarayana Reddy M.H., Vybhav G. R., Shashank H. J., Sunil V Bharadwaj, Manjusha Namburi N L D B, Rajesh Ranjan, Navaneeth K M, Rama krishna Rongali, Saikat Saha, Sankalp Nambiar, Mahan Raj Banerjee, Mohammad Raifuddin, Praveen Kumar K., Prateek Anand, Arun Kumar Varanasi, Jumpal Shashikiran Reddy, Achal Mahajan, Nakul Pande, Ronak Gupta, Samarth Agrawal, Aghor Pratik Prashant, Mayank Toprani, Mohammad Atif, Biswadeep Roy, Piyush Garg

### Research Associates

Tirthankar Sengupta, Samrat Rao, Dr. Rajesh Ranjan

### Research Associate (P)

Maruthi N.H.

### **SERB National Post-Doctoral Fellow**

Dr. Nandu Gopan

### **SERB Young Scientist Fellow**

Dr. Shailendra Kumar Singh

### **Visiting Scientist**

Prof. Garry Brown

### **R&D** Assistants

Shaurya Kaushal, Achal Mahajan, Nakul Pande, Suhas Bannur, Pushpit Kant

### **Secretarial Assistant Trainees**

H.V. Vijaylakshmi, Gayathri T.S.



# **EVOLUTIONARY AND ORGANISMAL BIOLOGY UNIT (EOBU)**

# Activities during 2015-2016

During the year 2015-2016, the faculty of EOBU continued to conduct research in the broad areas of animal behavior, phylogeography, chronobiology, evolutionary genetics, neurogenetics, neurodegenerative disorders, and population dynamics. Questions in the areas of (a) social organization in Asian elephants, (b) estimation of elephant population sizes through mark-recapture sampling, (c) biogeography of mammals in the Western Ghats, (d) communal roosting in common mynas, (e) foundational problems in evolutionary biology, (e) comparative neurobiology - across sympatric species on neuronal underpinnings for differences in rhythmic behaviours, (f) neurogenetics of sleep, (g) progression of neurodegenerative disorders using model organisms, (h) neuronal circuits underlying thermosensory modulation of rhythmic behaviours, (i) circadian rhythms in nature, (j) evolution of adaptations to crowding, especially the interplay of food deprivation and waste buildup, (k) fruit fly metapopulation dynamics and stability, and (l) philosophical clarifications of the usage of the terms fitness and inheritance, (m) life history evolution, (n) evolution of circadian rhythms, (o) adaptive significance of circadian rhythms, (p) neurogenetic basis of circadian egg-laying rhythm in fruit flies, (q) connection between circadian clocks and life history traits, (r) molecular-genetic regulation of morning and evening chronotypes, (s) role of social cues in circadian timing, (t) sleep-enrichment in fruit flies, and (u) circadian consequence of social organization in ants, are currently being addressed.

The Unit also continues to train personnel in the area of whole organismal biology through the Ph.D., Integrated Ph.D. and M.S. programmes, as well as through participation of the faculty in POBE and SRFP programmes of the JNCASR as well as similar outreach programmes run by the three Indian Science Academies and by DST and KVPY.

#### **Research Progress**

A theory to understand why not only density (eggs per unit volume of food) but also the total height of the food column in Drosophila culture vials affects the nature of selection in crowded cultures and potentially leads to the evolution of competitive ability via different sets of traits has been developed. Studies were undertaken on brain-body size allometry in fruitfly populations selected for rapid development. Studies carried out on behavioural and physiological plastic responses to food limitation in fruitfly larvae. The formal relationship between ecological (rate of reproduction) and evolutionary (rate of increase) fitness was investigated theoretically to develop a better conceptualization of evolutionary change. Studies were conducted on immune system function in fruitfly populations subjected to selection for rapid development at low versus high densities. Studies undertaken on the nature of unstable equilibria and post-perturbation dynamics in simple population growth models. Studies were carried out for investment in mating in fruitfly populations that have evolved differing degrees of sexually antagonistic male-female conflict.

Work on the social structure of female Asian elephants was continued in Nagarahole and Bandipur National Parks. Distinct clans within the population were detected. It was also found that clan membership did not change across years, that there were preferred associations within clans, and that there were significant correlations in pairwise association strengths across years, suggesting a fair degree of stability in this social structure.

Resource availability for elephants in Nagarahole National Park using vegetation plots in different forest types was estimated and found that, while elephants are often considered generalist bulk foragers, only a small proportion of all plant species were elephant foods. These food plant species showed patchiness in distribution within the forest type, which could facilitate between-clan dominance. The availability of the grass biomass was

also measured along the backwaters and found that grass biomass explained female habitat use to a moderate extent, and female habitat use explained the frequency of between-clan dominance interactions. The next step would be to examine grass quality as a predictor of habitat use.

Lateralization in trunk and forefoot movement during feeding in elephants was examined and a modified task complexity hypothesis was proposed, with increased lateralization shown during the performance of similar tasks by more complex organs. A strong trunk lateralization was found, with side bias that was independent of maternal preference, social associates, and feeding associates, and which developed much earlier than side preferences in other species studied, calling for a comparison of the ontogeny of side preferences in precocial and altricial species.

As per a simulation-based study of mark-recapture methods, it was found that social structure had only a minor effect on bias in elephant population size estimation. A new simulation study was set up, in which non-cycling and different kinds of seasonally cycling resources were included, along with movement rules and social organization. It was found that there was a main effect of social structure, and interactions of resource characteristics, such as patch size, with social structure that introduced bias in population size estimates.

Observations on common myna foraging showed that there was a high degree of ephemerality in food resources at the level of the grids examined, and resource depletion within a day. Therefore, it was unlikely that communal roosts served as information centres at this spatial scale of food patches. It was already shown that roosts did not serve as recruitment centres. It was found now that local enhancement was also not occurring. The next step would be to examine larger grid sizes to find out whether the level of ephemerality is lower, which could facilitate information transfer.

In collaboration with colleagues at IISER Mohali researchers at EOBU had established NMR-based metabolomics combined with multivariate statistical analysis as a useful method for future studies on the interactions between circadian clocks and metabolic processes. Studies were undertaken to understand the neuronal circuits that modulate rhythmic activity of *Drosophila melanogaster* in response to thermal cycles showed that the neurotransmitter serotonin and one of its receptor subtypes 5HTR1B is likely to be involved by signaling to mushroom body regions in the fly brain. Immunohistochemical analysis revealed that the differences in behavioural rhythms seen between two sympatric and closely related species of Drosophilids is reflected in differences in circadian clock protein PERIOD and neuropeptide PDF oscillations as well.

Studies of the interaction between circadian pacemakers and sleep homeostat show that PDF+ neurons promote daytime wakefulness by silencing sleep-promoting dorsal Fan shaped Body neurons. A small subset of circadian neurons (about 12 out of  $\sim$ 150 circadian neurons) can decrease sleep overall (both day and night) if activated constitutively. A time-of-day effect was found on extent of sleep deprivation, as measured by extent of sleep-rebound which is evidence for a circadian clock modulation of this aspect of sleep.

In a study it was found that *D. melanogaster* populations selected for evening adult emergence exhibit delayed pupation and development times, higher fecundity, and reduced adult lifespan. *D. melanogaster* populations selected for evening adult emergence evolve circadian clocks composed of weak oscillators, greater developmental plasticity and higher period plasticity. *D. melanogaster* populations selected for evening emergence evolve circadian clocks that facilitate stable entrainment across multiple environmental regimes involving light and temperature in both lab and nature. *D. melanogaster* populations selected for morning and evening emergence evolve divergent molecular clocks with the clock gene mRNA in their brain exhibiting advanced and delayed peaks of expression, exhibit higher levels of neuropeptide pigment dispersing factor that is known to mediate multiple rhythmic behaviors. It was also found in a study that locomotor activity rhythms of *D. melanogaster* populations selected for morning and evening adult emergence use the Circadian Integrated Response Characteristic (CIRC) to entrain to light/dark cycles. The net compression and expansion of internal cycles representing the circadian clocks driving locomotor activity rhythms of these morning and



evening emerging *D. melanogaster* populations is driven by a combination of time of day dependent phase and amplitude responses. Studies using the morning and evening emerging *D. melanogaster* populations revealed that period of a rhythm and phase of entrainment may be regulated by distinct parts of the circadian clock network. Selection for narrow gate of emergence results in correlated sex-specific changes in life history of *D. melanogaster*. Selection for narrow gate of emergence results in evolution of greater stability in free-running period across age and different temperatures. Populations selected for narrow gate of emergence evolve greater sensitivity to light, robust eclosion rhythms due to more stringent gating by the circadian clock.

The effects of polygamy were established on the activity/rest rhythm of male fruit flies Drosophila Pair-wise social interaction in males results in clock-independent sleep-enrichment in fruit flies D. melanogaster. Or47b olfactory sensory neurons regulate male-mating success in fruit flies D. melanogaster. Mechanosensory signals act via chordotonal organs to promote sleep in fruit flies D. melanogaster. D. melanogaster flies with clocks period close to that of the entraining regime show higher accuracy of entrainment. Short-period and wild type strains of D. melanogaster show temperature compensation whereas long-period strains show a reduction in period at lower temperatures. Pre-adult development time of D. melanogaster is clock regulated and seems to be dependent on the gating of adult-emergence rhythm. Circadian rhythm in activity/rest, adult emergence and oviposition persist in *D. melanogaster* populations reared in aperiodic environments for over 330 generations. *D.* melanogaster populations evolving in constant darkness display significantly higher light sensitivity compared to populations evolving in constant light populations. D. melanogaster populations evolving in nature under simultaneously changing multiple zeitgebers as opposed to controlled laboratory conditions) revealed a more robust circadian clock. Male presence effects phasing of egg laying rhythm under 12:12 h light/dark cycles, changing the phase of peak of egg laying or making the behavior arrhythmic, depending upon overlap of male evening activity peak with female egg laying peak, in fruit flies D. melanogaster. Male presence is unable to effect phasing of egg laying rhythm of females under short photoperiods 4:20 h light/dark cycles, in fruit flies D. melanogaster. Clock genes don't seem to play a role in persistence of egg laying rhythm in fruit flies D. melanogaster, though they effect phasing of the rhythm under 12:12 h light/dark cycles. Certain clock genes, such as perS which have a shorter free-running circadian period of ~18 h, effect egg laying rhythm in a similar phenotypic way reducing the free-running egg laying period under constant darkness. Egg maturation in clock mutants is disrupted for certain late stages of development while, phasing of immature egg stages is unaffected, under 12:12 h light/dark cycles in fruit flies D. melanogaster. Pan-neuronal expression of perS leads to a trend of decrease in free-running period in egg laying behaviour of female flies, indicating possible neural control of the circadian period of egg laying rhythm in fruit flies D. melanogaster. Olfactory and Gustatory neural circuits do not play a role in the persistence of egg laying rhythm in fruit flies D. melanogaster.

Following are the members of the Unit:

Chair

Vijay Kumar Sharma Ph. D., F. A. Sc., F. N. A. Sc.

**Professors** 

Amitabh Joshi Ph.D., F.A.Sc., F.N.A.Sc., F.N.A.

Vijay Kumar Sharma Ph.D., F.A.Sc., F.N.A.Sc.

**Honorary Professor** 

Raghavendra Gadagkar Ph.D., F.A.Sc., F.N.A., F.T.W.A.S.

**Faculty Fellow** 

T.N.C. Vidya Ph.D.

Associate Faculty from Neuroscience Unit

Sheeba Vasu Ph.D.

# **Research Students**

Pavitra Prakash, Nandini R Shetty, Antara Das, Nikhil K.L., Keerthipriya. P., Vishwanath Varma, Radhika Dilip Shindey, Hansraj Gautam, Anuj Menon, Manishi Srivastava, Singh Viveka Jagdish, Neha Pandey, Revathe T., Satyabrata Nayak, Sheetal Potdar, Avani Mital, Manaswini Sarangi, Abhilash Lakshman, Manan Gupta, Shambhavi Chidambaram, K. Ratna, Goirik Gupta, Srikant Venkitachalam, Kulkarni Rutvij Kaustubh, Pritha Kundu

#### Research Associate

Dr. Joy Bose

# Research Associate (P)

Nikhil K.L.

#### **R&D** Assistants

Sajith V. S., Shruti Mallya, Venkateswaran

### Helper

Rajanna



# **GEODYNAMICS UNIT**

#### Broad areas of research:

- 1. Tectonics and earthquake mechanisms along the Himalaya
- 2. Tsunami hazards and post-seismic processes and plate deformation along the Andaman-Nicobar subduction zone.
- 3. Intra-continental tectonics and earthquakes.
- 4. Holocene climatic evolution in the Himalaya

# Activities and achievements during the year 2015-2016

During the reporting period, the previously initiated studies on the plate deformation and the long-term tsunami recurrence in the Andaman region continued. The ongoing research was also focused on the neotectonics and earthquake generation in the central Himalaya in addition to the Holocene climate evolution. The activities also included initiatives in organizing science outreach programmes in various districts of Uttarakhand.

Earthquake/tsunami recurrence studies (Andaman Islands): Work was continued to develop a robust chronological database on the Indian Ocean tsunami history from deep coring the tidal inlets and wetlands of South Andaman. Around 10-m long cores were collected from several sites near Port Blair that preserve bands of tsunami depositions alternating with regular cycles of tidal sedimentation. The work on these cores to characterize the tsunami bands and chronological constraints is ongoing and the preliminary data from one of the cores suggest possible tsunamis at varying interval during the last 7000 years. The study when completed is expected to give a more definitive regional tsunami chronology with obvious implications for rupture characteristics and frequencies of the tsunami-generating earthquakes.

Crustal deformation studies (Andaman Islands): Research work on crustal deformation in the Andaman region involved the collection of GPS data from permanent sites established in the Andamans - a collaborative project with Centre for Earthquake Research and Information, University of Memphis, US. The work on the pre-earthquake campaign mode (before the great 2004 earthquake) acquisitions at Port Blair showed that the site started to subside between 2003 and 2004. In addition, during this period, the horizontal displacement of Port Blair with respect to India, deduced from 1996-2000 GPS data, changed its orientation from to that obtained during the 26th Dec 2004 co-seismic. Modeling this short-term subsidence indicated that it is equivalent to an earthquake with a moment magnitude of 6.3. Previously, the slow slip was believed to be occurring at intermediate depths roughly 35–55 km, but simple models of the deformation at this Port Blair site suggest slow slip at much shallower depth. This observation of subsidence obtained by GPS methods is in rough agreement with subsidence observed from tide gauge data. Campaign mode GPS data between 1996 and 2000 suggest uplift for Port Blair during the inter-seismic period and so does the reported field observations of inter-seismic micro-atoll emergence.

Earthquake recurrence in the central Himalaya: As part of the studies on the earthquake recurrence along the Himalaya, varying techniques were employed. Stalagmites were used within the caves of the central Himalaya as proxies to characterize earthquake induced damage and developed a chronology of deformations identified on them. Earthquake induced liquefaction features was also used within the flood plains of Bihar and eastern Uttar Pradesh and a time series of major earthquakes was generated that affected the Bihar region. The direct studies were focused on the fault offsets preserved in the shallow sedimentary sections across the frontal thrust in central Himalaya to understand the previous occurrences of earthquakes - their timing and magnitudes. For that purpose, the frontal thrust was excavated near Dhankadi in the far-western Nepal, a stretch within the

central seismic gap. Further work in the laboratory is ongoing.

The past climatic changes in Kashmir Himalaya: The south Asian Monsoon system is one of the most significant and prevailing of the Earth's major climatic system. The Himalaya displays complex climatic variability as the mountains act as a barrier to atmospheric circulation for both the summer monsoon and the winter westerlies. Continuing climate change is predicted to lead to major changes in the strength and timing of the Asian monsoon, inner Asian high pressure systems, and winter westerlies are the main systems affecting the climate of the Himalayan region. The high resolution long-term paleo-climatic data provides the background to model the future changes in monsoon dynamics. To understand the behavior of past monsoon dynamics, the Wular Lake in Kashmir Himalaya was cored up to a maximum depth of 18 meters, and the collected lake cores are now being subjected to multiple laboratory analyses.

# **Science Outreach Programme**

With the financial support of C. N. R. Rao Hall of Science and C. N. R. Rao Education Foundation (JNCASR), the science outreach program was organized at Gangolihat on April 29-30, 2015 under the supervision of Prof. K. S. Valdiya along with Profs. Umesh Waghmare, Udaykumar Ranga and Chandrabhas Narayana. In this program, 99 students and 23 teachers were benefited from 25 inter-colleges from different districts of Uttarakhand including Rudrapryag, Chamoli, Bageswar, Champawat and Pithoragarh. During the month of November (November 02-08, 2016), another Outreach Programme was organized in Gouchar and Guptkashi (Rudraprayag District), Gopeshwar and Joshimath (Chamoli District) in which 1,370 students and 52 teachers from 17 inter-colleges were present.

Following are the members of this unit:

Chair

K S Valdiya Ph.D., FASc, FNA, FNASc, FTWAS

Senior Associate

C P Rajendran Ph D

Research Scientist

Dr. Jaishri Sanwal Bhatt Ph D

Research Associate

Dr. K Anandasabari



# **MOLECULAR BIOLOGY AND GENETICS UNIT (MBGU)**

# **Research Progress**

# Autophagy and autophagy related pathways in health and disease

# Dr. Ravi Manjithaya

Current ongoing research looks at multiple aspects of autophagy biology using yeast, mammalian cells and mouse models. The laboratory has identified small molecules that regulate autophagy in both yeast and mammalian systems. To identify these small molecules, a high throughput screening of several libraries consisting of ~ 200,000 compounds was screened at University of California, Los Angeles (UCLA) using an in house developed real time autophagy assay. Follow-up work on some these compounds has identified compounds that up regulate autophagy and the recent results show that one of the compounds promotes autophagic elimination of Salmonella in an infection model. Another potent autophagy inducer helps clear neuronal protein aggregates via autophagy and has provided promising results in a mouse model of Parkinsonism. Three of the autophagy inhibitors identified in the laboratory have shown to affect the various stages of the autophagosome vesicle itinerary. Finally, detailed characterization of the roles of two novel protein complexes in autophagy is nearing completion.

## Definition and epigenetic definition of centromeres

#### Dr. Kaustuv Sanyal

The focus of the Molecular Mycology Laboratory (MML) is to understand a) evolution of centromere sequence and composition of sequence elements b) genetic and epigenetic determinants of centromere identity, c) kinetochore assembly, and d) genome indexing by variant histones. The members of MML use two pathogenic fungal species complexes – Candida and Cryptococcus – to address these questions.

Research from MML lead to identification of centromeres in related Candida and Cryptococcus species complex and established rapid evolution of centromere sequence and organization of centromere DNA elements in closely related species. This group also showed that the physical chromosomal location, rather than the DNA sequence per se, plays a determining role in centromere identity in Candida. Across-talk between proximal DNA replication origins and DNA recombination-repair proteins helps in maintaining centromeric chromatin during cell division. The kinetochore, which forms on the centromere, is the chromosomal attachment site of spindle microtubules. MML members have shown that kinetochore formation is ordered with step-wise assembly of proteins in Cryptococcus but a coordinated interdependent circuitry proteins ensures integrity of the whole kinetochore in Candida. The research group also developed a computational model to simulate fungal mitosis. Recently, a variant histone H3 was identified that is exclusively evolved in the Candida clade species and plays a role in regulating gene expression that determines transition between biofilm and planktonic growth conditions.

# Transcription regulation and chromatin dynamics

# Prof. Tapas K Kundu

Focus of the Transcription and Disease Laboratory is to understand the different aspects of functional chromatin dynamics which are responsible for the gene regulation and its link to cellular physiology, differentiation and pathobiology. Apart from cell cycle regulation, muscle differentiation and neuroglial differentiation, two different diseases are being investigated in this context, namely cancer (oral cancer and breast cancer) and AIDS. The research group has discovered that highly abundant, multifunctional nuclear protein, PC4 is a

bonafide chromatin component involved in the chromatin compaction and thereby genome organization and transcription regulation. PC4 knockdown stable cell line was generated and it was found that PC4 is indeed involved in genome stability. Interestingly, in a large number of breast cancer samples, PC4 expression was found to be down regulated. Total knockout of PC4 is embryonic lethal. Presently, the group is working on organ-specific conditional knockout mice.

The group has worked on the human histone chaperone NPM1 and found that it is a regulator of RNA polymerase II-driven chromatin transcription in an acetylation-dependent manner. NPM1 was shown to be over-expressed and hyperacetylated in oral cancer. The group has also found that NPM1 is a positive regulator of p300 autoacetylation. Monoclonal antibodies were generated against modified and unmodified NPM1. These antibodies were commercialized by renowned companies. This laboratory has also been actively working on the small molecule modulators of chromatin modifying enzymes for more than a decade now. Apart from several small molecule inhibitors of lysine acetyltransferases and arginine methyltransferase, the research group also discovered the first known small molecule activator of p300/CBP lysine acetyltransferase, which could activate histone acetylation in mice brain and thereby enhance the neurogenesis process and spatial memory. Also, the first of its kind, a natural and specific inhibitor of the lysine acetyltransferase, PCAF was discovered and the role of PCAF was elucidated in the process of muscle differentiation. It was also found that the anti-hypertensive drug, felodipine is a specific inhibitor of Aurora Kinase A. Based on this finding, by employing Surface Enhanced Raman Spectroscopy (SERS) and molecular dynamics technique, a new method of molecular level drug-protein interaction identification method was established in collaboration with other units of the Centre.

# Stem cell potency and cardiovascular development

#### Prof. Maneesha Inamdar

In a non-genetic approach for stem cell manipulation, the research group has integrated small molecule mediated and microparticle engineering approaches to modulate the mesenchymal stem cell (MSC) secretome. Through this, the pro-inflammatory components were inhibited, yet generally the beneficial anti-inflammatory and pro-angiogenic components were maintained. In vitro functional relevance was demonstrated by inhibiting key processes of cardiac fibrosis. It is anticipated that this non-genetic, transient cell engineering approach has broad therapeutic relevance.

The research group has genetically manipulated human embryonic stem cells (hESCs) to generate reporter lines expressing EGFP or TdTomato and overexpression lines for genes of interest. CRISPR/Cas9 mediated knockout hESC lines has also been generated. It was found that modulation of OCIAD1 levels is important for differentiation of early mesodermal precursors.

Additional conserved mechanisms have been identified that operate in Drosophila nephrocytes and kidney podocytes to maintain homeostasis. Perturbation of specific molecules that contribute to cell architecture causes loss of podocyte slit diaphragm morphology, leading to proteinuria in mouse models.

# HIV-1 subtype-C strain: success story of the fittest viral subtype

# Prof. Udaykumar Ranga

Over the past few years, the research group has been actively engaged in understanding how HIV-1 establishes and maintains viral latency. It appears that the same viral protein Tat can activate as well as suppress transcription from viral promoter although how is this trick accomplished at the molecular level is not known. There were some important leads in this direction. The research group found that the stronger the viral promoter, the faster the rate of latency establishment which appears to be paradoxical. However, the process of latency is controlled by Tat. The process of viral latency is more intriguing in the context of subtype C of HIV-1 as these viral



strains are acquiring a greater magnitude of variation in the viral promoter. Subtype-specific genetic variations provide a powerful tool to examine how these variations offer a replication advantage to specific viral subtypes if any. Only in subtype C of HIV-1, two genetically distinct transcription factor binding sites are positioned at the most critical location of the viral promoter. Since a single promoter regulates viral gene expression, the promoter variations can play a critical role in determining the replication fitness of the viral strains. The research group's work for the first time provides a scientific explanation for the presence of a unique NF-κB binding motif in subtype C, a major HIV-1 genetic family responsible for half of the global HIV-1 infections. The results offer compelling evidence that subtype C viral promoter is not only stronger but also is endowed with a qualitative-gain-of-function advantage. The genetically variant NF-κB, and the Sp1III motifs may be responsive to specific cell signal pathways differentially, and these mechanisms must be examined. The group is actively pursuing these leads to unravel the most puzzling aspects of HIV-1 transcriptional latency.

# Molecular genetics of hereditary, prelingual, sensorineural hearing impairment

## Prof. Anuranjan Anand

In the studies of over 500 families with at least two members with congenital, autosomal recessive, prelingual, non-syndromic, severe-to-profound deafness, a detailed examination of seven deafness-causing genes was carried out: Cx26 (connexin 26) Cx30 (connexin 30); TMPRSS3 (transmembrane serine protease 3), TMC1 (transmembrane cochlear-expressed gene 1), HAR (Harmonin), CDH23 (cadherin 23) and TMIE (Transmembrane inner ear expressed gene). This work has revealed a large spectrum of pathogenic mutations in these genes: 18 mutations in Cx26, 1 mutation in Cx30, 8 mutations in TMC1, 4 mutations in TMPRSS3, 6 mutations in HAR, 4 mutations in CDH23 and 4 in TMIE. The identification of a total of 45 pathogenic mutations has substantially extended our understanding of allelic heterogeneity at these genes and provided a large number of new mutant alleles for potential use in cell biological, biochemical and structure-function correlation studies.

About 25% of the hereditary deafness seen in the country is due to 18 mutations at a single gene, Cx26. Interestingly, the high prevalence of a particular Cx26 mutant allele, W24X is attributable to an approximately 8000-year old founder effect in our population. Knowledge of the relative contributions of these seven genes to the load of hereditary hearing loss has helped devise a 'genetic algorithm' that has important utility for early detection of the disorder and implementation of suitable intervention therapies.

An important milestone in the use of the genetic knowledge generated in this laboratory has been to decipher the cause of hereditary deafness in a tribal population of about 380 individuals in the state of Jammu and Kashmir. Of these, over 45 are affected by severe-to-profound hearing impairment. For over a decade, the exact cause of the disorder in this population had remained unknown. An extensive genetic work up involving whole genome-based gene identification approaches conducted by this laboratory found that deafness in this tribal population is due to mutations in CLAUDIN14 and OTOFERLIN. Currently, a team of ENT experts and human genetics experts is being set up to advice this population about possible remedial measures.

# Protein engineering and molecular parasitology

#### Prof. Hemalatha Balaram

The Laboratory has continued its studies on mitochondrial metabolism in *Plasmodium falciparum* and on molecular enzymology with focus on enzymes involved in purine nucleotide metabolism in the parasite. Using biochemical and X-Ray crystallography tools, the group has established for the first time a molecular basis for ammonia channeling in GMPS. Further, a highly stable succinimide and its role in stability of HjGATase has been established. In collaboration with the groups of Prof. S. Balasubramanian and Dr. Meher Prakash, the molecular mechanism of the activation of parasite HGXPRTwas established using experimental approaches and MD simulation. The structural details of the substrates when bound to HGPRT have been elucidated using

ultraviolet resonance Raman spectroscopy (UVRR), in collaboration with Prof. Mrinalini Puranik (IISER, Pune). The structure of *P. falciparum* GMPS in substrate-bound state was obtained. It was found that this structure in conjunction with steady state and pre-steady state kinetics for the first time, provides a molecular basis for allostery, ammonia tunneling and a framework for understanding the catalytic mechanism in GMPS. Prof. Balaram's group has also been examining the crosstalk between purine nucleotide and tricarboxylic acid (TCA) cycles as the adenylate arm of purine nucleotide synthesis generates the TCA cycle intermediate fumarate. The group has now adopted a genetic strategy wherein AMP synthesis has been rewired to bypass the ADSS-ASL pathway and thereby, enabling the evaluation of the role of fumarate in parasite cellular processes.

# Mechanisms underlying pathogenesis of human cerebral malaria

#### Prof. Namita Surolia

The Molecular Parasitology Laboratory focused its research activities last year on functional characterization of autophagy proteins in Plasmodium falciparum, which is relatively an unknown field. For the purpose, various GFP-autophagy fusion proteins were constructed and using proteomics approach, the interacting partners of some of the Plasmodium autophagy proteins were attempted to be deciphered. The group is also trying to characterize molecules which are highly up regulated in severe as well as cerebral malaria patients to explore the possibility of using these as biomarkers of the disease.

## **Chromatin biology and Genomics**

#### Prof. M.R.S. Rao

Mrhl is a long non-coding RNA that was discovered in Prof. M.R.S. Rao's laboratory encoded within meiotic recombination hotspot locus. It is a 2.4 kb, unspliced, polyadenylated transcript, transcribed from the 15th intron of PHKB gene present in chromosome 8 of mouse. It is expressed in multiple tissues and negatively regulates Wnt signaling. Genome wide occupancy of mrhl RNA by ChOP sequencing showed that it physically associates at 37 gene loci. Sox8 is one such gene where mrhl occupies the promoter of this developmentally important transcription factor. Sox8 has an established role in Sertoli cell function and it has been shown through knockout studies that absence of this gene leads to defects in sex cord formation but there has been no report of its expression in germ cells. The research group has dissected out the role of mrhl in regulation of Sox8 with respect to Wnt pathway and have found that Sox8 is not only expressed in germ cells but is also important for meiotic commitment of spermatogonia. Sox8 is up regulated by the activation of Wnt signaling and the occupancy of mrhl RNA on the Sox8 promoter hinders the aforementioned phenomenon. The changes in the chromatin dynamics was analyzed that facilitated the transcriptional activation of Sox8 and found that the Tcf-4 binding site 800bp upstream of the transcriptional start site and the ChOP site 141 bp upstream of the TSS both play a role in modulating the chromatin to aid recruitment of transcriptional activators.

Long non-coding RNAs (lncRNAs) have emerged as important players in regulation of gene expression in higher eukaryotes. P68/ DDX5 helicase protein which is involved in splicing of precursor mRNAs also interacts with lncRNAs like, SRA and mrhl, to modulate gene expression in mammalian cells. RIP-seq to identify the complete repertoire of p68 interacting transcripts in HEK293T cells was carried out and was found that 389 lncRNAs are associated with the protein. The LOC284454 lncRNA based on its important and unique genomic architecture was characterized in detail. The RNA is located in the same primary transcript which harbours the miRNA cluster 23-a~27a~24-2. The gene is expressed in multiple tissues and is conserved only in primates. The nuclear localized RNA is also associated with p68 on chromatin. RNA-seq analysis of HEK293T cells over expressing this RNA revealed that the RNA modulates global gene expression and affects the expression of cancer pathway genes. The expression of this lncRNA is significantly altered in hormone responsive cancer tissues. The RNA is down-regulated in breast cancer tissue and cell lines and ectopic expression of the RNA in breast cancer cells reduced cell proliferation and migration suggesting a possible role of LOC284454 RNA in



breast cancer pathobiology.

The research group has identified various post-translational modifications on TH2B across the tetraploid and haploid stages of spermatogenesis. By computational analysis, it was also shown that the amino acid differences in the N-terminal tail, and the post-translational modifications acquired by some of the residues could cause the destabilisation of the nucleosomes. It is well established by now that meiotic recombination is triggered by DNA double strand breaks which require the chromatin reorganization but still the mechanism underlying this is not known. Currently, efforts are made to understand the role of serine-12 phosphorylation of TH2B (TH2BS12P) in meiotic prophase I. To address this, the phospho-specific TH2B (TH2BS12P) antibody was raised and characterized. Immunostaining revealed an enriched staining of TH2BS12P in the XY body compared to the result of the nucleus. This lead the research group to the hypothesis that TH2BS12P may be involved in a XY body specific function like recombination, heterochromatin formation etc. By colocalization studies, it was shown that TH2BS12P colocalizes with the major recombination proteins like DSB repair protein Spo11, strand invasion protein Rad51, H2A histone variant  $\gamma$ H2AX and meiotic recombination kinase pATM in the XY body during the pachytene spermatocytes.

Following are the members of the Unit:

Chair

Anuranjan Anand Ph.D., F.A.Sc.

**Honorary Professor** 

Dipankar Chatterji Ph.D., F.N.A.Sc., F.A.Sc., F.N.A., F.T.W.A.S.

V. Nagaraja Ph.D., F.N.A.Sc., F.A.Sc., F.N.A., F.T.W.A.S.

Honorary Professor / SERB Distinguished Fellow

M.R.S. Rao Ph.D., F.A.Sc., F.N.A., F.N.A.Sc., F.T.W.A.S.

**Professors** 

Anuranjan Anand Ph.D., F.A.Sc. Hemalatha Balaram Ph.D., F.A.Sc.

Namita Surolia Ph.D., F.A.Sc., F.N.A.Sc.

Ranga Udaykumar Ph.D.

Tapas Kumar Kundu Ph.D., F.A.Sc., F.N.A.Sc., F.N.A.

Maneesha Inamdar Ph.D.

**Associate Professor** 

Kaustuv Sanyal Ph.D.

**Faculty Fellow** 

Ravi Manjithaya Ph.D.

**Associate Faculty from NSU** 

James P. Chelliah Ph.D.

Sr. Technical Officer (Veterinary)

R. G. Prakash B V Sc & A.H.

**Technical Staff** 

Suma B. S., Mohan V.

**Research Students** 

Shetty Ronak Kutty, Kalpita Rashmi Karan, Deeti K. Shetty, Vijay J., Shilpee Sharma, , Amrutha

Swaminathan, Shukla Arpit Prakashkumar, Shalini Roy Choudhury, Simi Muraleedharan, Prabhu S. A., Amit Kumar Behera, Neha Varshney, Stephanie Kaypee, Piyush Mishra, Santosh S., Sutanuka Chakraborty, Sweta Sikder, Divyesh Joshi, Arnab Bose, Debosree Pal, Palak Agrawal, Barve Gaurav Ramanand, Krishnendu Guin, Wulligundam Praveen, Rima Singha, Dongre Aparna Vilas Pushpalata, Suchismita Dey, Iyer Aditya Mahadevan, Arun Panchapakesan, Arindam Ray, Shrilaxmi V. Joshi, Asutosh B. R., Aditya Bhattacharya, Bhange Disha Ramesh, Sunanda Chakrabarti, Vandhana C., Ananya Ray, Sambhavi Puri, Moumita Basu, Nivedita Pandey, Shatarupa Sarkar, T. Lakshmi Prasoona, Vikas, Shveta Jaishankar, Lakshmi Sreekumar, R. Sunaina Singh, S. N. Suresh, Shreyas Sridhar, S Sundar Ram, Lakshmeesha K N, Pooja Barak, Saloni Sinha, Somya Bats, Arpitha A Suryavanshi, Siddharth Singh, Pallabi Mustafi, Shubhangini Kataruka, Priya Jaitly, Veena A., Bhavana Kayyar, Akash Kumar Singh, Aditi Batra, Sarika Chinchwadkar, Jigyasa Verma, Raktim Roy, Diwan Zeenat, Javid Lubna, C V Neha, Neelakshi Varma, Swati Keshri, Anindita Pal, Polisetty V S Satya Dev, Anjali Amrapali Vishwanath, Bornika Roy, Tirath Raj Dwivedi

#### Research Associates

Dr. Ram Murthy A, Dr Shilpee Sharma, Dr. K V Jagannath, Dr. Sanjeev Kumar, Dr. Mayurbhai Sahani, Dr. Laxmi Shanker Rai, Dr. Manoj Kumar, Dr. Sarmistha Halder Sinha, Dr. Shetty Ronak Kutty

#### **DBT-Research Associate-I**

Dr. V Shalini

#### **DBT Research Associate-III**

Dr. Roshan Fatima Begum

#### Research Associate II

Dr. Arun Renganathan

#### Senior Research Fellow

Deeti K. Shetty

#### **Junior Research Fellows**

Vijay J., Kaustub Kalamkar, Venkata Anudeep, Jasper Chrysolite Paul

# **Visiting Student**

Yuki Kitamura

#### **R&D** Assistants

Anitha Sanjay Rokhade, Sourav Nayak, Lakshmi Kumari R, Dhanur P. Iyer, Deepak S, Nityanand Prasad, Manisha Kabi, Avilash Singh Yadav, Deepthi Sudarshan, Smitha A. S., Sreedevi. P, B. K. Viswanada Reddy, Vidya Jadhav, Pavithra K., Radha Mishra

#### Clinical Research Helper

Salauddin Sekh

#### **Secretarial Assistant Trainees**

Nandini N., Lavanya M., Shabeen Taj R.

#### Lab Helpers

Munegowda, Lakkappa, Raju B.N., Krishnamurthy, Chandrashekar H.C., Ambarisha, Muniraju M.



# **NEUROSCIENCE UNIT (NSU)**

# **Research Progress**

## Gain-of-function effects of the CASR gene mutations among patients with generalized epilepsy

## Prof. Anuranjan Anand

Epilepsy is a relatively common brain disorder defined by recurrent and unprovoked seizures. Genetic generalized epilepsies (GGE) account for 50% of all epilepsies and have substantially complex genetic basis to their etiology. In an earlier work in this laboratory it was identified that a number of mutations in CASR present exclusively among genetic generalized epilepsy patients. CASR encodes a G-protein coupled receptor that senses extracellular calcium levels and is known to play a pivotal role in maintenance of systemic calcium homeostasis. It regulates several cell- and tissue-specific cellular processes by modulating different intracellular signaling pathways. The six mutations were identified which are rare, missense changes altering highly conserved CASR residues: p.Glu354Ala, p.Asp433His, p.Ser580Asn, p.Ile686Val, p.Arg898Gln and p.Ala988Val. A functional analysis was carried out comprising a (i) MAPK (mitogen-activated protein kinase) assay and (ii) Inositol monophosphate (IP1) accumulation assay, for the six CASR mutations identified in cultured mammalian cells.

In the MAPK assay carried out across different Ca<sup>2+</sup> concentrations the signaling activity of CASR followed a sigmoidal dose-response curve, with exponentially increasing activity at 3-6 mM of Ca<sup>2+</sup> and saturation at higher calcium levels. The wild-type CASR- transfected cells show a half-maximal response (EC<sub>50</sub>) at  $4.31 \pm 0.13$  mM. The signaling activities by all mutant receptors exhibited a leftward shift in the dose-response curves with EC values of p.Glu354Ala: 3.76±0.33 mM, p.Asp433His: 4.29±0.1 mM, p.Ser580Asn: 3.87±0.15 mM, p.Ile686Val:  $3.52 \pm 0.35$  mM, p.Arg898Gln:  $3.72 \pm 0.27$  mM, p.Ala988Val:  $3.44 \pm 0.5$  mM. The empty vector (pcDNA3.1) and a control vector (CASR-Asn583X pcDNA3.1) transfected cells exhibit basal level activity in response to increasing extracellular Ca2+ concentrations. The leftward shifts in the dose-response curves of the mutant CASR receptors suggest that these receptors have enhanced responsiveness to the Ca<sup>2+</sup>. Further, the effect of the CASR mutant receptors was studied on Phospholipase C (PLC) coupled Inositol 1,4,5-trisphosphate (IP3) pathway in response to extracellular Ca<sup>2+</sup> by measuring intracellular IP1 accumulation by ELISA-based assays. As the lifetime of IP3 is less than 30 seconds in the cell, the levels of IP1 were quantified by competitive ELISA in presence of LiCl which prevents conversion of IP1 to Myo-inositol. In this functional assay, the wild-type CASR transiently expressed in HEK293T cells generated a dose-response curve for increasing Ca<sup>2+</sup> concentrations with an EC<sub>50</sub> of  $4.05\pm0.13$  mM. The dose-response curves of the mutant receptors exhibited EC<sub>50</sub> values lower than that of wild-type receptor, indicative of their activating nature (p.Glu354Ala: 3.25±0.18mM, p.Asp433His: 3.78±0.16mM, p.Ser580Asn: 3.38±0.16 mM, p.Ile686Val: 3.79±0.2mM, p.Arg898Gln: 3.05±0.18mM, p.Ala988Val: 3.42±0.23 mM). The signaling response curves for p.Glu354Ala, p.Ser580Asn, p.Arg898Gln and p.Ala988Val showed distinct leftward shift and saturation at lower Ca<sup>2+</sup> concentration as compared to WT-CASR. However, the cells transfected with control vectors (pcDNA3.1 and CASR-Asn583X pcDNA) had no change in intracellular IP1 levels due to increasing calcium concentration. The p.Arg898Gln mutation exhibited significantly high response at 3mM and 4mM Ca2+ concentrations than wild-type protein. The cells transfected with p.Ala988Val mutant receptor showed significantly reduced intracellular IP1 levels than wild-type at 5mM Ca<sup>2+</sup>, exhibiting saturation at lower calcium levels. Quite similar to their effect on MAPK pathway, these mutant receptors show activation at Ca<sup>2+</sup> concentrations lower than that of wild-type CASR, in the PLC-IP3- mediated signaling pathway.

Recently studies carried by other investigators have shown the role of CASR in axonal and dendritic growth. Hippocampal pyramidal neurons expressing CASR dominant negative mutations develop smaller dendrites in postnatal organotypic cultures. The activating CASR mutations affect the CASR-regulated neuronal functions

in a manner which remains to be deciphered. It is becoming increasingly clear that the function of CASR in the brain is crucial to maintain normal neuronal development and excitability, and that CASR could be a potential therapeutic target in epilepsies. The future line of research of Prof. Anand's group on CASR may include examining effect of mutant CASR on receptor trafficking to the plasma membrane, determining the calcium affinities and studying electrophysiological properties of the epilepsy-associated mutations in specialized neuronal cultures in collaboration with other scientists.

## Neurogenetics and Behaviour

#### Dr. Sheeba Vasu

In collaboration with colleagues at IISER Mohali Dr. Sheeba Vasu's research group has established NMR-based metabolomics combined with multivariate statistical analysis as a useful method for future studies on the interactions between circadian clocks and metabolic processes. Their studies reveal that the oscillations in neuropeptide levels in the axonal arbors of critical circadian neurons are not causal agents of circadian activity/ rest rhythms unlike previously believed. Studies to understand the neuronal circuits that modulate rhythmic activity of *Drosophila melanogaster* in response to thermal cycles showed that the neurotransmitter serotonin and one of its receptor subtypes 5HTR1B is likely to be involved by signaling to mushroom body regions in the fly brain. Immunohistochemical analysis revealed that the differences in behavioural rhythms seen between two sympatric and closely related species of Drosophilids is reflected in differences in circadian clock protein PERIOD and neuropeptide PDF oscillations as well studies of the interaction between circadian pacemakers and sleep homeostat show that PDF+ neurons promote daytime wakefulness by silencing sleep-promoting dorsal Fan shaped Body neurons. A small subset of circadian neurons (about 12 out of ~150 circadian neurons) can decrease sleep overall (both day and night) if activated constitutively. A time-of-day effect was found on extent of sleep deprivation, as measured by extent of sleep-rebound which is evidence for a circadian clock modulation of this aspect of sleep.

#### Cellular mechanisms of human mind disorders

#### Dr. James Chelliah

A cardinal feature of the human brain development is that sensory, cognitive and emotional experiences shape synapses, neural-circuit development, memory formation and recall of stored memories. Several studies have shown that these features are altered in intellectual disability (ID) and Autism Spectrum Disorder (ASD). De novo heterozygous mutations in the gene that encode for synaptic RasGAP, Syngap1, has been shown to cause ID and increase the risk for developing ASD in young children. In Dr. Chellaiah's lab, efforts were made to understanding the following functions of SYNGAP1 in brain development. One of the questions the Group has attempted to answer is how does Syngap1 heterozygous mutation affects the function of GABA by modulating the switch of Cl<sup>-</sup> transporters during development. Their preliminary results show that this mutation advances the switch of Cl transporters during development, thereby regulating the function of GABA during development. The second set of questions Dr. Chellaiah's group is trying to study whether SYNGAP1 can interact with the FMRP that are implicated in ID and ASD. Neuronal maturation in FMRP KO is opposite to Syngap1 Heterozygous mutations i.e., delayed maturation in FMRP. This will help the Group to design therapeutic drugs targeting protein that regulate FMRP and reverse the behavioural and functional deficits observed in SYNGAP1. The third major question the Group studied is to understand the role of astrocytes in neuronal maturation and how Syngap1 Heterozygous mutation alters the function of astrocytes. The preliminary data suggests that the astrocyte expression was reduced in Syngap1 heterozygous mice, which can affect how the neurons (excitatory and inhibitory) neurons mature and function. The fourth major question studied in collaboration with Prof. Vidita in TIFR is to understand whether the rescue of the phenotypes observed in Syngap1 Het mutations by targeting perineuronal nets that forms at the time of neuronal maturation (3 weeks in mice). The preliminary



results shows that the number of perineuronal nets are reduced in *syngap1* Hets. The Group has 3 collaborative projects with faculties from IISc, NCBS and RGCB with *Syngap1* not as the main theme and 1 collaborative project with a faculty in UK with *Syngap1* as a main theme.

## Biomaterials for interfacing sensory organs

#### Prof. K.S. Narayan

Organic polymers serve as the active biomaterials for the bioelectronic interface in the field of neuroprosthesis based on their opto-electronic properties, mimicking the natural photosystems. In this study, a human neuronal in vitro model, SH-SY5Y was used & in vivo model, BALB/c, to access the viability and proliferation of cells towards different substrates and converting them into mature human neurons by differentiation process. A particular challenge faced using this approach is understanding the specific neuronal behavior and accurate measurement of functional neuronal output, which remains a hallmark of such assays. Limitations to the use of these scaffolds include the technical challenge associated with patch-clamp recordings and, to a lesser extent, immunocytochemistry. Efforts were made to overcome this issue by having high seeding density on MEA to provide cell's contact on the substrate, yielding more local potential activity upon photo-stimulation.

Bioactive conductive nanofibrous scaffolds for neural regeneration in order to achieve complete functional regeneration, an ideal nerve conduit must meet several requirements like mimicking the structure of native extracellular matrix, topography guiding the axons along their direction and provide essential bio-recognition signals for the cells to attach, proliferate and perform their normal functions. Electrospun nanofibrous scaffolds are attractive candidates for neural regeneration due to similarity to the native extracellular matrix. Aligned nanofibres provide necessary guidance and topographical cues required for directing the axonal and neurite outgrowth during regeneration. Proper conduction of nerve impulses is a mandatory feature of a typical nerve. The neuro-conductive property can be imparted by blending the biodegradable, bioactive polymers with conductive polymers. This will provide additional features, i.e., electrical cues to the already existing topographical and bioactive cues in order to make it a more multifaceted neuroregenerative approach. Hence, in the present study, electrospun nanofibrous composite scaffolds made up of biocompatible, bioactive and conductive polymers will be fabricated and their effect on neuronal cell cultures are being evaluated.

# Understanding the Role of Long Non-coding RNA Mrhl in Neuronal Development

#### Prof. M.R.S. Rao

Being located in the 15<sup>th</sup> intron of *phkb* gene of mouse chromsome8, *Mrhl* gene exhibits tissue-specific expression in the adult mouse. It is processed into a 80 nt transcript by the nuclear Drosha machinery and the 2.4 kb primary transcript as well as the 80 nt processed transcript are nuclear restricted. In the context of spermatogenesis, mrhl RNA has been shown to negatively regulate Wnt signaling in mouse spermatogonial cells, through its interaction partner p68. During mammalian embryonic development, the Wnt signaling pathway presents itself as a regulator in a highly context dependant manner. Long non-coding RNAs (lncRNAs) have alongside emerged to be key players in regulating various aspects of mammalian development. In this study, focus was on the role of mrhl lncRNA in embryonic neuronal development, a phenomenon in which both lncRNAs and pathways like Wnt signaling contribute significantly. Interestingly, ~40% of mammalian lncRNAs are expressed in the brain. The lncRNA of the research group's interest, *Mrhl* is found to be differentially expressed in various stages of mouse embryonic brain development and also in a temporal manner in an *in vitro* model system where mouse embryonic stem cells have been specifically directed towards neuronal differentiation. Interestingly, *mrhl* expression is up regulated during the formation of neuronal precursors but rapidly down regulated during subsequent stages of neuronal differentiation.

The mechanisms underlying the aforesaid phenomena are under study. The interplay of transcription factors in the regulation of a gene is well established. Preliminary bioinformatic analysis has revealed the presence of binding sites for Ascl1 and Pax6 in the promoter of *Mrhl*, both of which are important for neuronal progenitor maintenance and/or differentiation. Studies are being undertaken to address the regulation of *Mrhl* by these transcription factors. Furthermore, CRISPR-Cas9 mediated knockdown of *Mrhl* will be performed to generate a knockout mouse embryonic stem cell line to reinforce the role of mrhl RNA in neuronal differentiation and development.

#### **Patent Granted**

US Patent 9,037,251 granted for 'Artificial retina device' Inventors: K.S. Narayan, V. Gautam, M. Bag

Following are the member of this Unit:

# Honorary Professor and Chair (SERB Distinguished Fellow)

M. R. S. Rao Ph.D., F.A.Sc., F.N.A., F.N.A.Sc., F.T.W.A.S.

**Faculty Fellows** 

James P. Chelliah Ph.D. Sheeba Vasu Ph.D.

**Associate Faculty** 

Anuranjan Anand Ph.D., F.A.Sc.

K S Narayan Ph.D., F.A.Sc., F.N.A., F.N.A.Sc. Tapas Kumar Kundu Ph.D., F.A.Sc., F.N.A., F.N.A.Sc.

Ravi Manjithaya Ph.D.

# **Research Students**

Vijaya Verma, Iyer Aishwarya Ramakrishnan, Abhik Paul, Iyengar Aishwariya Prasan



# **NEW CHEMISTRY UNIT (NCU)**

The New Chemistry unit was created by the Jawaharlal Nehru Centre for Advanced Scientific Research as part of the 11th Five Year Plan. The unit was inaugurated in the presence of Prof. A.K. Cheetam, Prof. M. L. Klein, Prof. W. Jones and Prof. E. W. Meijer in December 2010 and works on interdisciplinary aspects of chemical science. The most important areas that are actively pursued are at the interface of chemical biology, chemical Science and materials science. Some of the specific areas of research are solid state and materials chemistry, chemistry of metal chalcogenides, organic synthesis, biomaterials, organic and supramolecular chemistry, antimicrobial therapeutics, drug delivery systems, patternable polymers, conducting polymers, semiconducting nanomaterials, renewable energy, liquid interfaces, multifunctional metal-organic hybrids, medicinal chemistry, theoretical chemistry, carbon and oxide based materials and catalysis.

The Unit currently includes core faculty members with Prof. C.N.R Rao as its Chairman and several associated faculty members from other Units of the Centre. The Unit admits students for the Ph.D. degree programme as well as integrated Ph.D. in Chemical Sciences. The Unit also admits students for integrated M.S.-Ph.D. programme in Chemical Sciences through Project-Oriented Chemistry Education (POCE). The students admitted for these programmes undergo extensive course work and research training before continuing for dissertation work.

## **Research Progress**

#### Prof. C. N. R. Rao

Several aspects of the chemistry of materials were pursued by Prof. C.N.R. Rao. For more than five decades, C.N.R. Rao has been working on transition metal oxides. He continues to work on some recent aspects of metal oxides. Specifically, his group has initiated two major programmes on energy research: one related to artificial photosynthesis involving photocatalytic oxidation of water by nanoparticles of Mn and Co oxides and the other on photocatalytic H<sub>2</sub> generation by hybrid nanostructures by using the Z-scheme. In particular, he is interested in anion substituted oxides and sulfides wherein the oxygen is substituted by nitrogen and fluorine. Such substitution results in drastic changes in electronic structure and properties. He is continuing to conduct research on graphene and graphene mimics. Graphene mimics include a few layer or single layer materials formed by layered inorganic compounds such as MoS<sub>2</sub> and TaS<sub>2</sub>. This has resulted in a wealth of new materials with possible applications. Novel synthesis of materials, as well as an exploration of new phenomena and properties exhibited by them, are of primary interest to Prof. Rao.

#### Dr. T. Govindaraju

Dr. Govindaraju's research interest in general is at the interface of chemistry, biology and (bio)materials science, and in particular, organic chemistry, peptide chemistry (peptidomimetics), functional and disease amyloids, molecular probes, nucleic acids and bioinspired (nano)architectonics. During the reporting period, major research efforts were in the development of diagnostics and therapeutics for currently incurable neurodegenerative diseases such as Alzheimer's (AD) and Parkinson diseases (PD). Several solutions were explored to address issues related to these diseases by elegantly combining the multidisciplinary-chemical biology approaches. Specifically, working on targeting multiple pathways involved in the pathogenesis of these diseases to develop peptide and small molecule-based therapeutic agents. Hybrid peptoids and small molecule-based molecular tools were developed in his laboratory, which are capable of clearing the toxic plaques through the natural cellular process. The research group is in the process of developing molecular probes detecting AD-biomarkers in cerebrospinal fluids, blood and brain tissue samples, to be used as viable tools for early diagnosis of AD. Another important area where work was undertaken extensively was the development of synthetic

technology to produce biomimetics of functional amyloids (e.g., silk) and their applications as biomaterials.

# Dr. Jayanta Haldar

A recent press release from Washington Post reported that a bacteria has been isolated from a patient that is resistant to colistin (the drug of last resort against Gram-negative infections). The report sheds some light on the impending danger that is looming on world health. Efforts have been made by the research group to design various strategies to prevent and treat pathogenic infections, especially towards pathogens that have developed resistance to the already marketed drugs. One such strategy utilizes lipidated vancomycins and their sugar conjugates, which is the most active drug against vancomycin resistant Enterobacter sp. reported so far (categorized as a "Hot paper" in Angewandte Chemie, GYTI-BIRAC award, 2015). In another approach, dipicolyl moieties were introduced into the vancomycin backbone, which endowed the molecule with the ability to bind to pyrophosphate groups of cell-wall lipids while maintaining the inherent binding affinity for pentapeptide termini of cell-wall precursors (categorized as a "Very important paper" in Angewandte Chemie, 2016). Both of these were more active than the parent compound in animal models and are being taken forward for clinical development. The research group has also developed polymeric membrane active agents which were able to act against resistant Gram-negative bacteria both alone and in combination with other antibiotics (GYTI-BIRAC award, 2016). These molecules were also able to prevent bacterial endotoxin mediated sepsis. Further, the researchers of this Laboratory have validated the efficacy of several membrane active small molecules against clinical isolates of drug resistant pathogens and their biofilms in murine models of infections (Highly cited paper in J. Med Chem, GYTI-BIRAC award, 2015). Investigations were also carried out against the efficacy of these molecules against fungi and their biofilms. Catheters coated with organo-soluble antimicrobial polymers developed by the group, were found to prevent the formation of biofilms in sub-cutaneous models of infection in mice (GYTI-BIRAC award, 2016). An injectable hydrogel with superior antimicrobial properties has also been designed that could act as an adhesive or sealant. Some of the results from these studies have already published and others are in the process of submission.

#### Dr. Kanishka Biswas

With about 65% of utilized energy being lost as waste heat. Thermoelectric materials can directly and reversibly convert waste heat into electricity, and will play a significant role in the future energy management. Kanishka Biswas's research group has discovered several new classes of inorganic metal chalcogenides, which exhibit high thermoelectric performance owing to ultralow thermal conductivity (*Angew. Chem. Int. Ed., 2016, DOI:* 10.1002/anie.201511737; *Angew. Chem. Int. Ed., 2015, 54, 15241* and *Energy Environ. Sci., 2016, 9, 20122*). The research group has also investigated the intergrowth layered structures which are natural heterostructure which resembles van der Waals heterostructure. Two-dimensional few-layer nanosheet intergrowth Pb<sub>m</sub>Bi<sub>2n</sub>Te<sub>3n+m</sub>, by solution phase synthesis (*Angew. Chem. Int. Ed., 2015, 54, 5623*) have been synthesized. These few-layered materials exhibit a semiconducting band gap, with exotic electronic transport properties.

# Dr. Ranjani Viswanatha

Dr. Ranjani Viswanatha worked extensively on doping transition metals into quantum dots and using them as nanosensors to probe the electronic structure of the host quantum dots. Spintronics is a new upcoming area of research for various applications. The most preferred material for these applications are semiconductors with a small percentage of magnetic dopants and are known as dilute magnetic semiconductors. However, these materials are extremely non-trivial to synthesize even in the bulk regime. In addition, uniformly doping magnetic impurities in semiconductor quantum dots has been the bottleneck for their implementation in devices even though they have been shown to have distinct advantages for applications compared to their undoped



counterparts. Diffusion of dopants or impurities in host nanocrystals out of the host has posed a serious threat to the efficient synthesis of doped nanocrystals. Uniform doping, specifically for magnetic impurities is crucial and is predicted to show room temperature ferromagnetism. The research group has worked on the synthesis of uniformly doped semiconductor nanocrystals with the constructive use of diffusion of dopants out of the nanocrystal with a wide range of dopants like Mn, Fe, Co, and Ni. Consecutively, some extremely important and promising magnetic, optical and magneto-optical responses compared to earlier materials have been studied.

#### Dr. Sebastian C. Peter

The broad research interests of the research group led by Dr. Sebastian C. Peter are focused on the synthesis and properties of novel solid-state inorganic materials such as intermetallics, chalcogenides, and polyoxometalates. In intermetallics, a special attention is given towards the compounds containing rare earths especially Ce, Eu and Yb because of the presence of an unstable electronic 4f-shell. Every new compound discovered displayed a novel situation in the physical properties such as magnetism, Kondo effect, heavy-Fermion, and superconductivity. In another project, the low cost nanomaterials in the form of alloys, intermetallics, bimetallics, core-shell etc. developed as the replacement for Pt and other expensive current state-of-the-art materials for the production of green energy in fuel cell and CO<sub>2</sub> reduction. The other area is the design of novel inorganic-organic hybrids based on polyoxometalates for their potential applications in energy and catalysis. The group also focused on the application of these materials as supercapacitors, topological insulator, catalysts of various important industrial chemical reactions, battery, thermoelectric and so on.

## Dr. Subi Jacob George

The underlying theme of Dr. Subi George's research lies at the interface between synthetic efforts on  $\pi$ -conjugated systems and the organization of these molecules using supramolecular self-assembly principles, with the ultimate aim of developing novel functional materials. This group target the electronic, optical and self-assembling properties of the  $\pi$ -conjugated backbone for the design of materials. During the last year, the research group has made significant contributions in the field of supramolecular optoelectronics and on the fundamental understanding of supramolecular polymerization. This group has introduced a novel concept of chirality driven self-sorting for controlling the organization of donor and acceptor molecules. Also, the group has proposed a dipole-moment driven supramolecular polymerization which is an important step towards the realization of multi-block and mono-disperse supramolecular systems. In addition, from a technological point of view, Dr. George's group have initiated the synthesis of metal-free, room temperature triplet phosphors.

#### Dr. Sarit Agasti

In the field of bioimaging, it has been a challenging task to visualize biomolecules at nanoscopic resolution (~10-20 nm) as well as to track them while they function inside the cells. Over the last one year, Dr. Sarit Agasti's research group has worked towards developing new techniques along with generating compatible molecular probes so that the group can overcome the diffraction limit (~200-300 nm) of light microscopy and localize molecules inside cells in nanometer precession. In addition, an important feature has been integrated with this imaging technique, the ability to simultaneously image and quantitate 100s of target molecules from a single cell. The goal of the research group is to ultimately utilize these potentially transformative features, nanoscopic, quantitative and ultramultiplexed imaging, to address various biological questions. For example, going forward the researchers tried to understand the system level changes in synaptic protein compositions and their distribution during aging of neuronal system.

#### Prof. H. Ila

The research activities of Prof. H. Ila's research group revolve mainly around design and development of new general, highly efficient synthetic methods for biologically important five and six membered heterocyclic compounds using novel organosulphur building blocks/synthons derived from a broad range of active methylene compounds. The various methodologies involve design and development of new domino and multi component reactions, transition metal (especially palladium and copper) catalyzed C-C and C-N bond formation reactions, regio- and chemoselective C-C and C-heteroatom bond formations with various carbon and heteronucleophile on these synthons, heteroaromatic annulations with bifunctional heteronucleophiles and cycloadditions with activated isocyano methylene compounds on these substrates.

Recently, the research group has also initiated a new project on newer routes for benzoheterocycles involving transition metal catalyzed intramolecular C-H activation-C-heteroatom bond formation.

#### Dr. Sridhar Rajaram

A clear understanding was developed of the charge transfer dynamics in twisted perylene solar cells. The nature of phase segregation in blends of polymer and twisted perylene was studied using a ferroelectric matrix. Using these input the research group has further pushed the efficiencies of perylene containing cells. In the area of catalysis, Dr. Rajaram's group has shown that sodium cations can be used to control the conformation of organo–catalysts. The structure of the sodium bound urea catalyst using Raman spectroscopy has also been studied. Additionally, the mechanism of the cyanide free synthesis of  $\alpha$ -amino esters was explored. Currently, the group is working on developing novel catalysts based on our mechanistic studies.

# **Departmental Activities**

- 1. The Sixth Annual Chemistry Lecture was delivered by Prof. Santanu Bhattacharya, Indian Institute of Cultivation of Science (IACS), Kolkata, India on "Molecular Design of Cellular Transporters".
- 2. Dr. Sarit Agasti was appointed as Faculty Fellow jointly with the New Chemistry Unit and Chemistry and Physics of Materials Unit.

Following are the members of this Unit:

#### **Linus Pauling Research Professor and Chair**

C. N. R. Rao Ph.D., D.Sc, F.A.Sc., F.N.A., F.R.S., F.T.W.A.S., Hon. F.R.S.C.

#### **Associate Professors**

| T Govindaraju     | Ph.D. |
|-------------------|-------|
| Subi Jacob George | Ph.D. |
| Javanta Haldar    | Ph.D. |

#### **Faculty Fellows**

| Sebastian C. Peter               | Ph.D. |
|----------------------------------|-------|
| Kanishka Biswas                  | Ph.D. |
| Ranjani Viswanatha               | Ph.D. |
| Sarit Agasti (Jointly with CPMU) | Ph.D. |

#### **Associate Faculty Members**

Swapan K Pati (Professor) A Sundaresan (Professor) M Eswaramoorthy (Professor)



Tapas Kumar Maji (Associate Professor) Sridhar Rajaram (Associate Professor)

#### Honorary Professor / Hindustan Lever Research Professor

H Ila

#### **Research Students**

G. Ramana Reddy, Divakara SS Murthy Uppu, S. Vijay Kumar, Chandradhish Ghosh, Shivaprasad Manchineella, Pallavi Bothra, Arjun Kumar Chittoory, S. Yugandar, Udumula Subba Rao, Pramoda K., Ankit Jain, Swastika Banerjee, Lingampalli Srinivasa Rao, G. Krishnamurthy Grandhi, Anand Acharya, Avijit Saha, Jiaul Hoque, Satya Narayan Guin, Manoj Kumar Jana, Soumyabrata Roy, Manjeet Chhetri, Shubhajit Das, Anand Kumar Roy, Subhajit Roychowdhury, Suman Kuila, Ramesh M S, Aritra Sarkar, Swagatam Barman, Sourav Samanta, Ranjan Sasmal, Manisha Samanta, Shreya Sarkar, Anusha Avadhani, Pradeep K R, Arkamita Bandyopadhyay, K. Rajasekhar, Mohini Mohan Konai, Krishnendu Jalani, Pallabi Haldar, Yelisetty Venkata Suseela, Ananya Mishra, Rajkumar Jana, Ananya Banik, Kushagra Gahlot, Saurav Chandra Sarma, Amit Bhattacharya, Paramita Sarkar, Mahima Makkar, Suchi Smita Biswas, Shikha Dhiman, Ekashmi Rathore, Madhulika Mazumder, Sreyan Ghosh, Satyajit Pal, Manswee Barua, Santu Sinha

#### Research Associates

Dr. Vijaykumar S Marakatti, Dr. Sandip Samaddar, Dr. I. Pakrudheen, Dr. Vijay Singh Parihar, Dr. Abhaya Dutta, Dr. M Pandeeswar, Dr. S Vijay Kumar, Dr. Udumula Subbarao, Dr. Saidulu Konda, Dr. Provas Pal, Dr. Chilakapati Madhu

#### **DST Post-Doctoral Fellow**

Dr. Pratap Vishnoi

#### SERB National Post-Doctoral Fellow (Jointly with CPMU)

Dr. Shafeekh Kulathinte Meethal

### **Project Investigator**

Dr. Vibha Gautam

#### Senior Research Fellow

B. Saraiah

#### **R&D** Assistants

Pooja Bhagel, Sujoy Saha, Vardhaman Babagond, Vamseedhara Vemuri, Dundappa Mumbaraddi

# **Visiting Students**

Giulia Belladelli, Beatrice Cogliati

#### **Secretarial Assistant Trainee**

Pavan K R

# THEORETICAL SCIENCE UNIT (TSU)

# **Research Accomplishments**

Members of the Materials Theory group of Prof. Umesh V Waghmare demonstrated (a) controlled confinment of electrons to 2-D in oxide based polar superlattices; (b) how electronic topology influences thermopower of thermoelectrics; (c) atomistic processes inside electrodes during charging and discharging of a battery. They also developed phonon eigenspectrum-based formulation of the atomistic Green'd function method for thermal transport across interfaces; and developed derivation of a model hamiltonian for Neel transition and associated magnetoelastic effect in multiferroic YMnO3. They explained that the electron-hole asymmetry evident in phosphorene-based field effect transistors. It was discovered that high electrochemical activity of N-rich BCN in hydrogen evolution reaction. Structural nuances and associated properties of 2-dimensional transition metal chalcogenides was explored. The group also investigated how deformation mechanism of nano-scale hcp metals involves multi-scale hyper-elasticity. The origin of ultra-low thermal conductivity of InTe was discovered. The thermoelectric performance of a topological insulator was improved by chemical doping. The research group predicted that (a) 2-D form of NbN that has the potential for application in conversion of solar energy into electrical and chemical (Hydrogen) forms; (b) 2-dimensional half-metallic magnet based on vanadium porphyrin; (c) use of 2-D GaS for solar splitting of water; (d) a solid state electrolyte for room temperature operation of Na-batteries; and (e) effects of anion substitution on electronic properties of functional materials (ZnO, CdS).

Dr. N. S. Vidhyadhiraja's research group focused on three issues: quantum criticality, combined effect of disorder and interactions and phonon localisation due to disorder. A variety of model Hamiltonians like the Anderson-Hubbard model, a Kondo insulator-metal bilayer model, and a gapped Anderson impurity model were investigated. Dr. Nagamalleswararao Dasari, Ph.D. student of this group has successfully submitted and defended his thesis. Ms. Sudeshna Sen Ph.D. student has submitted her thesis.

Dr. Kavita Jain's research group studied an autocorrelation function in a class of non-equilibrium processes. Research work was initiated to understand the properties of eigenvalues in a class of random matrices. The group obtained an exact solution of a population genetics model with beneficial mutations.

The research group of Prof. Shobhana Narasimhan continued to use ab initio density functional theory to study nano systems computationally. Among several new results obtained in the past year, some major findings are: it was shown that doping graphene with boron nitride significantly increases the binding of methanol; a new way to make a topological insulator was found; it was shown that growing Fe films on an Ir substrate results in a magnetic and structural transition as the thickness of the film is increased; the tendency of different nano particles to sinter was compared when deposited on oxide substrates; the etching properties of different halogens on semiconductor surfaces were compared; and the properties of water on graphene oxide was studied. The research group has also studied host-guest systems on surfaces, and has shown that the host-guest interaction energy can induce the formation of a cavity that can accommodate the guest only in the presence of the guest.

Prof. Swapan Pati's research group: The anisotropic nature of the electron hole mobilities found experimentally for 3-layer phosphorene has been analyzed and microscopic reasons have been found using Boltzman transport equation. It was demonstrated that Borocarbonitride can act as an Anode for Superior Performance in Sodiumion rechargeable Battery and Capacitor. Manganese Porphyrin systems were analysed and found that these systems can be made to be quite efficient spin-state switching devices, if conformational modification is introduced by a STM tip. Various line defects in Silicene have been shown to be stable and their effective applications for device fabrications were suggested. It was considered that the Bisphenol A, a plastic material found commonly in environment including in water, and have shown that it can be effectively extracted



onto 2D surfaces and also its structural motif can be modulated using light. The group studied optical lattice consisting of hardcore bosons in two coupled chains and have shown that the system show any exotic quantum phases. It was found that a spin Crossover Molecule, which when put between two electrodes can act as efficient thermoelectric Junction. The photophysical properties of a set of charge transfer pairs were analysed when it is encapsulated inside a macrocycle cage.

Dr. Subir Das and his research group worked on problems related to equilibrium and nonequilibrium statistical mechanics. In this broad area, they worked on topics like (1) application of molecular dynamics methods to quantify critical singularities in transport properties like mutual diffusivity, shear viscosity and bulk viscosity; (2) hydrodynamic mechanism in fluid phase separations with disconnected morphology. Behavior of two-time order-parameter correlation function during phase separation in solid binary mixtures was studied via Monte Carlo simulations and finite-size scaling analysis. Influence of self-propelling particles on the phase behavior of de-mixing systems were studied and obtained insight on how to map such non-equilibrium problems to equilibrium ones. The dynamics of ordering and persistence of spins were studied via Monte Carlo simulations of Ising model during paramagnetic to ferromagnetic phase transitions. Exotic structure formation and growth dynamics during vapor-solid phase transitions were understood.

Dr. Meher Prakash's research group was involved in interdisciplinary research collaborating with Chemists, Biochemists, and Biologists. Some of the research activities were for understanding the function and dynamics of proteins, and rational design of drugs specifically disrupting bacterial membranes.

Prof. Srikanth Sastry's research group researched on length scales relevant to slow relaxation, the relationship between structure and entropy in glass formers, analysis of thermodynamic and kinetic fragilities and the Stokes-Einstein relation in model glass formers, models of memory in glasses subjected to oscillatory deformation, approach to plasticity and yield in amorphous solids, analysis of shear jamming.

Following are the members of the Unit:

#### Chair

Umesh V. Waghmare Ph.D., F.A.Sc., F.N.A.Sc.

#### Honorary Professor / SERB Distinguished Fellow

Kalyan B. Sinha Ph.D. (Univ. of Rochester), F.A.Sc., F.N.A.Sc., FTWAS

#### **Professors**

Shobhana Narasimhan Ph.D., F.N.A.Sc.

Srikanth Sastry Ph.D.

Swapan K Pati Ph.D., F.A.Sc., F.N.A.Sc. Umesh V. Waghmare Ph.D., F.A.Sc., F.N.A.Sc.

#### Associate Professors

Kavita JainPh.D.Subir Kumar DasPh.D.N.S. VidhyadhirajaPh.D.

#### Faculty Fellow

Meher K. Prakash Ph.D.

#### Research students

Nagamalleswara Rao Dasari, Kaushlendra Kumar, Alok Kumar Dixit, Wasim Raja Mondal, Priyanka, Rukhsan Ul Haq, Sona John, Vasudevan M.V., Ananthu James, Jiarul Midya, Subhajit Paul, Anjali Singh, Saikat Chakraborty, Bradraj Pandey, Arpita Paul, Sukanya Ghosh, Debdipto Acharya, Rajdeep Banerjee, Pawan Kumar, Monoj Adhikari, Sruthi C.K., L. Jayathi, Meha Bhogra,

Sourav Mondal, Dheeraj Kumar, Malay Ranjan Biswal, Pallabi Das, Neha Bothra, Jyoti Dalal, Yagyik Goswami, Nalina V., Koyel Das

# **Project Investigator**

Dr. Siamkhanthang Neihsial

#### **Research Associates**

Dr. Somesh K. Bhattacharya, Dr. Amrit Sarmah, Dr. Madhuri Mukhopadhyay, Dr. Swetarekha Ram, Dr. Sandhya Shenoy U., Dr. Sebastiano Bernini, Dr. Leishangthem Premkumar, Dr. Soumalya Joardar, Dr. Sandhya Rai

# **Research Associates (Provisional)**

Saikat Debnath, Dr. Tanmoy Pal, Pallavi Bothra, Sudeshna Sen

#### **R&D** Assistants

Kaley Nisheal Michael, Ashvini Ray

# **Visiting Students**

Bel Haj Salah Selim, Amreen Bano, Jorge Ontaneda

# **Secretarial Assistant Trainee**

Anitha G.



# THE INTERNATIONAL CENTRE FOR MATERIALS SCIENCE (ICMS)

The International Centre for Materials Science (ICMS) at the Centre, is devoted to carrying out high impact interdisciplinary research, promote collaborations, personnel exchange, organize discussions and meetings and promote education in advanced materials science. ICMS was dedicated to the nation by Prime Minister of India Dr. Manmohan Singh on December 03, 2008. The Centre is financially supported by the Department of Science and Technology (DST), Government of India and directed by Prof. C.N.R. Rao, F.R.S.

The ongoing research programmes are the chemistry of materials, surface physics, soft condensed matter and low-dimension materials and other aspects of materials science. The Centre now houses several sophisticated research facilities such as a molecular beam, epitaxy and another growth system, ultra high resolution TEM and state-of-the-art optical, electrical and magnetic characterization probes.

The International Centre had established several collaborations and had signed Memorandum of Understanding with leading international research institutions such as Weizmann Institute of Science, Israel, Scuola Internazionale Superiore di Studi Avanzati (SISSA), Italy, RMIT University, Australia, University of Waterloo, Canada, under which there were constant exchanges of students and researchers along with frequent technical meetings and workshops. ICMS is also a member of several International fora like Euro-Indo Forum on Energy (EICOON), World Materials Research Institutes Forum (WMRIF) and the Indo-US Science and Technology Forum (IUSSTF).

The research facilities housed in ICMS is to serve research both in-house researchers and from other institutions. Infrastructure of the International Centre was expanded further with facilities like Atomic Layer Deposition, Physical Property Measurement System (PPMS), Nanofabrication lab, Analytical Facility, Sonicators, Bridgman Furnace, Powder XRD System, Maskless Lithography System, FESEM, Reactive-ion etching (RIE), Physical vapor deposition (PVD), Superconducting Quantum Interference Device (SQUID), Inductively Coupled Plasma Optical Emission Spectrometry (ICP-OES), UV Spectrometer, Photoluminescence Spectrometer (PL), etc. The "Thematic Unit of Excellence on Computational Materials Science" is being set up in the new CCMS building as an extension of the Centre for Computational Materials Science (CCMS) of ICMS.

ICMS has supported Ph.D. and M.S. degree programmes, short-term visits of students and scientists and offered Post-graduate Diploma in Materials Science (PGDMS). Senior and Junior Fellowships were offered under RAK-CAM Programme and also Short-term Visiting programmes. The students admitted by JNCASR under Ph.D. and M.S. programmes were facilitated to use the state-of-the-art research facilities, were supported to attend national/international conferences, meetings and visits to other universities under various collaborative and exchange programmes. Six students graduated during the two semesters (one year) Post Graduate Diploma in Materials Science programme. Three students are currently enrolled in this programme.

The following is the list of special annual seminars series

The Annual Materials Lecture initiated in 2011, is an annual lecture series delivered by eminent scientists from all over India. The Fifth Annual Materials Lecture was delivered by Prof. A. K. Sood, F.R.S., Indian Institute of Science, Bangalore on June 12, 2015.

The International Materials Lecture is another annual lecture series by eminent scientists from all over the world. This series has also been well appreciated and successful. The Eighth International Materials Lecture was delivered by Prof. Prof. Anthony K. Cheetham, FRS, the University of Cambridge on December 3, 2015.

The Sheikh Saqr Materials Lecture series: The fifth lecture of this series was delivered by Prof. Andrew I. Cooper, F.R.S., the University of Liverpool on December 7, 2015.

ICMS also organized seminars, schools, workshops and conferences in collaboration with colleagues in JNCASR and elsewhere. ICMS has also sponsored various schools and workshops conducted by other organizations.

1. International Workshop on Advanced Materials (IWAM 2016)

Organized jointly with Ras-Al Khaimah Centre for Advanced Materials

Venue: Ras-Al Khaimah Dates: February 21-23, 2016

2. Winter School on Frontiers in Material Science

Supported by SSL and University of Cambridge

Venue: JNCASR, Bangalore Dates: December 7-11, 2015

3. JNCASR-Temple University Joint Symposium on "Chemistry and Physics of Advanced Materials"

Venue: JNCASR, Bangalore Dates: December 3, 2015

4. Research Conference on Chemical Frontiers, CF-2015

Organized jointly with IIT-Mumbai

Venue: Hotel Majorda, Goa Dates: August 15-18, 2015

5. Frontiers in Advanced Materials, FAM-2015

Organized jointly with IISc Venue: IISc, Bangalore

Dates: June 15-18, 2015

6. International Workshop on Advanced Materials (IWAM 2015)

Organized jointly with Ras-Al Khaimah Centre for Advanced Materials

Venue: Ras-Al Khaimah Dates: February 22-24, 2015

7. A School on Materials and Processes for Applications in Energy and Environment

Organized jointly by University College London and KIST

Venue: JNCASR, Bangalore Dates: January 15-18, 2015

# Sheikh Saqr Laboratory

The International Centre for Materials Science had established a close collaboration with the Ras Al Khaima Centre for Advanced Scientific Research (RAK-CAM) in 2007. The ties were further strengthened by the signing of a Memorandum of Understanding in December 2011, to establish the Sheikh Saqr Laboratory at the ICMS of JNCASR, Bangalore. The Sheikh Saqr Laboratory in the New CCMS building was inaugurated by His Highness Sheikh Saud Bin Saqr Al Qasimi in 2013.

SSL infrastructure and research facility have grown steadily since 2013. The SSL and ICMS research facilities have jointly fulfilled the objectives as the country's leading research-initative. The New CCMS building and the SSL laboratories won the NDTV - Design and Architecture Award under the Institutional Architecture Design of the Year for Education-2014.

The Sheikh Saqr Laboratory is headed by Prof. C. N. R. Rao, Director, ICMS. Professor Anthony K. Cheetham, Chairman of RAK-CAM's Scientific Advisory Board, will hold the title Sheikh Saqr Distinguished Visiting Professor and the Faculty of ICMS and others working in materials science at JNCASR are associated with SSL. This grant also supports Research Associates, Technical Assistants and R&D Assistants.



Fellowships awarded to faculty and students:

- Prof. Srikant Sastry and Prof. Chandrabhas Narayana were awarded Sheikh Saqr RAK CAM Senior Fellowships
- Dr. Rajesh Ganapathy and Dr. Ranjani Viswanatha were awarded Sheik Saqr Career Award Fellowships
- Sheikh Saqr Student Fellowships were given to Mr. K. Gopalakrishnan, Mr. S. R. Lingampalli, Ms. Sunita Dey, and Mr. Uttam Gupta.

# **Research Progress**

Prof. C.N.R. Rao has initiated two major programmes on energy research: one related to artificial photosynthesis involving photocatalytic oxidation of water by nanoparticles of Mn and Co oxides and the other on photocatalytic H<sub>2</sub> generation by hybrid nanostructures by using the Z-scheme, Synthesis, characterization and properties of anions substituted metal oxides where in oxygen is replaced by nitrogen and fluorine were investigated.

Prof. S.M. Shivaprasad continued to pursue the interesting observations made in the growth of Gallium and Indium Nitrides nanostructures. The research findings have shown the mechanism of bond formation in the gallium nanowall network. By uniformly adsorbing Ag nanoparticles on these self-organized nanowalls with a large surface area this morphology was used as a substrate for Surface Enhanced Raman Spectroscopy for biomolecular detection with very high sensitivity and low detection limits. The unprecedentedly high mobility of electrons in the nanowall configuration is observed to be originating from a 2D electron gas formation at the wedge shaped tips of the nanowalls as determined by magnetoresistance and FET measurements. Calculations were performed to see the morphological origin of the 2DEG that shows this unprecedented mobility. Ultrahigh resolution TEM studies have shown the defect free nature of the tops of the nanowalls and the inter-wall mis-orientation that has led to the mosaicity of the network. The research group was successful in spontaneously forming InGaN nanorods on Si(111) surface with varying band-gaps and chemical phase separations and have related them to the band-edge emission of these thin films.

Dr. Sridhar Rajaram developed a clear understanding of the charge transfer dynamics in twisted perylene solar cells. The nature of phase segregation in blends of polymer and twisted perylene was studied using a ferroelectric matrix. Using these input the efficiencies of perylene containing cells were further pushed. In the area of catalysis, research findings have shown that sodium cations can be used to control the conformation of organo –catalysts. The structure of the sodium bound urea catalyst was studied using Raman spectroscopy. Additionally, the mechanism of the cyanide free synthesis of  $\alpha$ -amino esters was studied. Currently, work is in progress on developing novel catalysts based on mechanistic studies.

Dr. Ranjani Viswanatha has worked on doping of magnetic ions into CdS nanocrystals. Spintronics is a new upcoming area of research taken up by Dr. Viswanatha which has various applications. The most preferred material for these applications are semiconductors with a small percentage of magnetic dopants and are known as dilute magnetic semiconductors. However, these materials are extremely non-trivial to synthesize even in the bulk regime. In addition, uniformly doping magnetic impurities in semiconductor quantum dots has been the bottleneck for their implementation in devices even though they have been shown to have distinct advantages for applications compared to their undoped counterparts. Diffusion of dopants or impurities in host nanocrystals out of the host has posed a serious threat to the efficient synthesis of doped nanocrystals. Uniform doping, specifically for magnetic impurities is crucial and is predicted to show room temperature ferromagnetism. The research was undertaken toward the synthesis of uniformly doped semiconductor nanocrystals with the constructive use of diffusion of dopants out of the nanocrystal with a wide range of dopants like Mn, Fe, Co, and Ni. Some of the extremely important and promising magnetic, optical and magneto-optical responses were compared to earlier materials in her further research.

Dr. Rajesh Ganapathy's Soft Matter group primarily focused on elucidating the various aspects of the glass transition phenomena. In a work that appeared in Phys. Rev. Lett, it was reported that the breakdown of the Stokes-Einstein relation in colloidal glasses coincides with the change in shape of cooperatively rearranging regions. In a study that appeared in Nature Physics, the first experiments reported shown conclusively of a growing static length scale on approaching the colloidal glass transition. This study also allowed the research group to discern between competing mechanisms of glass formation.

Research in this group is currently focusing on controlling colloidal self-assembly using templated surfaces. Building on their previous results the group also looked into various aspects of the glass transition phenomenology. Experiments were initiated in the direction that address memory effects in amorphous solids subjected to oscillatory shear.

Following are the members of ICMS:

#### Director

C.N.R. Rao F.R.S., Hon. F.R.S.C., Hon. F. Inst. P.,

#### **Professor**

S. M. Shivaprasad (jointly with CPMU) Ph.D.

#### **Associate Professors**

Ranjan Datta Ph.D.
Rajesh Ganapathy Ph.D.
Sridhar Rajaram Ph.D.

#### **Faculty Fellow**

Ranjani Viswanatha Ph.D.

# **Honorary Faculty**

A. K. Sood, IISc. F. A. Sc., F. N. A., F. T. W. A. S. U. Ramamurty, IISc Ph.D. (Brown Univ.),

# Sr. Research Officer

Jay Ghatak

## **ICMS Incharge Co-ordinator**

Aruna V. Mahendarkar

## Research Associates

Dr. A Muthuvinayagam, Dr. Loukya Chowdary, Dr. Magesh G.

#### **Research Associate (Provisional)**

K. Manjunath

#### **Technical Assistant (Inst)**

Mahesh J.I.

#### Diploma Students (PGDMS)

Danish Shamoon, Rajesh S., Vidyanshu Mishra

#### **R&D** Assistants

Sachin B M, Gururaj Hosamani

#### **Junior Lab Assistant**

Mune Gowda H.



# **Visiting Scientists**

Dr. Ritu Kataky, Dr. Kurshed A. Shah

# **Visiting Student**

Manjodh Kaur

# **Technical Assistants**

Shivakumar K. M., Prajwal D. J.

# **Technical Assistant Trainee**

Jagadish T.

# THEMATIC UNIT OF EXCELLENCE ON COMPUTATIONAL MATERIALS SCIENCE (TUE-CMS)

#### Research Activities

Much progress has been achieved in the modelling of gas adsorption in porous solids. These have been studied using a variety of electronic structure and classical methods. Similarly considerable progress has been made in modelling supramolecular assemblies in non-polar solvents. Coarse grain models have been developed. The effect of electric field on the nature of the helical handedness has been investigated using atomistic MD simulations

The conditions under which small metal nanoclusters oxidize or get reduced has been studied. A new way of making topological insulators was found. The properties of water on graphene oxide have studied. Host-guest interactions was shown that can cause cavities to be formed in the host only in the presence of the guest.

Simulations and analysis of fragility in glass forming liquids and the role of the temperature (or density) variation of configurational entropy and the high temperature activation energy model potentials have been carried out extensively. A new demonstration of the relationship between the breakdown of the Stokes Einstein relation and a growing dynamical length in liquids. An interplay of structure and friction in jamming is proposed and studied. Yielding transition is found to be closely related to a sharp transition occurring between the non-diffusive and diffusive states under oscillatory deformation. Memory effects in glasses have been investigated.

A superconducting ring with putting electric field flux was studied and found that beyond a certain flux, the superconducting state breaks down and the system becomes a normal metal.

The catalytic processes was investigated by which HCOOH can be changed to water and carbon dioxide.

The microscopic origin of transport anisotropy in black phosphorene systems was studied.

Calculations on various donor acceptor macro cycles was carried out, which can do sequence specific tripeptide recognitions.

A detailed mechanism of catalytic hydrogenation of Carbonyl compounds using Frustrated Lewis Pair was derived.

Explanations were presented on (a) the electron-hole asymmetry evident in phosphorene-based field effect transistors, (b) high electrochemical activity of N-rich BCN in hydrogen evolution reaction, (c) structural nuances and associated properties of 2-dimensional transition metal chalcogenides and (d) how deformation mechanism of nano-scale hcp metals involves multi-scale hyper-elasticity.

Prediction were made of (a) 2-D form of NbN that has the potential for application in conversion of solar energy into electrical and chemical (Hydrogen) forms, (b) 2-dimensional half-metallic magnet based on vanadium porphyrin, and (c) use of 2-D GaS for solar splitting of water.

Using Myoglobin as a prototypical system for protein-solvent interactions, studies were undertaken to know how the solvent influences the protein. Research observations were: water drives the collapse of myoglobin, and the functional contacts which affect the release of CO from myoglobin.

#### **Meetings**

• Discussion meeting on water and aqueous solutions. Organizer: Prof. Srikanth Sastry. January 9-10, 2015.



· School on 'Materials and Processes for Applications in Energy and Environment'. Organizers: **Prof. Umesh V. Waghmare along with** Prof. Richard Catlow (UC, London) and Prof. S-C Lee (IKST). January 15-17, 2015.

## Seminars/Workshops

- Seminar titled "The Role of Frustration in Electron Transfer Reactions Confined within Layered Manganese Dioxides" by Dr. Richard Charles Remsing on April 6, 2016. He is a visitor to TUE-CMS. During his stay at JNC he has planned to work with research groups in TUE-CMS, deliver lectures and conduct hands-on tutorials.
- 2) Discussion meeting on glass formers and glasses, April 29-30, 2016, organized by Prof. Srikanth Sastry.

# **Equipment and Lab facility**

A new 110 TFlops cluster, named 'Mallige' was installed on May 2015, it has been listed at the 11<sup>th</sup> position, in the top Super computers in India List December 2015. In addition to this new cluster, users of TUE-CMS are running jobs on the following three older clusters:

- 4 Tera Flops (7 years old) High Performance Cluster (HPC) named "Sampige"
- · 6.5 Tera Flops (4 years old) HPC named 'Booruga'.
- 10.6 Tera Flops (1.5 years old) HPC named 'Taavare' procured and set up under the current TUE-CMS project.

# **TUE-CMS Visitors Programme**

- 1. Ms. Atreyee Banerjee, Ph. D. Student, NCL, Pune, Visiting Student, with Prof. Sastry, from March 26, 2015 to April 10, 2015. Area of research interest: Dynamics of supercooled liquids.
- 2. Dr. Madhavendra Tripathi, Guru Ghasidas Vishwavidyalaya, Bilaspur, Visiting Scientist with Prof. Waghmare, June 4 26, 2015. Area of research interest: Computational Materials Science.
- 3. Dr. Maben Rabi, Indian Institute of Technology Mandi, Visiting Scientist with Prof. Waghmare, December 14 24, 2015. Area of research interest: Control theory, Geometric phases.
- 4. Ms. Sinthika Selvaraj, Junior Research Fellow, SRM Research Institute, SRM University, Chennai, February 7 16, 2016, Area of research interest: Simulations of Catalyst Materials.
- 5. Dr. Henu Sharma, University of Liege (Belgium), Visiting Scientist with Prof. Umesh V. Waghmare, March 1- May 31, 2016. Area of research interest: First-principles calculations, Biophysics, Material science, Oxides.
- 6. Dr. Richard Charles Remsing, Institute for Computational Molecular Science, Temple University, Philadelphia, USA. He received the APS-IUSSTF Travel Fellowship to spend a month in India. He is visiting JNCASR (primarily), IMSc-Chennai & IIT-D. Stays at JNCASR during March 31 April 10 and April 14 April 30, 2016.

Following are the members of TUE-CMS:

#### Coordinator

Prof. Balasubramanian Sundaram FASc

#### Members

Prof Shobhana Narasimhan FNASc

Prof Srikanth Sastry FNASc, FASc
Prof Swapan Pati FNASc, FASc
Prof Umesh Waghmare FNASc, FASc FNA

Dr Meher K Prakash

#### **Associate Members**

Prof. Amalendu Chandra, IIT Kanpur

Prof. Sanjoy Bandyopadhyay, IIT Kharagpur

Prof. Prabal K. Maiti IISc, Bangalore

Prof. S. Yashonath IISc, Bangalore

Prof. Tanusri Saha-Dasgupta, S.N. Bose National Centre for Basic Sciences, Kolkata

Prof. Lavanya M. Ramaniah, Bhabha Atomic Research Centre, Mumbai

Prof. P.B. Sunil Kumar, IIT Madras, Chennai

Prof. K.P.N. Murthy, Indira Gandhi Centre for Atomic Research, Kalpakkam

Prof. Surajit Sengupta, S.N. Bose National Centre for Basic Sciences, Kolkata

Prof. Gautam Menon, Institute of Mathematical Sciences, Chennai

Prof. B. Jayaram, IIT Delhi

Prof. Rajendra Prasad, IIT Kanpur

Prof. Dilip G. Kanhere, University of Pune

Prof. G.P. Das, Indian Association for the Cultivation of Science, Kolkata

Prof. Ganapathy Ayappa, IISc, Bangalore

Prof. T.A. Abinandanan, IISc, Bangalore

Prof. Indra Dasgupta, Indian Association for the Cultivation of Science, Kolkata

Prof. Dilip Angom, Physics Research Laboratory, Ahmedabad

Prof. Satyavani Vemparala, Institute of Mathematical Sciences, Chennai

Prof. Indira Ghosh, University of Pune

#### **Visiting Scientists**

Dr. Rick C Remsing, Dr. Maben Rabi, Dr. Henu Sharma

#### **Visiting Student**

Sinthika Selvaraj

# **Programme Assistant**

Venkatesh K.

#### Staff

Basavaraj T., Vijay Amirtharaj A., Ananda Raman A.



# THEMATIC UNIT OF EXCELLENCE IN NANOCHEMISTRY (TUE-NANO)

# **Research Progress**

New synthetic strategies for nanomaterials and investigating properties leading to applications are the two important aspects, currently pursued in the Unit. The synthesized nanomaterials include size and shape controlled metal and semiconductor nanocrystals, functionalized carbon nanotubes, graphene, and its derivatives as well as 2D analogues, metal and semiconductor nanowires, nanocomposites, semiconductor wall-like structures, organic as well as biomaterials.

Various wet chemical routes were employed for the synthesis of pristine and doped semiconductor Nanocrystals. Their size-dependent electronic and optical behavior were investigated in detail. Nanoparticles of several oxides, chalcogenides, nitrides and carbides have also been synthesized. Porous nanomaterials and metal/metal oxide nanoparticles have been synthesized which are being used in catalytic reactions such as  $\mathrm{NO_x}$  removal, methane conversion and selective oxidation of hydrocarbons. A new class of porous metal-organic framework solids is being examined for their potential applications in gas storage, separation, and catalysis; they also possess interesting optical and magnetic properties. Other unique materials being investigated were graphene and functionalised graphene. Inorganic graphene analogues such as metal sulfides and BCN have also been synthesized and well characterized. Properties of some of these materials were investigated in devices, such as supercapacitor, field emitter, and radiation detectors. Various photocatalytic nanocomposites have been made and demonstrated to have high activity in water splitting.

Surface physics at sub-monolayer coverage and molecular beam epitaxy of thicker films have been combined to produce epitaxial 2D films and nanostructures of III-nitrides. The formed nanostructures were well characterized using sophisticated characterization tools such as RHEED, Ellipsometry, XPS, LEED, Photoluminescence, High Resolution XRD, etc. A highlight of this study was GaN based nanowall network structure, which exhibited photoluminescence confined to voids between the walls. Many careful measurements were carried out including cathode-luminescence and high resolution electron microscopy. Solution processable organic semiconductors provide a cost effective alternative mainly due to the reduction in processing costs. In order to realize the promise of low cost electronics, the performance of organic materials in electronic devices has to be improved. In this direction, the morphology of the materials was controlled using synthetic and processing strategies. For example, such optimization has provided a pathway for producing perylene based solar cells with good efficiencies. In addition, there have been activities related to nanomaterials for intracellular drug delivery suporamolecular nanofibres and soft materials.

Transparent conductors are ubiquitous among optoelectronic devices. As alternate to ITO, new generation transparent conductor in the form of highly interconnected metal (Au, Ag, Cu etc.) wire networks was developed, invisible to the naked eye, on common substrates such as glass. Unlike the conventional method of dropping nanowires on a substrate, these conducting electrodes (TCEs) are produced employing a newly developed recipe termed as "crackle lithography". The TCEs thus formed exhibit optoelectronic properties that are superior in many ways, to those of conventional ITO films and other alternate materials. The performance characteristics of the TCEs as well as of devices- solar cells and touchscreens, electrochromic devices fabricated using the TCEs, have been measured. Many non-optoelectronic devices related to transparent electronics such as transparent capacitors, transparent heaters, and strain sensors have also been fabricated.

ANNUAL REPORT 2015-16

# Following are the members of TUE-Nanochemistry:

# Faculty

Prof. C.N.R. Rao

Prof. G.U. Kulkarni

Prof. A. Sundaresan

Prof. K.S. Narayan

Prof. S.M. Shivaprasad

Prof. M. Eswaramoorthy

Dr. Rajesh Ganapathy

Dr. Subi Jacob George

Dr. T. Govindaraju

Dr. Jayanta Haldar

Dr. Tapas Kumar Maji

Dr. Sridhar Rajaram

Dr. Ranjan Datta

Dr. Ranjani Viswanatha

Dr. Sebastian C. Peter

# **Technical Assistants**

N. R. Selvi, Govindan Kutty



# CSIR CENTRE OF EXCELLENCE IN CHEMISTRY (CSIR-COE)

In January 1991, the CSIR established this person-based Centre of Excellence in Chemistry. The Centre works on various aspects of solid state and materials chemistry. The main activities of this CSIR-Centre deal with the following aspects:

Graphene is one of the main areas of research in this laboratory. Synthesis of two to four-layer graphene was carried out by arc-discharge of graphite in a hydrogen atmosphere as well as with other conditions. Besides providing clean graphene surfaces, this method allows for doping with boron and nitrogen.

Inorganic analogues of graphene constitute an important area of research. Various chemical methods have been developed for the synthesis of layered transition metal dichalcogendes which includes MoS<sub>2</sub>, WS<sub>2</sub>, MoSe<sub>2</sub>, WSe<sub>2</sub>, NbS<sub>2</sub> and NbSe<sub>2</sub>. Their applications in IR detectors, gas sensors, composites with polymers for mechanical properties and electrical properties, magnetic properties, and hydro-desulphurization (HDS) catalysis have been studied. Micromechanical cleavage method has been used for obtaining the single-layers of MoS<sub>2</sub>, GaS and GaSe and studied their applications in transistors, detectors and sensors. Fictionalization of MoS<sub>2</sub> nanosheets and MoS<sub>2</sub> covalently bonded to nanosheets of other materials are being pursued.

High Surface area borocarboniitrides were synthesized from low cost starting materials like urea, boric acid and activated charcoal. Graphene-like BxCyNz samples exhibit surface area in the range 1500-1900 m2/g, with large uptakes values of  $CO_2$  and shows good performance characteristics as supercapacitor electrodes and as ORR catalysts. Several other aspects of borocarbonitrides are being examined.

Photocatalytic water splitting using powder catalyst dispersed in water by simply shining light is one of the most energy effective and easiest ways to obtain  $H_2$  and  $O_2$ . Spinel based photocatalysts have been used which contained "Mn4O4 cubane" like structure similar to that found in chlorophyll for oxidation water. It was found that nanoparticles of Co, oxides like the spinel  $\text{Li}_2\text{Co}_2\text{O}_4$  and the perovskite  $\text{LaCoO}_3$  shows oxygen evolution in solution containing Ru(bpy)32+. Amongst the manganese oxides studies, Mn2O3 with the bixbyite structure and  $\text{LaMnO}_3$  with the perovskite structure containing Mn3+(t2g3 eg1) ions show high catalytic activity. Generation of hydrogen by using semiconductor heterostructures and dyes is being investigated. Thermochemical decomposition of  $H_2\text{O}$  by perovskite oxide is another area of active exploration.

Aliovalent anion substitution in metal oxides and sulfides causes major changes in electronic properties and structure. Several oxides including ZnO and  $TiO_2$  substituted by N and F have been investigated. P, Cl substituted CdS and ZnS are being examined. Analogues of ZnO and Cds such as  $Zn_2NF$  and  $Cd_4P_2Cl_3$  are been investigated.

Following are the members of this Centre:

#### **Linus Pauling Research Professor and Chair**

C N R Rao, FRS, FASc, FNA, FTWAS, Hon FRSC, Hon F Inst P

#### Glass Blower (Temporary)

Nandha Kishore

# Office Staff

Victor Sathish D.G. (Lab Helper)

# **COMPUTER LABORATORY (CompLab)**

**Network upgradation:** The existing network in JNCASR campus is upgraded to high speed Gigabit switches along with optical fiber cables which give high speed Local Area Network (LAN) i.e., up to 10 Gbps Intranet connectivity. Internet bandwidth is increased from 300 Mbps to 330 Mbps with a combination of service providers, i.e., 100 Mbps from National Knowledge Network (NKN), 170 Mbps from Aircel and 80 Mbps of Radio Frequency with enhanced Internet bandwidth, each network user is given 2.5 Mbps Internet connectivity throughout the campus.

**Central Storage facility:** A new storage device was added with 10 TB of storage capacity and Veeam deduplication software was installed to meet additional storage requirement.

**Webmail migration:** The network edition of commercial ZIMBRA mail server was migrated to the open source version of the same.

**Secured and Enhanced Wi-Fi:** The high speed wireless network was installed with 802.11 b/g/n/ac on the Campus. Along with this, 70 instant wireless access points were made available across the campus to provide wide-spread network accessibility. Each access point is made capable of giving 350 Mbps to 500 Mbps network connectivity with 802.11 b/g/n/ac. Campus Wi-Fi is also configured with high-end security modules. Wi-Fi users and visitors are authenticated via the centralized LDAP and CPPM Server.

**Enhanced Network Management system:** The network management system was set up to ensure security and redundancy of servers and other interconnecting devices like core switch, firewall etc. All critical network components were placed on active-active redundancy mode. This will enhance the network performance and will provide continuous network connectivity on the campus.

Following are the members of CompLab:

#### Head, CompLab

Dr. Santosh Ansumali, Ph D

# Consultant

Avinash, Udhya Kumar

#### Trainee

Atul Kumar

# **Onsite Engineers**

Vikas Mohan Bajpai, Rajeev Ranjan, Sudheer Kumar



# **LIBRARY**

The Library has a collection of over 9117 books and access to over 5000 scientific journals. Journal articles were procured on request under document delivery service from CSIR and DST Institutions across the country and also from other neighbouring libraries within the city. It is equipped with network scanners and copiers, Wi-Fi and Desktop PCs for browsing online journals and library catalogue.

#### **Overview of Collection**

| Books   |                           |  |  |  |
|---|---------------------------|--|--|--|
| Books procured during 2015-16   | 91                        |  |  |  |
| Total books in collection   | 9,117                     |  |  |  |
| Journals  |                           |  |  |  |
| Online journals subscribed  | 166                       |  |  |  |
| Print journals subscribed   | 6                         |  |  |  |
| Total Journals subscribed (Online + Print)  | 172                       |  |  |  |
| Abstracting and Indexing database (Web of Science) – from National Knowledge Resource Consortium (NKRC) | Web of Science, SciFinder |  |  |  |
| Total online journals in collection (subscription + consortium resources)                               | 5000+                     |  |  |  |

#### **Books Acquisition**

In the financial year 2015-16, 91 books worth Rs. 3,42,770.00 were procured based on the recommendations of faculty members.

#### **Journal Subscription and Consortium Resources**

Total amount spent for the renewal of print and online journals for the year 2015-16 is Rs. 66,56,938.00.

#### **Document Delivery Service (DDS)**

Journal articles on request from faculty and students were procured from libraries across the country and abroad under Document Delivery Service. Total 173 article requests were fulfilled through inter-library cooperation.

Following are the library staff members:

# Sr Library-cum-Information Officer

Nabonita Guha

#### Sr Library cum Information Assistants (Gr.I)

Nandakumari E., Nagesh Hadimani

# Library cum Information Assistant

Senthil Kumar N.

# **Library Trainee**

Poornima Hosamani

# Helper

Rajeeva J.



# **ENDOWED RESEARCH PROFESSORS**

### **Linus Pauling Research Professor**

Prof. C.N.R. Rao

FRS, DSc, FASc, FNA, FRS,

Jawaharlal Nehru Centre for

Advanced Scientific Research, Bangalore

(Term: Life time)

FTWAS, HonFRSC

#### D S Kothari Chair

Prof. M.M. Sharma

FRS, FASc, FNA

Emeritus Professor of Eminence, Mumbai University, Mumbai (Term: 30/11/2014 to 30/11/2017)

#### **Hindustan Lever Research Professor**

Prof. H. Ila

Honorary Professor, Jawaharlal Nehru Centre for Advanced Scientific Research, Bangalore (Term: 01/01/2015 to 31/12/2016)

# **ACADEMIC PROGRAMMES**

### **ACADEMIC ACTIVITIES**

At JNCASR, research is carried out in seven Units: Chemistry and Physics of Materials Unit (CPMU), Evolutionary and Organismal Biology Unit (EOBU), Engineering Mechanics Unit (EMU), Molecular Biology and Genetics Unit (MBGU), New Chemistry Unit (NCU), Neuroscience Unit (NSU) and Theoretical Sciences Unit (TSU). The research undertaken is inter-disciplinary in nature.

The Centre offers Ph. D., Integrated Ph. D., M.S. (Research) and M.S. Engg. degree programmes in Science and Engineering. Students are admitted to the Units mentioned above. The minimum academic qualification required to apply for the M.S./Ph.D. programmes of the Centre is M.Sc./B.E./B.Tech./M.E./M.Tech./MBBS degree/s. Candidates applying for M.S./Ph.D. programmes should have at least 50% in their highest University examination, and should also have qualified in GATE/UGC-CSIR-JRF/ICMR-JRF/DBT-JRF/JEST/equivalent examinations. Candidates applying for Integrated Ph.D. Programme of the Centre should have at least 55% marks in their Bachelor's degree in any area of Science or Statistics.

The Centre selects candidates on the basis of their academic record, performance in GATE/UGC-CSIR-JRF/ICMR-JRF/DBT-JRF/JEST/equivalent examination(s), recommendations from referees and performance in the interview. The selected candidates are offered course work, provided with research facilities for research and on successful completion offered with the degree.

#### (a) Research Admissions

During the August admissions of 2015-16, 63 students joined, and during the mid-year admissions of January 2015-16, 8 students joined JNCASR under different degree programmes. The current student strength at JNCASR is 305. The advertisement for the regular admission to the Integrated Ph.D., Ph.D. and M.S. programmes 2016-17 session was released in all the prominent national and regional newspapers and announced on our web site.

#### (b) Degrees Awarded

The Centre is a Deemed University, and awards Ph.D. and M.S. degrees. Following are the students were awarded degrees under various degree programmes during April 2015- March 2016:

Ph.D. Degree

| Sl. No. | Name of the research scholar     | Sl. No. | Name of the research scholar |
|---------|----------------------------------|---------|------------------------------|
| 1.      | Priya M P                        | 2.      | Laxmi Shankar Rai            |
| 3.      | Satish Shetty                    | 4.      | Sourav Roy                   |
| 5.      | Garima Verma                     | 6.      | Senapati Parijat Ramesh      |
| 7.      | Satyaprasad Premswarup Senanayak | 8.      | Sanjeev Kumar                |
| 9.      | Khadilkar Rohan Jayant           | 10.     | Anjali Verma                 |
| 11.     | B V V S Pawan Kumar              | 12.     | Akhade Vijay Suresh          |
| 13.     | Nikhil Gupta                     | 14.     | Piyush Kumar Chaturbedy      |
| 15.     | Kirthana M V                     | 16.     | Ravichandran S               |



| Sl. No. | Name of the research scholar | Sl. No. | Name of the research scholar |
|---------|------------------------------|---------|------------------------------|
| 17.     | Rajdeep Singh Payal          | 18.     | Gayatri Kumari               |
| 19.     | Malleswara Rao Tangi         | 20.     | Shiwani Singh                |
| 21.     | K D Mallikarjuna Rao         | 22.     | Bhawani N                    |
| 23.     | Ulman Kanchan Ajit           | 24.     | Sarada S                     |
| 25.     | Ritesh Haldar                | 26.     | P K Raju Pedabaliyarasimhuni |
| 27.     | Sananda Biswas               | 28.     | Saikishan Suryanarayanan     |
| 29.     | Gautam Chatterjee            |         |                              |

# M.S.(Engg.) Degree

| Sl. No. | . Name of the research scholar |  |
|---------|--------------------------------|--|
| 1       | Kanwar Nain Singh              |  |
| 2       | Vicky Kumar Verma              |  |
| 3       | Anand Kumar Roy                |  |

# Master of Science degrees in Integrated Ph.D. Programme

| Master of Science (M.S.) in Materials Science |                      | · · · · · · · · · · · · · · · · · · · |                              |
|---|----------------------|---------------------------------------|------------------------------|
| Sl. Name of the No. research scholar          |                      | Name of the research scholar          | Name of the research scholar |
| 1   | Shantanu Aggarwal    | Abhilash Lakshman                     | Ananya Banik                 |
| 2   | Shivakumar D T       | Manan Gupta                           | Ananya Mishra                |
| 3   | Sohini Bhattacharyya | Payel Ganguly                         | Kushagra Gahlot              |
| 4   | Vikas Garg           | Meenakshi P                           | Promit Ray                   |
| 5   |                      | Saloni Sinha                          | Rajkumar Jana                |
| 6   |                      | Somya Bats                            |                              |
| 7   |                      | Debanjan Mukherjee                    |                              |
| 8   |                      | Arpita A Suryavanshi                  |                              |

| Postgraduate Diploma in<br>Materials Science |                    | Postgraduate Diploma in Science Education |
|--|--------------------|---|
| Sl. No. Name                                 |                    | Name                                      |
| 1  | Harish Kumar Singh | Rashmi Vinayak Savant                     |
| 2  | Anjali Devi Das    |   |
| 3  | Shashwat Anand     |   |

#### (c) Student Awards

- Dr. B.V.V.S Pavan Kumar was the recipient of the Best thesis award under Physical Sciences category for the year 2014-15.
- Dr. Khadilkar Rohan Jayant was the recipient of the Best thesis award under Biological Sciences category for the year 2014-15.
- Dr. Saikishan Suryanarayanan received the Roddam Family Award for the Best Ph D thesis in Engineering Mechanics
- · Mr. Kanwar Nain Singh received the Roddam Family Award for the Best M.S. (Engg.) thesis in Engineering Mechanics.

#### (d) Short-term Academic Programmes

The following students have joined the Centre's Postgraduate Diploma programme in Materials Science (PGDMS):

| Danish Shamoon – under Prof S M Shivaprasad             |
|---|
| Rajesh S – under Prof. C N R Rao and Dr Kanishka Biswas |
| Vidyanshu Mishra – under Dr Sebastian C Peter           |

The students are presently undergoing course work and will be completing their course requirements by July 2016. On successful completion of their course requirements, they will be awarded a Postgraduate Diploma of the Centre.

The advertisement for the Postgraduate Diploma in Materials Science and Postgraduate Diploma in Science Education will be released during May 2016.



# **DISCUSSION MEETINGS**

- 1. 19<sup>th</sup> DST Programme Advisory Committee (PAC) Meeting, May 20, 2015.
- 2. Frontiers in Materials Science, JNCASR & SSCU (IISC), June 15-18, 2015.
- 3. Chemical Frontiers 2015, co-ordinated by Prof R Murugavel, IIT-Bombay, August 15-18, 2015.
- 4. Programme on Mathematical Biology, co-ordinated by Dr Kavita Jain, September 7-11, 2015.
- 5. Indian Peptide Society Symposium (IPS-2015), co-ordinated by Dr T Govindaraju, September 24-25, 2015.
- 6. Chemistry of Materials, co-ordinated by Prof. Subi J George, October 2-4, 2015.
- 7. JNCASR-FCBS Workshop for Chemistry Students and Teachers, co-ordinated by Prof M V George, NIIST, Trivandrum, October 15-17, 2015.
- 8. MCB75: From Molecules to Organisms, co-ordinated by Prof Umesh Varshney, IISc, December 11-14, 2015.
- 9. Emergent Phenomena in Soft and Active Matter: Variations on the Coffee Ring Effect: Shape Dependent Capillary Interactions, co-ordinated by Prof. Arjun Yodh, University of Pennsylvania, USA, January 05, 2016.
- 10. Two days meeting on Organismal Biology, co-ordinated by Prof. Vijay Kumar Sharma, Evolutionary and Organismal Biology Unit, February 4-5, 2016.

# **ENDOWMENT LECTURES**

A V Rama Rao Foundation Lectures in Chemistry: What can be learnt from the fluorescence behaviour of molecular systems in room temperature ionic liquids?, Prof. Anunay Samanta, School of Chemistry, University of Hyderabad, Hyderabad; Prize Lecture: Functional organic molecules for biological application, Dr. D. Ramaiah, Director, CSIR-North East Institute of Science & Technology, Jorhat, Assam, May 25, 2015.

Fifth Annual Materials Lecture: Prof. A. K. Sood, Department of Physics, IISc Bangalore, June 12, 2015.

**Prof V Ramalingaswami Lecture**: A new fabric for the Biological Sciences in the 21st Century: The shifting geography and language of biology, Prof. Satyajit Mayor, Director, National Centre for Biological Sciences and inSTEM, Bangalore, July 27, 2015.

**Prof C N R Rao Oration Award Lecture**: Theoretical Prediction of Novel Structures and Phenomena in Solids: Basic Science behind Modern Technologies, Prof. Umesh Waghmare, TSU, JNCASR, August 04, 2015.

**Darwin Lecture 2015:** How predictable is evolution?, Prof. Joachim Krug, Institute of Theoretical Physics University of Cologne, September 15, 2015.

**DAE-Raja Ramanna Lectures in Physics:** Symmetries and the birth of the universe, Prof. Sandip Trivedi, Director, TIFR Mumbai. **Prize Lecture**: Materials modelling from first-principles electronic structure calculations, Prof. Tanusri Saha-Dasgupta, Dep of Condensed Matter Physics and Materials, Sciences, S N Bose National Centre for Basic Sciences, Kolkata, 24 September 2015.

ISRO Satish Dhawan Lecture: Indian Agriculture: Harvest of Hope, Dr. S. Ayyappan, Director General,

Indian Council of Agricultural Research, November 2, 2015.

The fifth Annual Sheik Saqr Materials Lecture: Prof. Andrew I. Cooper, University of Liverpool, UK, December 5, 2015.

**The Eighth International Materials Lecture:** Prof. Anthony K. Cheetham, FRS, University of Cambridge, December 10, 2015.

**Darwin Lecture** (5th in the Series): Why is there so much genetic variation?, Prof. Nick Barton, Institute of Science and Technology Austria, January 25, 2016.

**Prof. M. K. Chandrashekaran Memorial Lecture:** M.K. Chandrasekharan: development of his legacy as time goes by, Prof. David Lloyd, Cardiff School of Biosciences, University of Cardiff, UK, February 05, 2016.

**6**<sup>th</sup>**Annual Chemistry Lecture:** Molecular Design of Cellular Transporters, Prof. Santanu Bhattacharya, Indian Association for the Cultivation of Science (IACS), Kolkata, February 12, 2016.

**ISRO Satish Dhawan Lecture** (Fifteenth in the series): Lessons from Information Technology Industry and a Research Agenda, Shri. Kris Gopalakrishnan, Co-founder, and former CEO, MD of Infosys, February 24, 2016.

# SPECIAL LECTURE

Surface Nanobubbles and Nanodroplets, Prof. Detlef Lohse, Department of Applied Physics, University of Twente, the Netherlands, December 04, 2015.

# SYMPOSIA / WORKSHOPS / CONFERENCES / WINTER SCHOOL

- 1. ComSol Workshop, organised by COMSOL Inc, May 12, 2015.
- 2. Satellite meeting on 'BioInspiration' organised in London by Royal Society London in celebration of 350th anniversary of first scientific journal "Philosophical Transactions", co-chaired by Dr. T. Govindaraju, NCU, JNCASR, May 27, 2015.
- 3. BD-JNCASR Flow Cytometry Workshop, BD Biosciences, June 08-10, 2015.
- 4. Workshop on Basic Flow Cytometry, convened by Prof Ranga Udaykumar, MBGU, JNCASR, June 17-18, 2015.
- 5. Wellness Workshop on International Yoga Day, in co-ordination with Isha Foundation, Bangalore, June 19, 2015.
- 6. JNCASR-IKST Joint Workshop for promoting collaborative research, convened by Prof. Umesh V. Waghmare, TSU, JNCASR and Dr. Seung Cheol Lee, R&D Director, IKST (Indo-Korea Science and Technology Center), July 21, 2015.
- 7. One-day symposium cum laboratory visits organised for the students of National College, Basawangudi, convened by Prof. Chandrabhas Narayana, CPMU, JNCASR, August 25, 2015.



- 8. Analyzing Indian monsoon rainfall: a time series statistical approach, Dr. Sarita Azad, IIT Mandi, October 08, 2015.
- 9. Conference on Growing Length Scale Phenomena in condensed matter physics, convened by Dr. Subir K. Das, TSU, JNCASR October 8-10, 2015.
- 10. Winter School 2015, December 07-11, 2015.
- 11. TWAS Regional Conference of Young Scientists on Frontier in Scientific Research, December 21 22, 2015.
- 12. Workshop for Teachers, Lecturers and Research Scholars on "100 Years of Chemical Bond", January 29, 2016.

# FLUID DYNAMICS COLLOQUIA

- 1. Mesoscopic Methods in Physics & Biology, Dr. Anuj Chaudhri, Applied Math Department Computational Research Division, Lawrence Berkeley National Lab, Berkeley, USA, April 15, 2015.
- 2. Investigation of some aspects of the structure of turbulent shear flows and flow stability, Dr. Sourabh Suhas Diwan, Flow Control Research Group, Department of Aeronautics, Imperial College London, UK, November 06, 2015.
- 3. Rapid growth of large aggregates by correlated coalescences in turbulent flow, Dr. Jeremie Bec, Laboratoire Lagrange Observatoire de la Côte d'Azur, France, January 11, 2016.
- 4. Nanomechanics of Soft Interfacial Materials, Dr. Prathima Nalam, Department of Civil and Environmental Engineering, University of Illinois, Urbana Champaign, January 12, 2016.
- 5. Many-body hydrodynamic forces and torques between active colloids, Prof. Ronojoy Adhikari, Institute for mathematical sciences, Chennai, January 19, 2016.
- 6. Plastic Events in Soft Glasses, Prof. Roberto Benzi, University of Rome "Tor Vergata", Italy, January 21, 2016.
- 7. Axially homogeneous turbulent convection at high Rayleigh numbers: scaling laws for flux and spectra, Mr. Shashikant Pawar, Department of Mechanical Engineering, Indian Institute of Science (IISc), Bangalore, February 17, 2016.
- 8. Spherical Squirmers models for swimming micro-organisms, Prof. T.J. Pedley, Department of Applied Mathematics and Theoretical Physics, University of Cambridge, UK, February 18, 2016.

# **SEMINARS**

- 1. Experimental investigations on instability in suspension flow, Prof. Anurag Singh, Department of Chemical Engineering, Indian Institute of Technology, Guwahati, April 6, 2015.
- 2. Properties simulation and results of perovskite materials at finite temperatures, Dr. Brajesh Kumar Mani, Postdoctoral Research Associate at the University of South Florida (USF), Tampa, USA, April 13,2015.
- 3. The role of regulatory and accessory proteins of HIV-1 in pathogenesis, Dr Akhil Banerjea, National Institute of Immunology, New Delhi, May 7, 2015.

- 4. Strong Hybridization Effects on the "Hubbard U" and "Hund's Rule" in Strongly Correlated Electron Systems, Dr Subhra Sen Gupta, June 19, 2015.
- 5. Quantum Phases and Phase Transitions in Two-Dimensional Diffusive Metals at Oxide Interfaces, Prof. R. C. Budhani, IIT Kanpur, June 24, 2015.
- 6. Whole Mouse Brain Imaging Using Oblique Plane Tomography, Dr. Arun Narasimhan, Cold Spring Harbor Laboratory, New York, June 29, 2015.
- 7. Modulation of lncRNAs as an anti-cancer therapeutic: MALAT1 as a paradigm, Dr Gayatri Arun, Cold Spring Harbor Laboratory, New York, June 30, 2015.
- 8. Studies of hydrogen generation by semiconductor heterostructures and P, Cl substituted CdS, Mr. Anand Kumar Roy, JNCASR at Sheikh Saud Hall (ICMS Building), July 02, 2015.
- 9. Sizing up worm growth: from organelle to populations, Dr. Sravanti Uppaluri, Princeton University, July 09, 2015.
- 10. LhX2 controls position, specification and maintenance of optic identity, Dr Achira Roy, Centre for integrative brain research, Seattle Children's Research institute, Seattle, Washington, USA, July 23, 2015
- 11. Dynamics of inertial particles in a turbulent flow: Settling and Coalescences, Prof. Smariddhi Sankar Ray, International Center for Theoretical Sciences, Tata Institute of Fundamental Research, TIFR Centre Building, Indian Institute of Science, Bangalore, September 08, 2015.
- 12. Emergent states of quantum matter, Prof. Ross McKenzie, University of Queensland, Brisbane, Australia, October 06, 2015.
- 13. Some surprises and open questions in soft matter, Pof. Steve Granick, Ulsan National Institute of Science and Technology, Ulsan, South Korea, October 07, 2015.
- 14. UV/IR mixing in non-Fermi liquids, Dr Ipsita Mandal, Condensed Matter Theory, Perimeter Institute, Canada, October 15, 2015.
- 15. Disease resistance and tolerance in a natural host-parasite system: Eco-evolutionary drivers and epidemiological implications, Dr Guha Dharmarajan, IISER Kolkata, October 20, 2015.
- 16. Control of Neural Protein Synthesis in Health and Disease, Dr Aditi Bhattacharya, Centre for Brain Development and Repair, inStem, Bangalore, October 29, 2015.
- 17. Dynamic Nuclear polarisation and the paradox of Quantum thermalization, Prof Alberto Rosso, Université Paris-Sud, Orsay, France, November 03, 2015.
- 18. Investigation of some aspects of the structure of turbulent shear flows and flow stability, Dr Sourabh Suhas Diwan, Imperial College London, U K, November 06, 2015.

#### **CPMU Seminars**

- 1. Light- Matter Strong Coupling: A Molecular Perspective, Dr. Jino George, Laboratoire des Nanostructures ISIS, Universite de Strasbourg France, January 07, 2016.
- 2. Penta-graphene New Carbon Allotropes Predicted by Ab-initio Simulations, Prof. Yoshiyuki Kawazoe, New Industry Creation Hatchery Center, Tohoku University, Sendai, Japan, January 11, 2016.
- 3. Nanomagnetism: From materials to medicine and information, Prof. Kannan M. Krishnan, University of Washington, USA, January 11, 2016.
- 4. Probing the 3D (P-T-H) phase diagram of heavy fermion systems, Prof. Daniel Braithwaite, IMAPEC,



Institute for Nanosciences and Cryogenics, France, January 13, 2016.

#### **MBGU Seminars**

- 1. The Viral determinants of HIV pathogenesis, Dr. Vinayaka R. Prasad, Department of Microbiology and Immunology, AECOM, Yeshiva University, USA, November 06, 2015.
- 2. Mathematical Immunology: an introduction, Dr. Carmen Molina-Paris, School of Mathematics, University of Leeds, UK, November 20, 2015.
- 3. How impaired nucleocytoplasmic glycosylation leads to an arm for a leg, Dr. Daniel Mariyappa, College of Life Sciences, University of Dundee, UK, December 22, 2015.
- 4. Mechanically activated Piezo1 ion channels: characterization of the pore domain, and their link to hereditary xerocytosis, Dr. Swetha Murthy, Patapoutian Lab, Department of Molecular & Cellular Neuroscience, The Scripps Research Institute, Howard Hughes Medical Institute, USA, January 08, 2016.
- 5. General cell-cycle lessons from single-cell profiling of mouse embryonic stem cells, Dr. Kedar Natarajan, European Bioinformatics Institute Hinxton, UK, March 10, 2016.
- 6. Understanding CFTR: From Macromolecular Complexes to Personalized Medicine, Dr. A. P. Naren, Cincinnati Children's Hospital Medical Center, Cincinnati, USA, March 15, 2016.
- 7. Dissecting the mechanisms of spindle positioning in animal cell, Dr. Sachin Kotak, Department of Microbiology and Cell Biology (MCB), Indian Institute of Science (IISc), Bangalore, March 31, 2016.

#### **NSU Seminars**

- 1. Gene network based drug discovery for neurological disorders, Dr. Prashant Kumar Srivastava, Division of Brain Sciences, Department of Medicine, Imperial College London, UK, December 04, 2015.
- 2. Synaptic tagging mechanism and the role of Synaptotagmin 3 on learning and memory, Dr. RamachandranBinu, Trans Synaptic Signaling European Neuroscience Institute(ENI), Germany, December 18, 2015.
- 3. Mitochondrial (dys)function in neuromaintenance and neurodegeneration, Dr. Manish Jaiswal, Howard Hughes Medical Institute, Department of Molecular and Human Genetics, Baylor College of Medicine, USA, January04, 2016.
- 4. Novel genetic approaches to explore neural stem cell homeostasis, Dr. Sonal Nagarkar-Jaiswal, Howard Hughes Medical Institute, Department of Molecular and Human Genetics, Baylor College of Medicine, USA, January 05, 2016.
- 5. Glial Cells as Architects of Neural Circuit Assembly and Function in the CNS, Dr. Sandeep Singh, Department of Cell Biology, Duke University Medical Center Durham, the USA, February 18, 2016
- 6. Maturation and electrophysiological properties of human pluripotent stem cell-derived neurons and oligodendrocytes, Dr. DavidWyllie, Centre for Integrative Physiology, University of Edinburgh, UK, March 11, 2016.
- 7. Tales of feigned death and multilevel feedback, Dr. Joby Joseph, Center for Neural and Cognitive Sciences, University of Hyderabad, March 11, 2016.

#### **TSU Seminars**

1. Topology and Transport in Periodically Driven Systems, Dr. Arijit Kundu, Technion, Haifa, Israel,

- November 17, 2015.
- 2. Probing condensed phase dynamics using plasma-driven ultrashort pulses, Dr. Krupa Ramasesha, Combustion Research Facility, Sandia National Laboratories Livermore, USA, December 23, 2015.
- 3. Dots for Everyone, Prof. R. Shankar, Yale University, USA, January 06, 2016.
- 4. Hamiltonian Theory of Fractional Chern Bands, Prof. R. Shankar, Yale University, USA, January 07, 2016.
- 5. From quantum transport to non-equilibrium dynamics: quantum simulations with ultracold atoms, Dr. Bodhaditya Santra, Fachbereich Physik, TU Kaiserslautern, Germany, January 12, 2016.
- 6. Mutations, Immune Checkpoint Therapy and Personalized Medicine, Dr. Gyan Bhanot, Rutgers University, January 13, 2016.
- 7. Solids and fluids at interfaces: Novel simulation techniques, Prof. Jargen Horbach, Institute for Theoretical Physics II, University of Dasseldorf, Germany, January 19, 2016.
- 8. First-principles study of  $V_2O_5$  polymorphs as cathode materials for Mg (and multi-valent) batteries, Mr. Sai Gautam Gopalakrishnan, Department of Materials Science and Engineering, Massachusetts Institute of Technology, February 19, 2016.
- 9. Shear-reversal simulation of dense supercooled melt: rheology, microstructure and puzzles, Dr. A.K. Bhattacharjee, Department of Physics, Indian Institute of Science (IISc), Bangalore, March 29, 2016.

#### **Other Seminars**

- 1. Predicting Self-assembly in NanoMaterials, Prof. Jordi Faraudo, Institut de Ciencia de Materials de Barcelona (ICMAB-CSIC), Spain, February 10, 2016.
- 2. Coping with stress in academia, Prof. Nalini Dwarakanath, CCS, Indian Institute of Science (IISc), Bangalore, February 25, 2016.

# **OTHER PROGRAMMES**

#### Hindi Week

Hindi Week was organised from September 14-23, 2015 in which staff and students have participated enthusiastically on various programmes. A Hindi Workshop on the title "Hindi at International level" by Shri M. G. Savadatti, Dy Director (Retd), Hindi Teaching Scheme, Govt. of India; Hindi Entertainment Programme by RJ Red FM 93.5; Hindi Quiz conducted by Dr. S. M. Mahesh, Sr. Hindi Translator, CAIR, DRDO, Bengaluru; and a scientific Talk in Hindi by Dr. D. D. Oza, Jaipur were the programmes organized. Prof. K. S. Narayan, President In-charge, JNCASR, Dr S N Sinha, Jt Director, Central Translation Bureau, and Mr. A. N. Jayachandra, Sr. A. O., distributed the prizes to the winners and certificates of Prabodh, Praveen and Pragya to the qualifying employees.

#### Hindi Workshop

Two workshops in Hindi were organized on December 18 and March 28, 2016 respectively. The workshops aimed to teach fundamentals while writing and speaking the Hindi language.

#### Vigilance Awareness Week

This was organised from October 26 – 31, 2015. A pledge on vigilance was taken by all Faculty, Students and Staff



of the Centre October 27, 2015. A lecture was delivered by Mr. K. N. Narayanaswamy, Assistant Commissioner of Police, City Special Branch, Bangalore on Preventive Vigilance on October 29, 2015, at 3.30 P.M.

#### LECTURES DELIVERED AT THE ANNUAL FACULTY MEETING

Annual Faculty Meeting was held on November 13 and an In-House Symposium on November 14, 2015. Following lectures were delivered by eminent scientists from the Centre and IISc:

- 1. Botnets and the Fast Graph Based Identification of Structured P2P bots, speaker: Prof. N. Balakrishnan, IISc
- 2. Rational Materials Design: A Futuristic Paradigm Gets Real, speaker: Prof. Shobhana Narasimhan, JNCASR
- 3. Strategies to enhance cell permeation of Peptide Nucleic Acids (PNA) and Polypeptides, speaker: Prof. K. N. Ganesh, IISER, Pune
- 4. The future antibiotics: From the 'Magic bullet' to 'Smart bullet', speaker: Dr. Jayanta Haldar
- 5. Perturbation of genome topology, speaker: Prof. V. Nagaraja, JNCASR

# FELLOWSHIPS AND EXTENSION PROGRAMMES

#### **EVENTS AND PROGRAMMES HELD DURING 2015-16**

#### Orientation Programme for POBE-POCE 2015 students

An orientation programme was conducted for the 2015 batch of POBE and POCE programme students on 13 May 2015 and was also attended by SRFP students.

**Inaugural Address by Prof. C.N.R. Rao** for students of POBE-POCE and SRFP programmes 2015 was held on Tuesday, June 2, 2015.

#### **Student Buddy Programme**

The aim of this programme is to expose class XI/XII students to a day in the life of a research scholar, through individual interactions. Under this programme, so far 76 students from Jawahar Navodaya Vidyalaya and Kendriya Vidyalaya have benefitted. Detailed feedback was collected from participating students, buddies and teachers. The response was very positive and enthusiastic. JNC faculty and students wholeheartedly participated and the programme was immensely appreciated by the school students and their teachers.

Lecture programme for Jagadish Bose Talent Search (JBTS) awardees: Several faculty of the Centre gave research overview lectures to about 25 awardees of the JBTS programme who visited the Centre on 23 June 2015. Speakers were: Prof. K. B. Sinha (TSU), Prof. K.R. Sreenivas (EMU), Prof. Chandrabhas Narayana (CPMU), Dr. James Chelliah (NSI), Prof. Kavita Jain (TSU) and Dr. Sheeba Vasu (NSU).

**Award of Diploma Certificates** Ceremony for the award of diploma certificates to POBE-POCE 2013 batch of students was held on 01 July 2015.

Visit of College students to the Centre: B.Sc. and M.Sc. students from the following colleges in the country visited the Centre during the last six months: Mar Athanasios College for Advanced Studies (MACFAST), Tiruvalla, Kerala - Visited on 20.05.2015, Jagadis Bose National Science Talent Search (JBNTS), Kolkata - Visited on 23.06.2015., Six college students from Tibet visited JNCASR on June 30, 2015. They interacted with faculty and students and visited laboratories. The group that visited the Centre on June 30, 2015, also attended lectures organized by the C.N.R. Rao Hall of Science. \

#### Ongoing programmes

#### **Visiting Fellowship Programme**

Thirteen scientists from research institutions across the country were selected for the JNCASR Visiting Fellowships 2015-16. They will be hosted by the faculty of CPMU, EOBU, MBGU, NCU, NSU, and TSU. The following is the status of their fellowship:

| Sl.<br>No. | Name & Present Position/ Employment | Proposed to work with (Name of the Faculty) | Status               |
|------------|-------------------------------------|---|----------------------|
| 1          | Dr. R. M. Melavanki                 | Prof. Chandrabhas Narayana                  | First spell – Joined |
|            | Assistant Professor, MSRIT          |   |                      |
|            | Bangalore, Karnataka                |   |                      |



| 2  | Dr. M. Umadevi<br>Associate Professor, Mother Teresa Women's<br>Univ. Kodaikanal, TN                                  | Prof. M. Eswaramoorthy     | First Spell Completed                         |
|----|---|----------------------------|---|
| 3  | Dr. Saket Asthana<br>Associate Professor, IIT, Hyderabad<br>Telangana   | Prof. Chandrabhas Narayana | Yet to Join                                   |
| 4  | Dr. Mahesh Kumar<br>Scientist, National Physical Laboratory<br>New Delhi  | Prof. S.M. Shivaprasad     | Yet to Join                                   |
| 5  | Dr. R. Parimaladevi<br>Assistant Professor, Mother Teresa Women's<br>Univ. Kodaikanal, TN                             | Dr. Sebastian C. Peter     | First Spell Completed<br>Second spell- joined |
| 6  | Dr. Udaykumar Vasantrao Khadke<br>Associate Professor, Bheemanna Khandre<br>Institute of Technology, Bidar, Karnataka | Prof. Umesh V. Waghmare    | First Spell Completed                         |
| 7  | Dr. V. Sathish<br>Assistant Professor, Bannari Amman<br>Institute of Technology, Sathymanglam, TN                     | Prof. Subi J. Geroge       | Yet to Join                                   |
| 8  | Dr. Meenakshi Ghosh<br>Assistant Professor, Vidyasagar College for<br>Women, Kolkata, W.B                             | Prof. Tapas K. Maji        | First spell - Joined                          |
| 9  | Dr. Devipriya Nagarajan<br>Research Scientist, SASTRA University<br>Thanjavur, TN                                     | Prof. Tapas K. Kundu       | First spell - Joined                          |
| 10 | Dr. Pankaj Yadav<br>Research Scientist, SASTRA University<br>Thanjavur, TN  | Dr. Sheeba Vasu            | First spell - Joined                          |
| 11 | Dr. Guruvayoorappan. C<br>Assistant Professor, Karunya University,<br>Coimbatore, TN                                  | Prof. Vijay Kumar Sharma   | Yet to Join                                   |
| 12 | Dr. M. Abdul Kareem<br>Assistant Professor<br>IGNOU, New Delhi  | Prof. Maneesha S. Inamdar  | Yet to Join                                   |
| 13 | Dr. S. Banudevi<br>Research Scientist, SASTRA University<br>Thanjavur, TN   | Dr. Ravi Manjithaya        | First spell - Joined                          |

# **Summer Research Fellowship Programme (SRFP)**

69 students availed the scholarship for SRFP 2015 and received research training in various areas of Physics, Chemistry, Biology or Engineering at research institutes in Bangalore, and elsewhere in the country. 13 students were awarded the Rajiv Gandhi Fellowship for the year 2015.

The advertisement for SRFP 2016 was announced on the JNCASR website and emailed to around 150 college principals in the country. 1681 applications were received.

| Category             | No. of applications received for 2016 | No. of<br>fellowships<br>offered in 2016 | No. of applications received for 2015 | No. of<br>fellowships<br>utilized in 2015 |
|----------------------|---------------------------------------|--|---------------------------------------|---|
| Life Sciences        | 753                                   | 24                                       | 540                                   | 16  |
| Engineering Sciences | 183                                   | 06                                       | 154                                   | 09  |
| Physical Sciences    | 410                                   | 17                                       | 297                                   | 11  |
| Chemical Sciences    | 160                                   | 27                                       | 128                                   | 27  |
| Mathematics          | 115                                   | 02                                       | 090                                   | 02  |
| Materials Science    | 60                                    | 00                                       | 059                                   | 00  |
| Atmospheric Science  | -                                     | -  | 032                                   | 00  |
| Total                | 1681                                  | 76                                       | 1300                                  | 65  |

#### **Project Oriented Chemistry Education (POCE)**

Advertisement for POCE-2016 was released in 07 newspapers and announced on our web site. In addition, a copy of the form and information sheet was sent to over 200 college principals of small towns to expand the reach of POCE and encourage students to apply for the programme. Out of 263 applications received, 11 students have been selected.

Nine students of POCE-2013-15, who had completed the programme successfully, are doing M.Sc. in different institutions in the country.

#### **Project Oriented Biology Education (POBE)**

Advertisement for POBE-2016 was released in 07 newspapers and announced on our website. In addition, a copy of the form and information sheet was sent to over 200 college principals of small towns to expand the reach of POCE and encourage the students to apply for the programme. Out of 171 applications received, 10 students have been selected.

### JNCASR-CICS (Centre for International Cooperation in Science) Fellowship Programme

This Fellowship programme aims to encourage mobility of scientists from developing countries and to promote co-operation among developing regions. Six scientists from the following countries were shortlisted under the JNCASR-CICS Fellowship programme for the year 2015-16:

| S.No | Name                 | Country  | Guide   | Status      |
|------|----------------------|----------|---|-------------|
| 1.   | Dr.Kana Jean Raphael | Cameroon | Dr. S.P. Muthukumar<br>Head, Animal House Facility<br>CSIR-CFTRI, Mysore- 570 020 | Yet to join |



| 2. | Dr. Alexander Shula Kefi             | Zambia     | Guide yet to be identified  |                         |
|----|--------------------------------------|------------|---|-------------------------|
| 3. | Dr. Apsara Umayangani<br>Wijenayake  | Sri Lanka  | Co Guides: Dr. Sanjeev Krishnan, Assistant Professor, Centre for Earth Sciences, IISc, Bangalore  Prof. C.P. Rajendran, Senior Associate, Geodynamics Unit, JNCASR, Bangalore               | Yet to join             |
| 4. | Ms. Eneni Mercy Inara<br>Roberts     | Nigeria    | Joined and presently working with<br>Dr. Ram Kumar Sharma,<br>Senior Scientist<br>Biotechnology Division, CSIR-<br>Institute of Himalayan Bioresource<br>Technology Palampur - 176 061, H.P | Joined on<br>13.01.2016 |
| 5. | Dr. Dilafruz Rashidovna<br>Kulmatova | Uzbekistan | Prof. K.R. Sreenivas,<br>EMU, JNCASR,<br>Bangalore  | Yet to join             |
| 6. | Mr.Wondwesen Shiferaw<br>Detamo      | Ethiopia   | Guide yet to be identified  |                         |

# **INTELLECTUAL PROPERTY**

IP assets (IPAs) are collections of intellectual properties – patents, trademarks, copyrighted works, industrial designs, geographical indications, trade secrets, etc. IP assets have economic value because of their ability to enhance the value and financial return from technologies, products and services.

Realising the importance of IPAs created by research personnel and to foster Academia-Industry partnership, the Centre constituted an IP Management Committee [IPMC] in 2004. The IPMC developed IPR guidelines to encourage and facilitate the creation, development, protection and management of commercially exploitable IP and its enforcement. The Dean, R&D oversees the activities of the IP Management Cell, which implements the recommendations/suggestions of the IPMC.

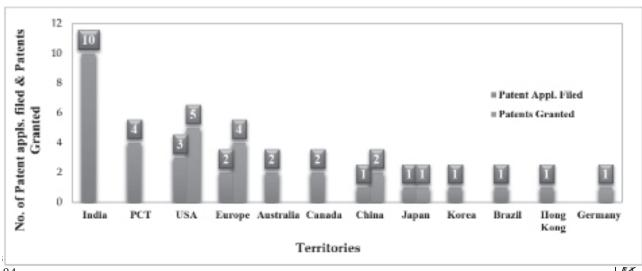
The Centre has so far filed 219 (India-73, PCT-45, USA-46, Europe-20, Japan-7, China-6, Korea-5, Australia-5, Brazil-3, Canada-3, S.Africa-2, Vietnam-1, Israel-1, Germany-1, Hong Kong-1) patent applications and obtained 53 (USA-25, India-8, Europe-8, Japan-4, China-3, S.Africa-2, Australia-1, Korea-1, Germany-1) patent grants, in addition to registering one Industrial Design and One Trade Mark.

During the reporting year, the researchers at the Centre developed several new inventions. The IPMC reviewed strategically and recommended the filing of **28 patent applications** (India-10, International Patent Application under PCT-4, USA-3, Europe-2, Australia-2, Canada-2, China-1, Japan-1, Korea-1, Brazil-1, Hong Kong-1) for commercialisable inventions meeting the patentability criteria. The Centre has also obtained **13 patent grants** (USA-5, Europe-4, China-2, Japan-1, Germany-1).

### **Technology Transfer**

Two inventions of Prof. Jayanta Haldar viz. *Antimicrobial Compounds, Their Synthesis and Applications Thereof* (Int. Patent Application under PCT: No. PCT/IB2013/061090) and *Antimicrobial Conjugates, Method for Production and Uses Thereof* (Int. Patent Application under PCT: No. PCT/GB2015/050750) has been partially assigned to M/s. Public Health England (PHE), an executive agency of the U.K. Department of Health for testing, evaluation and potential commercialisation of their pharmaceutical applications including antimicrobial properties.

#### Graphical representation of the patent applications filed and patents granted (2015-2016)



#### **Patent Applications Filed**

#### I. Indian Provisional Patent Applications

- Jayanta Haldar et al, Appl. No. 4011/CHENP/2015, filed on 7/07/2015.
- Tapas Kumar Maji et al, Appl. No. 1871/CHE/2015, filed on 9/04/2015.
- Giridhar Udapi Rao Kulkarni et al, Appl. Nos. 2967/CHE/2015, filed on 12/06/2015, and 5285/ CHE/2015, filed on 1/10/2015
- Govindaraju Thimmaiah et al, Appl. Nos. 4493/CHE/2015, filed on 26/08/2015 4494/CHE/2015, filed on 26/08/2015 and 201641004770, filed on 10/02/2016.
- Ravi Manjithaya et al, Appl. No. 6596/CHE/2015, filed on 9/12/2015.
- Eswaramoorthy Muthusamy et al, Appl. No. 6711/CHE/2015, filed on 15/12/2015.
- · Kaustuv Sanyal, Appl. No. 201641002369, filed on 21/01/2016.

#### II. International Patent Applications under PCT

| Title of the invention   | Inventors  | Application No    | Date of filing |
|--|--|-------------------|----------------|
| Small Molecular Probes, Processes and Use Thereof  | Govindaraju Thimmaiah,<br>Nagarjun Narayanaswamy,<br>Kolla Rajasekhar            | PCT/IB2015/052463 | 3-Apr-2015     |
| Glycopeptides and Uses Thereof   | Jayanta Haldar, Yarlagadda<br>Venkateswarlu                                      | PCT/IN2015/050216 | 24-Dec-15      |
| Glycopeptides Conjugates<br>And Uses Thereof   | Jayanta Haldar, Yarlagadda<br>Venkateswarlu                                      | PCT/IN2016/050047 | 6-Feb-16       |
| Luminescent Conjugates Microporous Polymer With Lewis Acidic 'Boron' Sites on the Pore Surface: Ratiometric Sensing and Capture of F <sup>-</sup> Ions | Tapas Kumar Maji, Venkata<br>Suresh M, Swapan K. Pati,<br>Arkamita Bandyopadhyay | PCT/IB2016/051961 | 7-Apr-16       |

#### III. National Phase Applications

| Title of the invention | Inventors   | Territory | Application No   | Date of filing |
|------------------------|---|-----------|------------------|----------------|
| Antimicrobial          | Jayanta Haldar, Chandradhish                                    | Australia | 2013365769       | 12-Jun-2015    |
| 1 *                    | Synthesis and Manjunath, Padma Akkapeddi – Applications Thereof | USA       | 14/652,714       | 16-Jun-2015    |
| Applications Thereof   |   | Brazil    | BR112015014391-1 | 17-Jun-2015    |
|                        |   | Europe    | 13865950.3       | 17-Jul-2015    |
|                        |   | Canada    | 2894202          | 19-Jun-2015    |
|                        |   | China     | 201380070984.40  | 21-Jul-2015    |
|                        |   | Hong Kong | 15111327.4       | 17-Nov-2015    |
|                        |   | Japan     | Yet to assign    |                |

| Title of the invention                            | Inventors   | Territory   | Application No  | Date of filing |
|---|---|-------------|-----------------|----------------|
| Composition,<br>Substrates and<br>Methods Thereof | Giridhar Udapi Rao Kulkarni,<br>Kunala Durga Mallikarjuna<br>Rao, Ritu Gupta , Boya Radha,<br>Shanmugam Kiruthika | USA         | 14/773,040      | 4-Sep-2015     |
| Vancomycin-Sugar                                  | Jayanta Haldar, Yarlagadda  | USA         | 15/024,242      | 23-Mar-2016    |
| Conjugates and Uses Thereof                       | Belagula Manjunath, Mohini  | Canada      | 2925005         | 22-Mar-2016    |
| THETEOI   |   | Europe      | 14796240.1      |                |
|   |   | Australia   | Yet to assign   |                |
|   |   | South Korea | 10-2016-7009601 |                |

### **Patents Granted**

| Title of the Invention   | Inventors  | Territory | Patent No.       | Grant No.  |
|--|--|-----------|------------------|------------|
| Artificial Retina Device   | Kavassery Narayan Sureswaran,  | USA       | 9037251          | 19-May-15  |
|  | Vini Gautam, Monojit Bag   | Europe    | 2585015          | 3-Jun-15   |
|  |  | China     | ZL201080067806.2 | 20-May-15  |
|  |  | Germany   | 2585015          | 3-Jun-15   |
| Manufacturing Strain<br>Sensitive Sensors and/<br>or Strain Resistant<br>Conduits From a Metal<br>and Carbon Matrix                        | Kulkarni Giridhar Udapi Rao,<br>BoyaRadha, Abhay A Sagade  | Japan     | 5752852          | 29-May-15  |
| Optimal Wing Planforms For Reducing the Induced or Total Drag of the Wing of an Aircraft Driven by Wing- Mounted Tractor Propellers/Rotors | Roddam Narasimha, Suresh<br>Madhusudan Deshpande,<br>Praveen Chandrashekarappa,<br>Rakshith Belur Raghavan | China     | CN 102470931 B   | 25-Nov-15  |
| Self Assembly of<br>Naphthalene Diimide<br>Derivatives And<br>Process Thereof  | Govindaraju Thimmaiah,<br>Manjula Basavanna Avinash,<br>Makam Pandeeswar                                   | USA       | 9230708 B2       | 5-Jan-16   |
| Cationic Antibacterial<br>Composition  | Jayanta Haldar, Yarlagadda<br>Venkateswarlu, Akkapeddi<br>Padma  | Europe    | 2780359 A1       | 8-Jan-2016 |



| Title of the Invention   | Inventors   | Territory                      | Patent No.         | Grant No. |
|--|---|--------------------------------|--------------------|-----------|
| Artificial Retina Device<br>(Bulk Heterojunction/<br>Electrolyte Polymers as<br>Novel Biocompatible<br>Photoactive Multi<br>Color-Sensing<br>Technology) | Kavassery Sureswaran Narayan,<br>Vini Gautam, Monijit bag   | USA                            | Received Notice of | Allowance |
| A Nanosphere-Histone   | Tapas Kumar Kundu, Anne-  | USA                            | Received Notice of | Allowance |
| Acethyltransferase<br>(HAT) Activator<br>Composition And<br>Process Thereof  | Laurence Boutillier, Snehajyoti<br>Chatterjee, Muthusamy<br>Eswaramoorthy, Puspak<br>Mizar, Chantal Mathis, Jean-<br>Christophe Cassel, Romain<br>Neidl, Mohankrishna Dalvoy<br>Vasudevarao, Vedamurthy<br>Bhusainahalli Maheswarappa | Europe                         |                    |           |
| Inhibition of Histone<br>Acetyltransferases by<br>CTK7A and Methods<br>Thereof   | Tapas Kumar Kundu,<br>Mohammed Arif, Kempegowda<br>Mantelingu, Gopinath<br>Kodaganur Srinivasachar  | Europe                         | Received Notice of | Allowance |
| Polynucleotide<br>Sequences of Candida<br>dubliniensis and<br>probes for Detection   | Kaustuv Sanyal, Sreedevi<br>Padmanabhan, Jitendra Thakur  | USA<br>(Continuation<br>Appl.) | Received Notice of | Allowance |

# RESEARCH PROGRAMMES

### RESEARCH AREAS

#### 1. Chemistry and Physics of Materials Unit (CPMU)

- · Computational molecular science
- · Programmable molecular materials in imaging and diagnostics
- · Raman, brillouin spectroscopy and high pressure research
- Nanomaterials and catalysis
- · Nanomaterials, nanofabrication and devices
- · Functional organic/organic-inorganic hybrid materials
- · Organic electronics, photovoltaics, device physics and bio-electronics
- · Chemistry of materials
- · Novel low-dimentional properties of GaN thin films
- · Magnetism, superconductivity and multiferroicity
- · Engineering Mechanics Unit (EMU)
- · Fluid mechanics and heat transfer
- · Mechanics of granular matter and nonlinear dynamics
- · Computational physics
- · Aerospace and atmospheric fluid mechanics
- Complex fluids and flows

#### 2. Evolutionary and Organismal Biology Unit (EOBU)

- · Circadian rhythms in fruit flies and ants
- Evolutionary genetics, life-history evolution and population dynamics
- Animal behavior and sociogenetics

#### 3. Geodynamics Unit

- Neotectonics and environmental geology
- · Fault zone studies, active tectonics and seismic hazard

#### 4. Molecular Biology and Genetics Unit (MBGU)

- · Molecular and cellular mechanisms of human genetic disorders
- Molecular parasitology and molecular enzymology
- · Stem cell potency and cardiovascular development
- · Transcription regulation and chromatin dynamics
- · Autophagy and autophagy related pathways
- · Chromatin biology and genomics
- · Genetic and epigenetic definition of centromeres



- Mechanisms underlying pathogenesis of human cerebral malaria
- · The HIV-1 subtype-C strain

#### 5. Neuroscience Unit (NSU)

- · Molecular pathways in gliomagenesis
- · SynGAP1 in neuronal function and in Intellectual disability
- · Neuronal circuits in fruit flies

#### 6. New Chemistry Unit (NCU)

- · Engineering molecular systems for biological applications
- · Thermoelectrics and metal chalcogenides
- · Supramolecular functional (organic and hybrid) materials
- Bioorganic chemistry
- · Chemical biology and medicinal chemistry
- · Designing new ways to small molecule heterocyclic scaffolds
- · Solid state inorganic chemistry
- Semiconductor nanocrystals

#### 7. Theoretical Science Unit (TSU)

- · Theory and simulations of materials
- Statistical physics of systems at and away from equilibrium
- Nonequilibrium phenomena in physics and biology
- Computational nanoscience
- · Advanced quantum theory: from molecules to materials
- · Computational studies of protein-protein interactions
- Phase transformations and dynamics of soft matter
- · Non-commutative probability and geometry: mathematics of quantum mechanics
- · Coorelated electron systems and organic electronics

#### 8. International Centre for Materials Science (ICMS)

- · HRTEM, HREELS, semiconductors, thin film growth
- Experimental soft condensed matter research
- · Organic semiconductors and asymmetric catalysis
- Obtaining high mobility indium nitride and InGaN thin films
- · Semiconductor nanocrystals: electronic structure study

# **RESEARCH FACILITIES**

### (Added during 2015-16)

- 1. 350 ton high pressure pressing machine and consumption goods
- 2. Agilent gas chromatograph 7890B
- 3. Leica DMi8 modular research microscope
- 4. Master cycler nexus, PCR cooler
- 5. Lieca DMi 1 inverted phase contrast microscope with HD camera
- 6. Super resolution microscope system
- 7. Mossbauer spectrometer with accessories
- 8. ALS-IR-5-SF Laser system
- 9. Leica DM2700 metallurgical microscope
- 10. Ferro electric and multiferric test system
- 11. YAG laser for PIV / PLIF applications
- 12. Cyclic voltammetry with electro chemical workstation
- 13. Leica S6D stereomicroscope
- 14. MAGTEX materials microscope
- 15. Typhoon FLA 7000 IPA
- 16. High resolution and sensitive spectral confocal workstation with super resolution imaging and high sensitive spectral confocal with long term live cell imaging, correlation spectroscopy and anisotropy application

#### **EXISTING RESEARCH FACILITIES AT JNCASR**

- 1. Animal Lab. Facility
- 2. Electrophysiology patch clamp facility
- 3. Time-Resolved Photoluminescence (TRPL)
- 4. Physical Property Measurement System (PPMS)
- 5. Field Emission Scanning Electron Microscope (FE-SEM)
- 6. Clean Room
- 7. Titan Transmission Electron Microscope



# SPONSORED ONGOING RESEARCH PROJECTS

| Sl.<br>No. | Project titles   | Funded by     | Principal Investigator    | Duration |
|------------|--|---------------|---------------------------|----------|
| 1          | J.C. Bose Fellowship   | SERB          | Prof. Amitabh Joshi       | 5 years  |
| 2          | Congenital deafness in Dhadkai village, Doda<br>District, Jammu & Kashmir  | ICMR          | Prof. Anuranjan Anand     | 3 years  |
| 3          | Thematic Unit of Excellence on Computational Materials Science at JNCASR   | DST           | Prof. Balasubramanian S.  | 5 years  |
| 4          | Memorandum of Understanding between RAK-CAM and JNCASR   | SSL           | Prof. C.N.R. Rao          | 6 years  |
| 5          | Memorandum of Understanding between DRDO and JNCASR  | DRDO          | Prof. C.N.R. Rao          | 5 years  |
| 6          | CSIR Center for Excellence in Chemistry  | CSIR-COE      | Prof. C.N.R. Rao          | 5 years  |
| 7          | Evaluating earthquake tsunami recurrence along the Andaman Arc from the study of shallow cores                       | INCOIS        | Prof. C.P. Rajendran      | 4 years  |
| 8          | Controlled release dispensers for delivery of semiochemicals   | DBT           | Prof. Eswaramoorthy M.    | 3 years  |
| 9          | Postdoctoral Fellowship in Nanoscience & Technology  | DST           | Prof. G.U. Kulkarni       | 12 years |
| 10         | JNC - BRUCKER Sophisticated X-Ray<br>Diffraction facilities  | BRUCKER<br>AX | Prof. G.U. Kulkarni       | 10 years |
| 11         | Thematic Unit of Excellence on Nanochemistry, JNCASR   | DST           | Prof. G.U. Kulkarni       | 5 years  |
| 12         | SERB Distinguished Fellow  | SERB          | Prof. K.B. Sinha          | 3 years  |
| 13         | Improving organic solar cell performance in large area architecture by use of active encapsulation and aging studies | DST           | Prof. K.S. Narayan        | 3 years  |
| 14         | J.C. Bose Fellowship   | DST           | Prof. M.R.S. Rao          | 10 years |
| 15         | SERB Distinguished Fellow  | SERB          | Prof. M.R.S. Rao          | 3 years  |
| 16         | Chromatin Biology Research - Phase II  | DBT           | Prof. M.R.S. Rao          | 5 years  |
| 17         | Reprogramming somatic cells to model cardiovascular differentiation for research and therapeutic potential           | DBT           | Prof. Maneesha S. Inamdar | 3 years  |

| Sl.<br>No. | Project titles  | Funded by | Principal Investigator                                 | Duration |
|------------|---|-----------|--|----------|
| 18         | Indo - Denmark project titled "Genetics towards future genetics towards future cell therapy in diabetes & cardiovascular disease understanding embryonic genetics towards future cell therapy in diabetes & cardiovascular disease understanding embryonic stem pancreatic beta cells & cardiomyoc" | DBT       | Prof. Maneesha S. Inamdar                              | 3 years  |
| 19         | Analysis of human development EMT <i>in vitro</i> and establishment of <i>in vivo</i> models of embryogenesis   | DBT       | Prof. Maneesha S. Inamdar                              | 2 years  |
| 20         | Analysis of factors regulating self-renewal and differentiation to aid generation of lineage restricted stem cells/progenitors for cell replacement therapy   | DBT       | Prof. Maneesha S. Inamdar<br>& Prof. Hemalatha Balaram | 4 years  |
| 21         | DAE-SRC Outstanding Research Investigator<br>Award Project titled "Dynamics and patterns in<br>granular fluid: theory and experiment"   | DAE       | Prof. Meheboob Alam                                    | 5 years  |
| 22         | Experiments using salt water / fresh water test facility for buoyancy induced flow studies  | BARC      | Prof. Meheboob Alam                                    | 3 years  |
| 23         | Analysis of <i>in vivo</i> transcription of plasmodium falciparum from Indian patents suffering from cerebral malaria and its comparison with (MOD) symptoms  | ICMR      | Prof. Namita Surolia                                   | 3 years  |
| 24         | The biological significance of unique NF-KB binding site in the viral promoter of HIV -1 sub-type C   | SERB      | Prof. Ranga Udaykumar                                  | 3 years  |
| 25         | Numerical simulation of cloud flow and mixing layers  | INTEL     | Prof. Roddam Narasimha                                 | 5 years  |
| 26         | DNS of turbo-machinery blading  | GTRE      | Prof. Roddam Narasimha                                 | 3 years  |
| 27         | The Year of Science Professorship   | DST       | Prof. Roddam Narasimha                                 | 5 years  |
| 28         | J.C. Bose Fellowship  | DST-JCB   | Prof. Swapan K Pati                                    | 5 years  |
| 29         | Indo-Italian project titled "From small molecules to advanced molecular materials: transport and transfer properties"   | DST       | Prof. Swapan K. Pati                                   | 3 years  |
| 30         | J.C. Bose Fellowship  | DST-JCB   | Prof. Tapas Kumar Kundu                                | 10 years |
| 31         | Programme support on chromatin and disease (chromatin dynamics and transcription regulations: implications in disease and therapeutics)   | DBT       | Prof. Tapas Kumar Kundu                                | 5 years  |



| Sl.<br>No. | Project titles   | Funded by | Principal Investigator  | Duration |
|------------|--|-----------|-------------------------|----------|
| 32         | Regulation of chromatin associated proteins by MIRNAS: implications in breast cancer   | DBT       | Prof. Tapas Kumar Kundu | 4 years  |
| 33         | Mechanisms of lysine acetyltransferase (KAT/<br>HAT) activation by small molecule activators<br>and use thereof in memory  | IFCPAR    | Prof. Tapas Kumar Kundu | 2 years  |
| 34         | Mechanism of chromatin repair: role of chromatin role of chromatin associated protein pc4 acetylation by TIP60   | DST       | Prof. Tapas Kumar Kundu | 2 years  |
| 35         | Investigating the role of BLM helicase as a global tumor suppressor: understanding its regulatory loops and using the knowledge for therapeutic & clinical applications in cancer biology        | DBT       | Prof. Tapas Kumar Kundu | 3 years  |
| 36         | J.C. Bose Fellowship   | DST-JCB   | Prof. Umesh V. Waghmare | 4 years  |
| 37         | Plasticity of covalent nanoparticles   | CEFIPRA   | Prof. Umesh V. Waghmare | 3 years  |
| 38         | Startup grant for young scientist entitled "Holocene climate change and tracking the impact of anthropogenic activity in Wular or Mansar lake in Kashmir Himalaya: appraisal of human influence" | SERB      | Dr. Jaishri Bhatt       | 2 years  |
| 39         | Impact of SYANGAP 1 heterozygous mutations on the maturation & function of Gabaergic inter-neurons during development  | SERB      | Dr. James Chelliah      | 3 years  |
| 40         | Ramanujan Fellowship   | DST       | Dr. Jayanta Haldar      | 5 years  |
| 41         | Development of novel organic-inorganic antimicrobial with hydroxyaptite and antimicrobial polymer  | DST       | Dr. Jayanta Haldar      | 3 years  |
| 42         | Ramanujan Fellowship   | SERB      | Dr. Kanishka Biswas     | 5 years  |
| 43         | Structure-function analysis of centromeres of a pathogenic budding yeast <i>Candida Tropicali</i>  | DBT       | Dr. Kaustuv Sanyal      | 4 years  |
| 44         | Identification of centromeres of the budding yeast Saccharomyces Castellii   | DBT       | Dr. Kaustuv Sanyal      | 3 years  |
| 45         | Role of histone H3 variants in genome indexing in <i>Candida Albicans</i>  | SERB      | Dr. Kaustuv Sanyal      | 3 years  |
| 46         | Characterization of the fungal specific DAM1 complex as an attractive target for safer and more potent antifungal drug to treat candidiasis  | DBT       | Dr. Kaustuv Sanyal      | 3 years  |

| Sl.<br>No. | Project titles  | Funded by | Principal Investigator        | Duration |
|------------|---|-----------|-------------------------------|----------|
| 47         | Pulsed Laser Deposition (PLD) growth of ZnO, BCn and Rare Earth Manganite and study their properties from atomic scale imaging and spectroscopic techniques | SERB      | Dr. Ranjan Datta              | 3 years  |
| 48         | Synthesis and study of the optical magnetic and electrical properties of co-doped II-IV semiconductor nanocrystals  | DST       | Dr. Ranjani Viswanatha        | 3 years  |
| 49         | Small molecule modulators of autophagy and autophagy related pathways   | WT-DBT    | Dr. Ravi Manjithaya           | 5 years  |
| 50         | Memorandum of Understanding between JNCASR & HPCL development of microbial catalysts (biocatalysts) for fermentative Butanol production                     | HPCL      | Dr. Ravi Manjithaya           | 4 years  |
| 51         | Numerical investigations of unsteady aerodynamics in insect flight  | ADE       | Dr. Santosh Ansumali          | 3 years  |
| 52         | Structure-property relations in the RE2TSI3(RE=Rare Earths: T= Transition Metals) compounds   | CSIR      | Dr. Sebastian C. Peter        | 2 years  |
| 53         | Ramanujan Fellowship  | DST       | Dr. Sebastian C. Peter        | 5 years  |
| 54         | Structure-property relations in Re2TGe3<br>(Re=RARE EARTHS; T=Transition Metals)<br>Compounds   | UGC-DAE   | Dr. Sebastian C. Peter        | 3 years  |
| 55         | Rare earth doped chalcogenide glasses for optical and photonic applications   | SERB      | Dr. Sebastian C. Peter        | 3 years  |
| 56         | A study of the interactions between the circadian clock & homeostatic mechanisms regulating sleep & arousal in <i>Drosophila Melanogaster</i>               | SERB      | Dr. Sheeba Vasu               | 3 years  |
| 57         | Computational modeling on fuels cells for clean and efficient energy storage  | SERB      | Dr. Siamkhanthang<br>Neihsial | 3 years  |
| 58         | Ramanujan Fellowship  | DST       | Dr. Subir Kumar Das           | 5 years  |
| 59         | IYBA Award - 2010 to Dr. T. Govindaraju "Development of biomimetic materials as substitutes for natural fibers using designed modular peptides"             | DBT       | Dr. T. Govindaraju            | 5 years  |
| 60         | Developing novel chemosensors of metal ions in aqueous media for environmental & biological applications  | CSIR      | Dr. T. Govindaraju            | 3 years  |



| Sl.<br>No. | Project titles   | Funded by | Principal Investigator | Duration |
|------------|--|-----------|------------------------|----------|
| 61         | Theranostic approach for mechanistic understanding & discovery of novel inhibitors of neurodegenerative diseases     | SERB      | Dr. T. Govindaraju     | 3 years  |
| 62         | Development of nucleic acid hybrid nanosystems and materials for drug targeting delivery and biosensing applications | DBT       | Dr. T. Govindaraju     | 3 years  |
| 63         | Between - group encounters & its correlates in female Asian elephants  | NGS       | Dr. T.N.C. Vidya       | 2 years  |
| 64         | Between - group encounters and its correlation in female Asian elephants   | CSIR      | Dr. T.N.C. Vidya       | 3 years  |
| 65         | Ramanujan Fellowship   | DST       | Dr. Ujjal K. Gautam    | 5 years  |

# NEW SPONSORED RESEARCH PROJECTS

(Started during 2015-16)

| Sl.<br>No. | Project Title  | Funded<br>by   | Principle/Project<br>Investigator | Duration           |
|------------|--|----------------|-----------------------------------|--------------------|
| 1          | Implementation of phase II of Indian Beamline at<br>Photon Factory, Kek, Tskuba, Japan   | DST-<br>BEAMLI | -                                 | -                  |
| 2          | Post-Doctoral Fellowship Programme entitled "Nano<br>Science and Technology (NS&T) Overseas Visiting<br>Fellowships" under the guidance of Prof. C.N.R. Rao  | DST-OVF        | Prof. C.N.R. Rao                  | -                  |
| 3          | Geological & geomorphic characterization of the frontal thrust fault at central & northeast Himalaya   | MOES           | Prof. C.P. Rajendran              | 3 years            |
| 4          | Development of a beam line at PETRA III & assured access to all PETRA III beam lines & flash facility at DESY, Hamburg, Germany  | DST-<br>PETRA  | Prof. Chandrabhas<br>Narayana     | 1 year 6<br>months |
| 5          | Deciphering the role of purine nucleotide cycle in plasmodium by metabolic rewiring using genetic strategies   | DBT            | Prof. Hemalatha<br>Balaram        | 3 years            |
| 6          | Significance of fumarate metabolism in plasmodium examination of the growth phenotype of FH MQO & AAT knockout parasites   | SERB           | Prof. Hemalatha<br>Balaram        | 3 years            |
| 7          | Malarial parasite biology: an avenue to discover<br>new drug targets (Phase II) under the Category<br>II Outstanding Scientist Research Programme in<br>Biotechnology of Centre of Excellence and Innovation | DBT            | Prof. Hemalatha<br>Balaram        | 5 years one month  |
| 8          | Development of laboratory setup to evaluate the performance of drag reducers for refinery streams pipeline transportation  | HPCL           | Prof. K.R. Sreenivas              | 1 year             |
| 9          | Advancing the efficiency & production potential of excitonic solar cells (Apex Phase II)   | DST            | Prof. K.S. Narayan                | 2 years            |
| 10         | J.C. Bose Fellowship   | SERB-JCB       | Prof. K.S. Narayan                | 5 years one month  |
| 11         | Setting up of Technical Research Center at the<br>Jawaharlal Nehru Center for Advanced Scientific<br>Research, Bengaluru   | DST-TRC        | Prof. K.S. Narayan                | 5 years one month  |
| 12         | HPC simulations with ANUROOP: code acceleration, optimization and benchmarking   | DRDO           | Prof. R. Narasimha                | -                  |
| 13         | Research work in HIV Lab   | MDPL           | Prof. Ranga<br>Udaykumar          | -                  |
| 14         | A multi- centric observational study to examine replicative fitness & pathogenic proper ties of the emerging new viral strains of HIV-1 in India   | DBT            | Prof. Ranga<br>Udaykumar          | 3 years            |
| 15         | Magnetism of self - organized structures at surfaces   | CEFIPRA        | Prof. Shobhana<br>Narasimhan      | 3 years            |



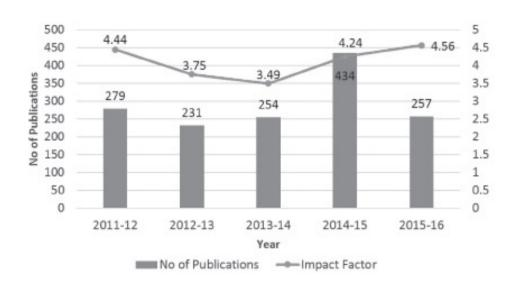
| Sl.<br>No. | Project Title   | Funded<br>by | Principle/Project<br>Investigator | Duration          |
|------------|---|--------------|-----------------------------------|-------------------|
| 16         | Extending the d-band model of transaction metal Ca catalysts to S and P bands   | IKST         | Prof. Shobhana<br>Narasimhan      | -                 |
| 17         | J.C. Bose Fellowship  | SERB-JCB     | Prof. Srikanth Sastry             | 3 years           |
| 18         | APCT - CADEMY joint workshop on multiferroics   | APCTP        | Prof. Sundaresan A.               | -                 |
| 19         | Exploring A-site magnetic & A-site ordered spinel oxides for magnetoelectric & multiferroic properties  | SERB         | Prof. Sundaresan A.               | 3 years           |
| 20         | Field effect transistor in nanoscale  | AOARD        | Prof. Swpan K. Pati               | -                 |
| 21         | Memorandum of Understanding between JNCASR & IKST   | IKST         | Prof. Swpan K. Pati               | -                 |
| 22         | Development of nano-particle based directed delivery systems for peptide therapeutics   | DST          | Prof. Tapas Kumar<br>Kundu        | 3 years           |
| 23         | Encapsulation and stabilization of metal or<br>metal-complexes in nanoscale metal-organic<br>frameworks (MOFs) for gas storage, magnetism, and<br>heterogeneous catalysis | SERB         | Prof. Tapas Kumar<br>Maji         | 3 years           |
| 24         | Consultancy & collaborative research work   | SHELL        | Prof. Umesh V.<br>Waghmare        | -                 |
| 25         | J.C. Bose Fellowship  | SERB-JCB     | Prof. V. Nagaraja                 | -                 |
| 26         | Molecular genetic & neuronal analysis of early & late emergence chronotypes in <i>drosophila melanogaster</i> populations   | SERB         | Prof. Vijay Kumar<br>Sharma       | 3 years           |
| 27         | Collaborative research work with Public Health England (PHE)  | РНЕ          | Dr. Jayanta Haldar                | -                 |
| 28         | Develop a powerful new antibiotic that skills all resistant bacteria  | SRISTI       | Dr. Jayanta Haldar                | 2 years           |
| 29         | Development of new class of glycopeptide antibiotics for tackling drug resistant bacterial infections   | BIRAC        | Dr. Jayanta Haldar                | -                 |
| 30         | Financial assistance for Indian scientists to carry out experiments at International Synchrotron Radiation Facilities & Neutron facilities for materials science research | DST          | Dr. Kanishka Biswas               | 5 years one month |
| 31         | DAE Young Scientist Research Award entitled efficient waste heat to electrical energy conversion in chalcopyrite AGINX2   | DAE          | Dr. Kanishka Biswas               | 3 years           |
| 32         | Multi-scale modeling of complex fluids  | SERB         | Dr. Santosh<br>Ansumali           | 3 years           |
| 33         | Experimental realization of the topological insulators from the Heusler Compounds   | SERB         | Dr. Sebastian C.<br>Peter         | 3 years           |
| 34         | Design & development of new synthetic methods for novel heterocyclic motifs via multicomponent & domino reactions   | SERB         | Dr. Vibha Gautam                  | 3 years           |

ANNUAL REPORT 2015-16

97

# **PUBLICATIONS**

The Centre has registered a very good progress in its publications. A chart showing the year-wise number of publications and the impact factor thereof is appended below:



#### Chemistry and Physics of Materials Unit (CPMU)

- 1. Bejagam, K. K.; Balasubramanian, S., Supramolecular Polymerization: A Coarse Grained Molecular Dynamics Study. *Journal of Physical Chemistry B* 2015, 119 (17), 5738-5746. http://dx.doi.org/10.1021/acs.jpcb.5b01655
- 2. Bonakala, S.; Balasubramanian, S., Modelling Gas Adsorption in Porous Solids: Roles of Surface Chemistry and Pore Architecture. *Journal of Chemical Sciences* 2015, 127 (10), 1687-1699. http://dx.doi. org/10.1007/s12039-015-0939-2
- 3. Kulkarni, C.; Bejagam, K. K.; Senanayak, S. P.; Narayan, K. S.; Balasubramanian, S.; George, S. J., Dipole-Moment-Driven Cooperative Supramolecular Polymerization. *Journal of the American Chemical Society* 2015, 137 (11), 3924-3932. http://dx.doi.org/10.1021/jacs.5b00504
- 4. Mondal, A.; Balasubramanian, S., A Refined All-Atom Potential for lmidazolium-Based Room Temperature Ionic Liquids: Acetate, Dicyanamide, and Thiocyanate Anions. *Journal of Physical Chemistry B* 2015, 119 (34), 11041-11051. http://dx.doi.org/10.1021/acs.jpcb.5b02272
- 5. Mondal, A.; Balasubramanian, S., Vibrational Signatures of Cation-Anion Hydrogen Bonding in Ionic Liquids: A Periodic Density Functional Theory and Molecular Dynamics Study. *Journal of Physical Chemistry B* 2015, 119 (5), 1994-2002. http://dx.doi.org/10.1021/jp5113679
- 6. Narayan, B.; Bejagam, K. K.; Balasubramanian, S.; George, S. J., Autoresolution of Segregated and Mixed p-n Stacks by Stereoselective Supramolecular Polymerization in Solution. *Angewandte Chemie-International Edition* 2015, 54 (44), 13053-13057. http://dx.doi.org/10.1002/anie.201506435
- 7. Payal, R. S.; Bejagam, K. K.; Mondal, A.; Balasubramanian, S., Dissolution of Cellulose in Room Temperature Ionic Liquids: Anion Dependence. *Journal of Physical Chemistry B* 2015, 119 (4), 1654-1659. http://dx.doi.org/10.1021/jp512240t



- 8. Roy, S.; Karmakar, T.; Rao, V. S. P.; Nagappa, L. K.; Balasubramanian, S.; Balaram, H., Slow ligand-induced conformational switch increases the catalytic rate in Plasmodium falciparum hypoxanthine guanine xanthine phosphoribosyltransferase. *Molecular Biosystems* 2015, 11 (5), 1410-1424. http://dx.doi.org/10.1039/c5mb00136f
- 9. Sunda, A. P.; Monda, A.; Balasubramanian, S., Atomistic simulations of ammonium-based protic ionic liquids: steric effects on structure, low frequency vibrational modes and electrical conductivity. *Physical Chemistry Chemical Physics* 2015, 17 (6), 4625-4633. http://dx.doi.org/10.1039/c4cp05353b
- 10. Bejagam, K. K.; Kulkarni, C.; George, S. J.; Balasubramanian, S., External electric field reverses helical handedness of a supramolecular columnar stack. *Chemical Communications* 2015, 51 (89), 16049-16052. http://dx.doi.org/10.1039/c5cc05569e
- 11. Joseph, S.; Kumar, S.; Bhadram, V. S.; Narayana, C., Stress states in individual Si particles of a cast Al-Si alloy: Micro-Raman analysis and microstructure based modeling. *Journal of Alloys and Compounds* 2015, 625, 296-308. http://dx.doi.org/10.1016/j.jallcom.2014.10.207
- 12. Kavitha, C.; Narayana, C., Comparative high pressure Raman studies on perfluorohexane and perfluoroheptane. Spectrochimica Acta Part a-Molecular and Biomolecular Spectroscopy 2015, 150, 247-256. http://dx.doi.org/10.1016/j.saa.2015.05.050
- 13. Kavitha, C.; Narayana, C.; Ramachandran, B. E.; Garg, N.; Sharma, S. M., Acoustic phonon behavior of PbWO4 and BaWO4 probed by low temperature Brillouin spectroscopy. *Solid State Communications* 2015, 202, 78-84. http://dx.doi.org/10.1016/j.ssc.2014.11.002
- 14. Kumari, G.; Kandula, J.; Narayana, C., How Far Can We Probe by SERS? *Journal of Physical Chemistry C* 2015, 119 (34), 20057-20064. http://dx.doi.org/10.1021/acs.jpcc.5b07556
- 15. Sharvani, S.; Upadhayaya, K.; Kumari, G.; Narayana, C.; Shivaprasad, S. M., Nano-morphology induced additional surface plasmon resonance enhancement of SERS sensitivity in Ag/GaN nanowall network. *Nanotechnology* 2015, 26 (46), 7. http://dx.doi.org/10.1088/0957-4484/26/46/465701
- 16. Siddhanta, S.; Barman, I.; Narayana, C., Revealing the trehalose mediated inhibition of protein aggregation through lysozyme-silver nanoparticle interaction. *Soft Matter* 2015, 11 (37), 7241-7249. http://dx.doi.org/10.1039/c5sm01896j
- 17. Yadav, R.; Swain, D.; Kundu, P. P.; Nair, H. S.; Narayana, C.; Elizabeth, S., Dielectric and Raman investigations of structural phase transitions in (C2H5NH3)(2)CdCl4. *Physical Chemistry Chemical Physics* 2015, 17 (18), 12207-12214. http://dx.doi.org/10.1039/c5cp00906e
- 18. Kundu, P. P.; Kumari, G.; Chittoory, A. K.; Rajaram, S.; Narayana, C., Raman, IR and DFT studies of mechanism of sodium binding to urea catalyst. *Journal of Molecular Structure* 2015, 1102, 267-274. http://dx.doi.org/10.1016/j.molstruc.2015.08.029
- 19. Mogera, U.; Dhanya, R.; Pujar, R.; Narayana, C.; Kulkarni, G. U., Highly Decoupled Graphene Multilayers: Turbostraticity at its Best. *Journal of Physical Chemistry Letters* 2015, 6 (21), 4437-4443. http://dx.doi.org/10.1021/acs.jpclett.5b02145
- 20. Thakur, V.; Siddhanta, S.; Narayana, C.; Shivaprasad, S. M., Size and distribution control of surface plasmon enhanced photoluminescence and SERS signal in Ag-GaN hybrid systems. *RSC Advances* 2015, 5 (129), 106832-106837. http://dx.doi.org/10.1039/c5ra24906f
- 21. Singh, D. K.; Kumar, B.; Eswaramoorthy, M., Reversible control of pore size and surface chemistry of mesoporous silica through dynamic covalent chemistry: philicity mediated catalysis. *Nanoscale* 2015, 7

- (32), 13358-13362. http://dx.doi.org/10.1039/c5nr02959g
- 22. Jain, A.; Achari, A.; Mothi, N.; Eswaramoorthy, M.; George, S. J., Shining light on clay-chromophore hybrids: layered templates for accelerated ring closure photo-oxidation. *Chemical Science* 2015, 6 (11), 6334-6340. http://dx.doi.org/10.1039/c5sc02215k
- 23. Chaturbedy, P.; Kumar, M.; Salikolimi, K.; Das, S.; Sinha, S. H.; Chatterjee, S.; Suma, B. S.; Kundu, T. K.; Eswaramoorthy, M., Shape-directed compartmentalized delivery of a nanoparticle-conjugated small-molecule activator of an epigenetic enzyme in the brain. *Journal of Controlled Release* 2015, 217, 151-159. http://dx.doi.org/10.1016/j.jconrel.2015.08.043
- 24. Jayaramulu, K.; Datta, K. K. R.; Shiva, K.; Bhattacharyya, A. J.; Eswaramoorthy, M.; Maji, T. K., Controlled synthesis of tunable nanoporous carbons for gas storage and supercapacitor application. *Microporous and Mesoporous Materials* 2015, 206, 127-135. http://dx.doi.org/10.1016/j.micromeso.2014.12.008
- 25. Goudar, R.; Gupta, R.; Kulkarni, G. U.; Inamdar, S. R., Rotational Diffusion of a New Large Non Polar Dye Molecule in Alkanes. *Journal of Fluorescence* 2015, 25 (6), 1671-1679. http://dx.doi.org/10.1007/s10895-015-1654-6
- 26. Gupta, R.; Siddhanta, S.; Mettela, G.; Chakraborty, S.; Narayana, C.; Kulkarni, G. U., Solution processed nanomanufacturing of SERS substrates with random Ag nanoholes exhibiting uniformly high enhancement factors. *RSC Advances* 2015, 5 (103), 85019-85027. http://dx.doi.org/10.1039/c5ra17119a
- 27. Hunger, C.; Rao, K. D. M.; Gupta, R.; Singh, C. R.; Kulkarni, G. U.; Thelakkat, M., Transparent Metal Network with Low Haze and High Figure of Merit applied to Front and Back Electrodes in Semitransparent ITO-free Polymer Solar Cells. *Energy Technology* 2015, 3 (6), 638-645. http://dx.doi. org/10.1002/ente.201500014
- 28. Kiruthika, S.; Gupta, R.; Anand, A.; Kumar, A.; Kulkarni, G. U., Fabrication of Oxidation-Resistant Metal Wire Network-Based Transparent Electrodes by a Spray-Roll Coating Process. *ACS Applied Materials & Interfaces* 2015, 7 (49), 27215-27222. http://dx.doi.org/10.1021/acsami.5b08171
- 29. Kulkarni, G. U.; Kiruthika, S.; Gupta, R.; Rao, K. D. M., Towards low cost materials and methods for transparent electrodes. *Current Opinion in Chemical Engineering* 2015, 8, 60-68. http://dx.doi.org/10.1016/j.coche.2015.03.001
- 30. Mettela, G.; Kulkarni, G. U., Facet selective etching of Au microcrystallites. *Nano Research* 2015, 8 (9), 2925-2934. http://dx.doi.org/10.1007/s12274-015-0797-8
- 31. Mettela, G.; Kulkarni, G. U., Site selective Cu deposition on Au microcrystallites: corners, edges versus planar surfaces. *Crystengcomm* 2015, 17 (48), 9459-9465. http://dx.doi.org/10.1039/c5ce01574j
- 32. Padmavathy, N.; Vijayaraghavan, R.; Kulkarni, G. U., Solution based rapid synthesis of AgCuO2 at room temperature (vol 4, pg 62746, 2014). *RSC Advances* 2015, 5 (88), 72069-72069. http://dx.doi.org/10.1039/c5ra90078f
- 33. Walia, S.; Gupta, R.; Kulkarni, G. U., Disposable Heater Arrays Using Printed Silver Patterns on Polyethylene Terephthalate for Multipurpose Applications. *Energy Technology* 2015, 3 (4), 359-365. http://dx.doi.org/10.1002/ente.201402204
- 34. Mettela, G.; Bhogra, M.; Waghmare, U. V.; Kulkarni, G. U., Ambient Stable Tetragonal and Orthorhombic Phases in Penta-Twinned Bipyramidal Au Microcrystals. *Journal of the American Chemical Society* 2015, 137 (8), 3024-3030. http://dx.doi.org/10.1021/ja512340m
- 35. Dhar, J.; Swathi, K.; Karothu, D. P.; Narayan, K. S.; Patil, S., Modulation of Electronic and Self-Assembly



- Properties of a Donor-Acceptor-Donor-Based Molecular Materials via Atomistic Approach. *ACS Applied Materials & Interfaces* 2015, 7 (1), 670-681. http://dx.doi.org/10.1021/am506905b
- 36. Harsh, R.; Narayan, K. S., Noise spectroscopy of polymer transistors. *Journal of Applied Physics* 2015, 118 (20), 5. http://dx.doi.org/10.1063/1.4936197
- 37. Senanayak, S. P.; Ashar, A. Z.; Kanimozhi, C.; Patil, S.; Narayan, K. S., Room-temperature bandlike transport and Hall effect in a high-mobility ambipolar polymer. *Physical Review B* 2015, 91 (11), 16. http://dx.doi.org/10.1103/PhysRevB.91.115302
- 38. Singh, R.; Shivanna, R.; Iosifidis, A.; Butt, H. J.; Floudas, G.; Narayan, K. S.; Keivanidis, P. E., Charge versus Energy Transfer Effects in High-Performance Perylene Diimide Photovoltaic Blend Films. *ACS Applied Materials & Interfaces* 2015, 7 (44), 24876-24886. http://dx.doi.org/10.1021/acsami.5b08224
- 39. Chellappan, K. V.; Kandappa, S. K.; Rajaram, S.; Narayan, K. S., Ferroelectric Polymer Matrix for Probing Molecular Organization in Perylene Diimides. *Journal of Physical Chemistry Letters* 2015, 6 (2), 224-229. http://dx.doi.org/10.1021/jz5023976
- 40. Shivanna, R.; Rajaram, S.; Narayan, K. S., Interface engineering for efficient fullerene-free organic solar cells. *Applied Physics Letters* 2015, 106 (12), 5. http://dx.doi.org/10.1063/1.4916216
- 41. Shoaee, S.; Deledalle, F.; Tuladhar, P. S.; Shivanna, R.; Rajaram, S.; Narayan, K. S.; Durrant, J. R., A Comparison of Charge Separation Dynamics in Organic Blend Films Employing Fullerene and Perylene Diimide Electron Acceptors. *Journal of Physical Chemistry Letters* 2015, 6 (1), 201-205. http://dx.doi. org/10.1021/jz502385n
- 42. Jana, M. K.; Singh, A.; Late, D. J.; Rajamathi, C. R.; Biswas, K.; Felser, C.; Waghmare, U. V.; Rao, C. N. R., A combined experimental and theoretical study of the structural, electronic and vibrational properties of bulk and few-layer Td-WTe<sub>2</sub>. *Journal of Physics-Condensed Matter* 2015, 27 (28), 12. http://dx.doi. org/10.1088/0953-8984/27/28/285401
- 43. Bhattacharjee, S.; Samanta, S. K.; Moitra, P.; Pramoda, K.; Kumar, R.; Bhattacharya, S.; Rao, C. N. R., Nanocomposite Made of an Oligo(p-phenylenevinylene)-Based Trihybrid Thixotropic Metallo(organo) gel Comprising Nanoscale Metal-Organic Particles, Carbon Nanohorns, and Silver Nanoparticles. *Chemistry-a European Journal* 2015, 21 (14), 5467-5476. http://dx.doi.org/10.1002/chem.201405522
- 44. Chhetri, M.; Gupta, U.; Yadgarov, L.; Rosentsveig, R.; Tenne, R.; Rao, C. N. R., Beneficial effect of Re doping on the electrochemical HER activity of MoS<sub>2</sub> fullerenes. *Dalton Transactions* 2015, 44 (37), 16399-16404. http://dx.doi.org/10.1039/c5dt02562a
- 45. Dey, S.; Naidu, B. S.; Govindaraj, A.; Rao, C. N. R., Noteworthy performance of La<sub>1-x</sub>Ca<sub>x</sub>MnO<sub>3</sub> perovskites in generating H<sub>-2</sub> and CO by the thermochemical splitting of H<sub>2</sub>O and CO<sub>2</sub>. *Physical Chemistry Chemical Physics* 2015, 17 (1), 122-125. http://dx.doi.org/10.1039/c4cp04578e
- 46. Dey, S.; Naidu, B. S.; Rao, C. N. R., Ln<sub>0.5</sub>A<sub>0.5</sub>MnO<sub>3</sub> (Ln=Lanthanide, A=Ca, Sr) Perovskites Exhibiting Remarkable Performance in the Thermochemical Generation of CO and H<sub>2</sub> from CO<sub>2</sub> and H<sub>2</sub>O. *Chemistry-a European Journal* 2015, 21 (19), 7077-7081. http://dx.doi.org/10.1002/chem.201500442
- 47. Gopalakrishnan, K.; Sultan, S.; Govindaraj, A.; Rao, C. N. R., Supercapacitors based on composites of PANI with nanosheets of nitrogen-doped RGO, BC<sub>1.5</sub>N, MoS<sub>2</sub> and WS<sub>2</sub>. *Nano Energy* 2015, 12, 52-58. http://dx.doi.org/10.1016/j.nanoen.2014.12.005
- 48. Gupta, U.; Naidu, B. S.; Rao, C. N. R., Remarkable effect of Pt nanoparticles on visible light-induced oxygen generation from water catalysed by perovskite oxides. *Dalton Transactions* 2015, 44 (2), 472-474.

- http://dx.doi.org/10.1039/c4dt02732a
- 49. Jagadeeswararao, M.; Dey, S.; Nag, A.; Rao, C. N. R., Visible light-induced hydrogen generation using colloidal (ZnS)<sub>0.4</sub>(AgInS2)<sub>0.6</sub> nanocrystals capped by S<sup>2</sup> ions. *Journal of Materials Chemistry A* 2015, 3 (16), 8276-8279. http://dx.doi.org/10.1039/c5ta01240f
- 50. Kadambi, S. B.; Pramoda, K.; Ramamurty, U.; Rao, C. N. R., Carbon-Nanohorn-Reinforced Polymer Matrix Composites: Synergetic Benefits in Mechanical Properties. *ACS Applied Materials & Interfaces* 2015, 7 (31), 17016-17022. http://dx.doi.org/10.1021/acsami.5b02792
- 51. Kumar, R.; Gopalakrishnan, K.; Ahmad, I.; Rao, C. N. R., BN-Graphene Composites Generated by Covalent Cross-Linking with Organic Linkers. *Advanced Functional Materials* 2015, 25 (37), 5910-5917. http://dx.doi.org/10.1002/adfm.201502166
- 52. Pramoda, K.; Kumar, R.; Rao, C. N. R., Graphene/Single-Walled Carbon Nanotube Composites Generated by Covalent Cross-Linking. *Chemistry-an Asian Journal* 2015, 10 (10), 2147-2152. http://dx.doi.org/10.1002/asia.201500627
- 53. Pramoda, K.; Moses, K.; Maitra, U.; Rao, C. N. R., Superior Performance of a MoS<sup>2</sup>-RGO Composite and a Borocarbonitride in the Electrochemical Detection of Dopamine, Uric Acid and Adenine. *Electroanalysis* 2015, 27 (8), 1892-1898. http://dx.doi.org/10.1002/elan.201500021
- 54. Rao, C. N. R., Let us not damn it all! Current Science 2015, 109 (5), 844-844.
- 55. Rao, C. N. R., Notable Effects of Aliovalent Anion Substitution on the Electronic Structure and Properties of Metal Oxides and Sulfides. *Journal of Physical Chemistry Letters* 2015, 6 (16), 3303-3308. http://dx.doi. org/10.1021/acs.jpclett.5b01006
- 56. Rao, C. N. R.; Gopalakrishnan, K.; Maitra, U., Comparative Study of Potential Applications of Graphene, MoS<sub>2</sub>, and Other Two-Dimensional Materials in Energy Devices, Sensors, and Related Areas. *ACS Applied Materials & Interfaces* 2015, 7 (15), 7809-7832. http://dx.doi.org/10.1021/am509096x
- 57. Rao, C. N. R.; Maitra, U., Inorganic Graphene Analogs. In Annual Review of Materials Research, Vol 45, Clarke, D. R., Ed. *Annual Reviews*: Palo Alto, 2015; Vol. 45, pp 29-62.
- 58. Sreedhara, M. B.; Prasad, B. E.; Moirangthem, M.; Murugavel, R.; Rao, C. N. R., Isolation and characterization of nanosheets containing few layers of the Aurivillius family of oxides and metal-organic compounds. *Journal of Solid State Chemistry* 2015, 224, 21-27. http://dx.doi.org/10.1016/j.jssc.2014.02.020
- 59. Roy, A.; Lingampalli, S. R.; Saha, S.; Rao, C. N. R., Effects of morphology and surface area of the oxide nanostructures on the visible-light induced generation of hydrogen in ZnO(TiO<sub>2</sub>)/Cd<sub>1-x</sub>Zn<sub>x</sub>S and ZnO(TiO<sub>2</sub>)/Pt/Cd<sub>1-x</sub>Zn<sub>x</sub>S heterostructures (x=0.0, 0.2). *Chemical Physics Letters* 2015, 637, 137-142. http://dx.doi.org/10.1016/j.cplett.2015.08.005
- 60. Vasu, K.; Yamijala, S.; Zak, A.; Gopalakrishnan, K.; Pati, S. K.; Rao, C. N. R., Clean WS2 and MoS2 Nanoribbons Generated by Laser-Induced Unzipping of the Nanotubes. *Small* 2015, 11 (32), 3916-3920. http://dx.doi.org/10.1002/smll.201500350
- 61. Kouser, S.; Lingampalli, S. R.; Chithaiah, P.; Roy, A.; Saha, S.; Waghmare, U. V.; Rao, C. N. R., Extraordinary Changes in the Electronic Structure and Properties of CdS and ZnS by Anionic Substitution: Cosubstitution of P and Cl in Place of S. *Angewandte Chemie-International Edition* 2015, 54 (28), 8149-8153. http://dx.doi.org/10.1002/anie.201501532
- 62. Kouser, S.; Thannikoth, A.; Gupta, U.; Waghmare, U. V.; Rao, C. N. R., 2D-GaS as a Photocatalyst for Water Splitting to Produce H2. *Small* 2015, 11 (36), 4723-4730. http://dx.doi.org/10.1002/smll.201501077



- 63. Kumar, N.; Sreedhara, M. B.; Kouser, S.; Waghmare, U. V.; Rao, C. N. R., Effect of Nitrogen Substitution in V<sub>2</sub>O<sub>3</sub> on the Metal-Insulator Transition. *Chemphyschem* 2015, 16 (13), 2745-2750. http://dx.doi.org/10.1002/cphc.201500439
- 64. Muthu, D. V. S.; Teredesai, P.; Saha, S.; Suchitra; Waghmare, U. V.; Sood, A. K.; Rao, C. N. R., Pressure-induced structural phase transitions and phonon anomalies in ReO<sub>3</sub>: Raman and first-principles study. *Physical Review B* 2015, 91 (22), 8. http://dx.doi.org/10.1103/PhysRevB.91.224308
- 65. Anooja, J. B.; Aswathy, P. M.; Varghese, N.; Chandrakanth, C. K.; Kumar, N. D.; Sundaresan, A.; Syamaprasad, U., Influence of rare earth doping on the structural and electro-magnetic properties of SmFeAsO<sub>0.7</sub>F<sub>0.3</sub> iron pnictide. *Inorganic Chemistry Frontiers* 2015, 2 (8), 731-740. http://dx.doi.org/10.1039/c5qi00047e
- 66. Aswathy, P. M.; Anooja, J. B.; Varghese, N.; Chandrakanth, C. K.; Kumar, N. D.; Sundaresan, A.; Syamaprasad, U., Rare earth (RE Ce, Gd) modified Nd1-xRExFeAsO0.7F0.3 superconductor with enhanced magneto-transport properties. *RSC Advances* 2015, 5 (52), 41484-41492. http://dx.doi.org/10.1039/c5ra02499d
- 67. De, C.; Ghara, S.; Sundaresan, A., Effect of internal electric field on ferroelectric polarization in multiferroic TbMnO3. *Solid State Communications* 2015, 205, 61-65. http://dx.doi.org/10.1016/j.ssc.2015.01.002
- 68. De, C.; Sundaresan, A., Possible coexistence of cycloidal phases, magnetic field reversal of polarization, and memory effect in multiferroic R0.5Dy0.5MnO3 (R=Eu and Gd). *Applied Physics Letters* 2015, 107 (5), 5. http://dx.doi.org/10.1063/1.4928126
- 69. Ghara, S.; Yoo, K.; Kim, K. H.; Sundaresan, A., Capacitive and magnetoresistive origin of magnetodielectric effects in Sm-substituted spiral antiferromagnet BiMnFe2O6. *Journal of Applied Physics* 2015, 118 (16), 5. http://dx.doi.org/10.1063/1.4934509
- 70. Roul, B.; Kumar, M.; Bhat, T. N.; Rajpalke, M. K.; Krupanidhi, S. B.; Kumar, N.; Sundaresan, A., Observation of Room Temperature Ferromagnetism in InN Nanostructures. *Journal of Nanoscience and Nanotechnology* 2015, 15 (6), 4426-4430. http://dx.doi.org/10.1166/jnn.2015.9719
- 71. Suresh, V. M.; Bandyopadhyay, A.; Roy, S.; Pati, S. K.; Maji, T. K., Highly Luminescent Microporous Organic Polymer with Lewis Acidic Boron Sites on the Pore Surface: Ratiometric Sensing and Capture of F- Ions. *Chemistry-a European Journal* 2015, 21 (30), 10799-10804. http://dx.doi.org/10.1002/chem.201500406
- 72. Bhattacharya, B.; Haldar, R.; Maity, D. K.; Maji, T. K.; Ghoshal, D., Pillared-bilayer porous coordination polymers of Zn(II): enhanced hydrophobicity of pore surface by changing the pillar functionality. *Crystengcomm* 2015, 17 (18), 3478-3486. http://dx.doi.org/10.1039/c5ce00143a
- 73. Datta, A.; Das, K.; Massera, C.; Clegg, J. K.; Pfrunder, M. C.; Garribba, E.; Huang, J. H.; Sinha, C.; Maji, T. K.; Akitsu, T.; Orita, S., A 2-D coordination polymer incorporating cobalt(II), 2-sulfoterephthalate and the flexible bridging ligand 1,3-di(4-pyridyl)propane. *Inorganic Chemistry Frontiers* 2015, 2 (2), 157-163. http://dx.doi.org/10.1039/c4qi00201f
- 74. Goura, J.; Walsh, J. P. S.; Tuna, F.; Halder, R.; Maji, T. K.; Chandrasekhar, V., P-C Bond Cleavage-Assisted Lanthanide Phosphate Coordination Polymers. *Crystal Growth & Design* 2015, 15 (6), 2555-2560. http://dx.doi.org/10.1021/cg5017005
- 75. Haldar, R.; Gurunatha, K. L.; Sikdar, N.; Maji, T. K., 1D chains, 2D networks and 3D interdigitated frameworks of isoorotic acid or 4,4'-bipyridyl and isoorotic acid: syntheses, structures, and sorption properties. *Inorganic Chemistry Frontiers* 2015, 2 (3), 278-289. http://dx.doi.org/10.1039/c4qi00129j

- 76. Haldar, R.; Gurunatha, K. L.; Sikdar, N.; Maji, T. K., 1D chains, 2D networks and 3D interdigitated frameworks of isoorotic acid or 4,4 '-bipyridyl and isoorotic acid: syntheses, structures, and sorption properties (vol 2, pg 278, 2015). *Inorganic Chemistry Frontiers* 2015, 2 (5), 485-485. http://dx.doi.org/10.1039/c5qi90011e
- 77. Haldar, R.; Sikdar, N.; Maji, T. K., Interpenetration in coordination polymers: structural diversities toward porous functional materials. *Materials Today* 2015, 18 (2), 97-116. http://dx.doi.org/10.1016/j. mattod.2014.10.038
- 78. Jayaramulu, K.; Suresh, V. M.; Maji, T. K., Stabilization of Cu2O nanoparticles on a 2D metal-organic framework for catalytic Huisgen 1,3-dipolar cycloaddition reaction. *Dalton Transactions* 2015, 44 (1), 83-86. http://dx.doi.org/10.1039/c4dt02661f
- 79. Mukhopadhyay, R. D.; Praveen, V. K.; Hazra, A.; Maji, T. K.; Ajayaghosh, A., Light driven mesoscale assembly of a coordination polymeric gelator into flowers and stars with distinct properties. *Chemical Science* 2015, 6 (11), 6583-6591. http://dx.doi.org/10.1039/c5sc02233a
- 80. Prasad, K.; Haldara, R.; Maji, T. K., Rational design of a pyrene based luminescent porous supramolecular framework: excimer emission and energy transfer. *RSC Advances* 2015, 5 (92), 74986-74993. http://dx.doi.org/10.1039/c5ra14267a
- 81. Suresh, V. M.; De, A.; Maji, T. K., High aspect ratio, processable coordination polymer gel nanotubes based on an AIE-active LMWG with tunable emission. *Chemical Communications* 2015, 51 (78), 14678-14681. http://dx.doi.org/10.1039/c5cc05453b
- 82. Sutar, P.; Suresh, V. M.; Maji, T. K., Tunable emission in lanthanide coordination polymer gels based on a rationally designed blue emissive gelator. *Chemical Communications* 2015, 51 (48), 9876-9879. http://dx.doi.org/10.1039/c5cc02709h
- 83. Kumari, G.; Patil, N. R.; Bhadram, V. S.; Haldar, R.; Bonakala, S.; Maji, T. K.; Narayana, C., Understanding guest and pressure-induced porosity through structural transition in flexible interpenetrated MOF by Raman spectroscopy. *Journal of Raman Spectroscopy* 2016, 47 (2), 149-155. http://dx.doi.org/10.1002/jrs.4766
- 84. Singh, V.; Mehta, B. R.; Sengar, S. K.; Kulriya, P. K.; Khan, S. A.; Shivaprasad, S. M., Enhanced Hydrogenation Properties of Size Selected Pd-C Core-Shell Nanoparticles; Effect of Carbon Shell Thickness. *Journal of Physical Chemistry C* 2015, 119 (25), 14455-14460. http://dx.doi.org/10.1021/acs.jpcc.5b04205
- 85. Sydam, R.; Deepa, M.; Shivaprasad, S. M.; Srivastava, A. K., A WO3-poly(butyl viologen) layer-by-layer film/ruthenium purple film based electrochromic device switching by 1 volt application. *Solar Energy Materials and Solar Cells* 2015, 132, 148-161. http://dx.doi.org/10.1016/j.solmat.2014.08.034
- 86. Haque, Z.; Thakur, G. S.; Ghara, S.; Gupta, L. C.; Sundaresan, A.; Ganguli, A. K., Structural and magnetic properties of a new and ordered quaternary alloy MnNiCuSb (SG: F(4)over-bar3m). *Journal of Magnetism and Magnetic Materials* 2016, 397, 315-318. http://dx.doi.org/10.1016/j.jmmm.2015.08.114

# **Conference Paper**

1. Varun Thakur, Sanjay Kumar Nayak, Kodihalli Keeriti Nagaraja, and S. M. Shivaprasad, Improved structural quality of GaN nanowall network grown on pre-nitrided c-sapphire Emerging Electronics (ICEE), **2014 IEEE 2nd International Conference**, DOI: 10.1109/ICEmElec.2014.7151177



# **Engineering Mechanics Unit (EMU)**

- 1. Dabade, V.; Marath, N. K.; Subramanian, G., Effects of inertia and viscoelasticity on sedimenting anisotropic particles. *Journal of Fluid Mechanics* 2015, 778, 56. http://dx.doi.org/10.1017/jfm.2015.360
- 2. Kasbaoui, M. H.; Koch, D. L.; Subramanian, G.; Desjardins, O., Preferential concentration driven instability of sheared gas-solid suspensions. *Journal of Fluid Mechanics* 2015, 770, 85-123. http://dx.doi.org/10.1017/jfm.2015.136
- 3. Krishnamurthy, D.; Subramanian, G., Collective motion in a suspension of micro-swimmers that run-and-tumble and rotary diffuse. *Journal of Fluid Mechanics* 2015, 781, 422-466. http://dx.doi.org/10.1017/jfm.2015.473
- 4. Alam, M.; Mahajan, A.; Shivanna, D., On Knudsen-minimum effect and temperature bimodality in a dilute granular Poiseuille flow. *Journal of Fluid Mechanics* 2015, 782, 99-126. http://dx.doi.org/10.1017/jfm.2015.523
- 5. Reddy, M. H. L.; Alam, M., Plane shock waves and Haff's law in a granular gas. Journal of Fluid Mechanics 2015, 779, 15. http://dx.doi.org/10.1017/jfm.2015.455
- 6. Narasimha, R., The 'historic' storm at the Mumbai Science Congress. *Current Science* 2015, 108 (4), 471-472.
- 7. Narasimha, R.; Balakrishnan, N., A. P. J. Abdul Kalam (1931-2015). *Current Science* 2015, 109 (4), 814-820.
- 8. Rakshith, B. R.; Deshpande, S. M.; Narasimha, R.; Praveen, C., Optimal Low-Drag Wing Planforms for Tractor-Configuration Propeller-Driven Aircraft. *Journal of Aircraft* 2015, 52 (6), 1791-1801. http://dx.doi.org/10.2514/1.c032997
- 9. Singh, S. K.; Ansumali, S., Fokker-Planck model of hydrodynamics. *Physical Review E* 2015, 91 (3), 7. http://dx.doi.org/10.1103/PhysRevE.91.033303
- 10. Vishwanath, K. P.; Dasgupta, R.; Govindarajan, R.; Sreenivas, K. R., The Effect of Initial Momentum Flux on the Circular Hydraulic Jump. *Journal of Fluids Engineering-Transactions of the ASME* 2015, 137 (6), 7. http://dx.doi.org/10.1115/1.4029725

#### **Evolutionary and Organismal Biology Unit (EOBU)**

- 1. Dey, S.; Goswarni, B.; Joshi, A., A possible mechanism for the attainment of out-of-phase periodic dynamics in two chaotic subpopulations coupled at low dispersal rate. *Journal of Theoretical Biology* 2015, 367, 100-110. http://dx.doi.org/10.1016/j.jtbi.2014.11.028
- 2. Herlekar, I.; Joshi, A., In Conversation. Current Science 2015, 108 (10), 1838-1840.
- 3. Prasad, N. G.; Dey, S.; Joshi, A.; Vidya, T. N. C., Rethinking inheritance, yet again: inheritomes, contextomes and dynamic phenotypes. *Journal of Genetics* 2015, 94 (3), 367-376. http://dx.doi.org/10.1007/s12041-015-0554-5
- 4. Prasad, N. G.; Joshi, A., Remarks on the article on life-history traits in Drosophila populations selected for rapid development by Yadav and Sharma. *Journal of Experimental Biology* 2015, 218 (2), 326-327. http://dx.doi.org/10.1242/jeb.117366
- 5. Das, A.; Holmes, T. C.; Sheeba, V., dTRPA1 Modulates Afternoon Peak of Activity of Fruit Flies *Drosophila melanogaster*. *PLoS One* 2015, 10 (7), 21. http://dx.doi.org/10.1371/journal.pone.0134213

- 6. Gogna, N.; Singh, V. J.; Sheeba, V.; Dorai, K., NMR-based investigation of the *Drosophila melanogaster* metabolome under the influence of daily cycles of light and temperature. *Molecular Biosystems* 2015, 11 (12), 3305-3315. http://dx.doi.org/10.1039/c5mb00386e
- 7. Keerthipriya, P.; Tewari, R.; Vidya, T. N. C., Lateralization in Trunk and Forefoot Movements in a Population of Free-Ranging Asian Elephants (Elephas maximus). *Journal of Comparative Psychology* 2015, 129 (4), 377-387. http://dx.doi.org/10.1037/com0000013
- 8. Lone, S. R.; Venkataraman, A.; Srivastava, M.; Potdar, S.; Sharma, V. K., Or47b-neurons promote malemating success in Drosophila. *Biology Letters* 2015, 11 (5), 5. http://dx.doi.org/10.1098/rsbl.2015.0292
- 9. Vartak, V. R.; Varma, V.; Sharma, V. K., Effects of polygamy on the activity/rest rhythm of male fruit flies *Drosophila melanogaster*. *Science of Nature* 2015, 102 (1-2), 11. http://dx.doi.org/10.1007/s00114-014-1252-5
- 10. Yadav, P.; Choudhury, D.; Sadanandappa, M. K.; Sharma, V. K., Extent of mismatch between the period of circadian clocks and light/dark cycles determines time-to-emergence in fruit flies. *Insect Science* 2015, 22 (4), 569-577. http://dx.doi.org/10.1111/1744-7917.12126
- 11. Yadav, P.; Sharma, V. K., Response to 'Remarks on the article on life-history traits in Drosophila populations selected for rapid development by Yadav and Sharma'. *Journal of Experimental Biology* 2015, 218 (2), 327-328. http://dx.doi.org/10.1242/jeb.117507
- 12. Iyengar, A.; Kulkarni, R.; Vidya, T. N. C., Koinophilia and human facial attractiveness. *Resonance* **2015**, *20*, 311-319.
- 13. Kundu, P.; Venkitachalam, S.; Vidya, T. N. C., Venom evolution in animals. *Resonance* 2015, 20, 617-627.

# Molecular Biology and Genetics Unit (MBGU)

- 1. Ballut, L.; Violot, S.; Shivakumaraswamy, S.; Thota, L. P.; Sathya, M.; Kunala, J.; Dijkstra, B. W.; Terreux, R.; Haser, R.; Balaram, H.; Aghajari, N., Active site coupling in Plasmodium falciparum GMP synthetase is triggered by domain rotation. *Nature Communications* 2015, 6, 13. http://dx.doi.org/10.1038/ncomms9930
- 2. Bandyopadhyay, D.; Murthy, M. R. N.; Balaram, H.; Balaram, P., Probing the role of highly conserved residues in triosephosphate isomerase-analysis of site specific mutants at positions 64 and 75 in the Plasmodial enzyme. *FEBS Journal* 2015, 282 (20), 3863-3882. http://dx.doi.org/10.1111/febs.13384
- 3. Karnawat, V.; Gogia, S.; Balaram, H.; Puranik, M., Differential Distortion of Purine Substrates by Human and Plasmodium falciparum Hypoxanthine-Guanine Phosphoribosyltransferase to Catalyse the Formation of Mononucleotides. *Chemphyschem* 2015, 16 (10), 2172-2181. http://dx.doi.org/10.1002/cphc.201500084
- 4. Karnawat, V.; Gogia, S.; Balaram, H.; Puranik, M., Deciphering Differential Distortion of Purine Substrates by Human and Plasmodium falciparum HGPRT. *FASEB Journal* 2015, 29, 1.
- 5. Srinivasan, B.; Nagappa, L. K.; Shukla, A.; Balaram, H., Prediction of substrate specificity and preliminary kinetic characterization of the hypothetical protein PVX\_123945 from Plasmodium vivax. *Experimental Parasitology* 2015, 151, 56-63. http://dx.doi.org/10.1016/j.exppara.2015.01.013
- 6. Nishant, K. T.; Sanyal, K., The good, the bad, and the ugly: How to protect chromosome stability from potential threats A report on the Chromosome Stability Meeting, Bangalore, India, 14-17 December, 2014. *Bioessays* 2015, 37 (7), 717-720. http://dx.doi.org/10.1002/bies.201500023



- 7. Suryanarayanan, T. S.; Gopalan, V.; Sahal, D.; Sanyal, K., Establishing a national fungal genetic resource to enhance the bioeconomy. *Current Science* 2015, 109 (6), 1033-1037.
- 8. Sutradhar, S.; Yadav, V.; Sridhar, S.; Sreekumar, L.; Bhattacharyya, D.; Ghosh, S. K.; Paul, R.; Sanyal, K., A comprehensive model to predict mitotic division in budding yeasts. *Molecular Biology of the Cell* 2015, 26 (22), 3954-3965. http://dx.doi.org/10.1091/mbc.E15-04-0236
- 9. Varshney, N.; Schaekel, A.; Singha, R.; Chakraborty, T.; van Wijlick, L.; Ernst, J. F.; Sanyal, K., A Surprising Role for the Sch9 Protein Kinase in Chromosome Segregation in Candida albicans. *Genetics* 2015, 199 (3), 671-+. http://dx.doi.org/10.1534/genetics.114.173542
- 10. Andrews, P. W.; Baker, D.; Benvinisty, N.; Miranda, B.; Bruce, K.; Brustle, O.; Choi, M.; Choi, Y. M.; Crook, J. M.; de Sousa, P. A.; Dvorak, P.; Freund, C.; Firpo, M.; Furue, M. K.; Gokhale, P.; Ha, H. Y.; Han, E.; Haupt, S.; Healy, L.; Hei, D. J.; Hovatta, O.; Hunt, C.; Hwang, S. M.; Inamdar, M. S.; Isasi, R. M.; Jaconi, M.; Jekerle, V.; Kamthorn, P.; Kibbey, M. C.; Knezevic, I.; Knowles, B. B.; Koo, S. K.; Laabi, Y.; Leopoldo, L.; Liu, P.; Lomax, G. P.; Loring, J. F.; Ludwig, T. E.; Montgomery, K.; Mummery, C.; Nagy, A.; Nakamura, Y.; Nakatsuji, N.; Oh, S.; Oh, S. K.; Otonkoski, T.; Pera, M.; Peschanski, M.; Pranke, P.; Rajala, K. M.; Rao, M.; Ruttachuk, R.; Reubinoff, B.; Ricco, L.; Rooke, H.; Sipp, D.; Stacey, G. N.; Suemori, H.; Takahashi, T. A.; Takada, K.; Talib, S.; Tannenbaum, S.; Yuan, B. Z.; Zeng, F.; Zhou, Q., Points to consider in the development of seed stocks of pluripotent stem cells for clinical applications: International Stem Cell Banking Initiative (ISCBI). *Regenerative Medicine* 2015, 10 (2), 1-44. http://dx.doi.org/10.2217/rme.14.93
- 11. Gupta, N.; Madapura, M. P.; Bhat, U. A.; Rao, M. R. S., Mapping of Post-translational Modifications of Transition Proteins, TP1 and TP2, and Identification of Protein Arginine Methyltransferase 4 and Lysine Methyltransferase 7 as Methyltransferase for TP2. *Journal of Biological Chemistry* 2015, 290 (19), 12101-12122. http://dx.doi.org/10.1074/jbc.M114.620443
- 12. Mishra, L. N.; Gupta, N.; Rao, S. M. R., Mapping of post-translational modifications of spermatid-specific linker histone H1-like protein, HILS1. *Journal of Proteomics* 2015, 128, 218-230. http://dx.doi.org/10.1016/j.jprot.2015.08.001
- 13. Dilipkumar, S.; Manjithaya, R.; Mondal, P. P., Multispectral Bayesian reconstruction technique for real-time two color fluorescence microscopy. *RSC Advances* 2015, 5 (17), 13175-13183. http://dx.doi.org/10.1039/c4ra15225e
- 14. Rai, S.; Manjithaya, R., Fluorescence microscopy: A tool to study autophagy. *AIP Advances* 2015, 5 (8), 8. http://dx.doi.org/10.1063/1.4928185
- 15. Rajasekhar, K.; Suresh, S. N.; Manjithaya, R.; Govindaraju, T., Rationally Designed Peptidomimetic Modulators of A beta Toxicity in Alzheimer's Disease. *Scientific Reports* 2015, 5, 9. http://dx.doi.org/10.1038/srep08139
- 16. Li, F.; Shanmugam, M. K.; Siveen, K. S.; Wang, F.; Ong, T. H.; Loo, S. Y.; Swamy, M. M. M.; Mandal, S.; Kumar, A. P.; Goh, B. C.; Kundu, T.; Ahn, K. S.; Wang, L. Z.; Hui, K. M.; Sethi, G., Garcinol sensitizes human head and neck carcinoma to cisplatin in a xenograft mouse model despite downregulation of proliferative biomarkers. *Oncotarget* 2015, 6 (7), 5147-5163.
- 17. Naiya, G.; Kaypee, S.; Kundu, T. K.; Roy, S., A Constrained Helical Peptide Against S100A4 Inhibits Cell Motility in Tumor Cells. *Chemical Biology & Drug Design* 2015, 86 (4), 945-950. http://dx.doi.org/10.1111/cbdd.12553
- 18. Selvi, B. R.; Swaminathan, A.; Maheshwari, U.; Nagabhushana, A.; Mishra, R. K.; Kundu, T. K., CARM1 regulates astroglial lineage through transcriptional regulation of Nanog and posttranscriptional

- regulation by miR92a. *Molecular Biology of the Cell* 2015, 26 (2), 316-326. http://dx.doi.org/10.1091/mbc. E14-01-0019
- 19. Wu, M.; Kim, S. H.; Datta, I.; Levin, A.; Dyson, G.; Li, J.; Kaypee, S.; Swamy, M. M.; Gupta, N.; Kwon, H. J.; Menon, M.; Kundu, T. K.; Reddy, G. P. V., Hydrazinobenzoylcurcumin inhibits androgen receptor activity and growth of castration-resistant prostate cancer in mice. *Oncotarget* 2015, 6 (8), 6136-6150.
- 20. Chaturbedy, P.; Kumar, M.; Salikolimi, K.; Das, S.; Sinha, S. H.; Chatterjee, S.; Suma, B. S.; Kundu, T. K.; Eswaramoorthy, M., Shape-directed compartmentalized delivery of a nanoparticle-conjugated small-molecule activator of an epigenetic enzyme in the brain. *Journal of Controlled Release* 2015, 217, 151-159. http://dx.doi.org/10.1016/j.jconrel.2015.08.043
- 21. Maity, D.; Raj, A.; Karthigeyan, D.; Kundu, T. K.; Govindaraju, T., A switch-on near-infrared fluorescence-ready probe for Cu(I): live cell imaging. *Supramolecular Chemistry* 2015, 27 (9), 589-594. http://dx.doi.org/10.1080/10610278.2015.1041953
- 22. Mishra, M.; Varghese, R. K.; Verma, A.; Das, S.; Aguiar, R. S.; Tanuri, A.; Mahadevan, A.; Shankar, S. K.; Satishchandra, P.; Ranga, U., Genetic diversity and proviral DNA load in different neural compartments of HIV-1 subtype C infection. *Journal of Neurovirology* 2015, 21 (4), 399-414. http://dx.doi.org/10.1007/s13365-015-0328-0
- 23. Ramana, L. N.; Sharma, S.; Sethuraman, S.; Ranga, U.; Krishnan, U. M., Stealth anti-CD4 conjugated immunoliposomes with dual antiretroviral drugs Modern Trojan horses to combat HIV. European *Journal of Pharmaceutics and Biopharmaceutics* 2015, 89, 300-311. http://dx.doi.org/10.1016/j.ejpb.2014.11.021
- 24. Fatima, R.; Akhade, V. S.; Pal, D.; Rao, S. M., Long noncoding RNAs in development and cancer: potential biomarkers and therapeutic targets. *Molecular and Cellular Therapies* 2015, 3 (1), 1-19. http://dx.doi. org/10.1186/s40591-015-0042-6
- 25. Akhade, V. S.; Dighe, S. N.; Kataruka, S.; Rao, M. R. S., Mechanism of Wnt signaling induced down regulation of mrhl long non-coding RNA in mouse spermatogonial cells. *Nucleic Acids Research* 2015. http://dx.doi.org/10.1093/nar/gkv1023

#### **Book chapters**

- 1. Senapati, P.; Sudarshan, D.; Gadad, S. S.; Shandilya, J.; Swaminathan, V.; Kundu, T. K., Methods to Study Histone Chaperone Function in Nucleosome Assembly and Chromatin Transcription. In *Chromatin Protocols*, Chellappan, P. S., Ed. Springer New York: New York, NY, 2015; pp 375-394, 978-1-4939-2474-5.
- Kumari, S.; Das, C.; Sikder, S.; Kumar, M.; Bachu, M.; Ranga, U.; Kundu, T. K., Identification and Characterization of Nonhistone Chromatin Proteins: Human Positive Coactivator 4 as a Candidate. In *Chromatin Protocols*, Chellappan, P. S., Ed. Springer New York: New York, NY, 2015; pp 245-272, 978-1-4939-2474-5.

### **New Chemistry Unit (NCU)**

1. Avinash, M. B.; Raut, D.; Mishra, M. K.; Ramamurty, U.; Govindaraju, T., Bioinspired Reductionistic Peptide Engineering for Exceptional Mechanical Properties. *Scientific Reports* 2015, 5, 8. http://dx.doi.org/10.1038/srep16070



- 2. Narayanaswamy, N.; Suresh, G.; Priyakumar, U. D.; Govindaraju, T., Double zipper helical assembly of deoxyoligonucleotides: mutual templating and chiral imprinting to form hybrid DNA ensembles. *Chemical Communications* 2015, 51 (25), 5493-5496. http://dx.doi.org/10.1039/c4cc06759b
- 3. Narayanaswamy, N.; Unnikrishnan, M.; Gupta, M.; Govindaraju, T., Fluorescence reporting of G-quadruplex structures and modulating their DNAzyme activity using polyethylenimine-pyrene conjugate. *Bioorganic & Medicinal Chemistry Letters* 2015, 25 (11), 2395-2400. http://dx.doi.org/10.1016/j. bmcl.2015.04.012
- 4. Pandeeswar, M.; Govindaraju, T., Bioinspired Nanoarchitectonics of Naphthalene Diimide to Access 2D Sheets of Tunable Size, Shape, and Optoelectronic Properties. *Journal of Inorganic and Organometallic Polymers and Materials* 2015, 25 (2), 293-300. http://dx.doi.org/10.1007/s10904-014-0144-7
- 5. Pandeeswar, M.; Khare, H.; Ramakumar, S.; Govindaraju, T., Crystallographic insight-guided nanoarchitectonics and conductivity modulation of an n-type organic semiconductor through peptide conjugation. *Chemical Communications* 2015, 51 (39), 8315-8318. http://dx.doi.org/10.1039/c5cc01996f
- 6. Rajasekhar, K.; Chakrabarti, M.; Govindaraju, T., Function and toxicity of amyloid beta and recent therapeutic interventions targeting amyloid beta in Alzheimer's disease. *Chemical Communications* 2015, 51 (70), 13434-13450. http://dx.doi.org/10.1039/c5cc05264e
- 7. Maity, D.; Raj, A.; Karthigeyan, D.; Kundu, T. K.; Govindaraju, T., A switch-on near-infrared fluorescence-ready probe for Cu(I): live cell imaging. *Supramolecular Chemistry* 2015, 27 (9), 589-594. http://dx.doi.org/10.1080/10610278.2015.1041953
- 8. Acharya, A.; Kumar, S. V.; Saraiah, B.; Ila, H., One-Pot Synthesis of Functionalized Benzo b thiophenes and Their Hetero-Fused Analogues via Intramolecular Copper-Catalyzed S-Arylation of In Situ Generated Enethiolates. *Journal of Organic Chemistry* 2015, 80 (5), 2884-2892. http://dx.doi.org/10.1021/acs.joc.5b00032
- 9. Acharya, A.; Parameshwarappa, G.; Saraiah, B.; Ila, H., Sequential One-Pot Synthesis of Tri- and Tetrasubstituted Thiophenes and Fluorescent Push Pull Thiophene Acrylates Involving (Het)aryl Dithioesters as Thiocarbonyl Precursors. *Journal of Organic Chemistry* 2015, 80 (1), 414-427. http://dx.doi.org/10.1021/jo502429c
- 10. Ila, H., Priorities for Science in India: support the bulk of students. *Nature* 2015, 521 (7551), 152-152.
- 11. Ghosh, C.; Manjunath, G. B.; Konai, M. M.; Uppu, D.; Hoque, J.; Paramanandham, K.; Shome, B. R.; Haldar, J., Aryl-Alkyl-Lysines: Agents That Kill Planktonic Cells, Persister Cells, Biofilms of MRSA and Protect Mice from Skin-Infection. *PLoS One* 2015, 10 (12), 19. http://dx.doi.org/10.1371/journal. pone.0144094
- 12. Hoque, J.; Akkapeddi, P.; Yadav, V.; Manjunath, G. B.; Uppu, D.; Konai, M. M.; Yarlagadda, V.; Sanyal, K.; Haldar, J., Broad Spectrum Antibacterial and Antifungal Polymeric Paint Materials: Synthesis, Structure-Activity Relationship, and Membrane-Active Mode of Action. *ACS Applied Materials & Interfaces* 2015, 7 (3), 1804-1815. http://dx.doi.org/10.1021/am507482y
- 13. Hoque, J.; Konai, M. M.; Gonuguntla, S.; Manjunath, G. B.; Samaddar, S.; Yarlagadda, V.; Haldar, J., Membrane Active Small Molecules Show Selective Broad Spectrum Antibacterial Activity with No Detectable Resistance and Eradicate Biofilms. *Journal of Medicinal Chemistry* 2015, 58 (14), 5486-5500. http://dx.doi.org/10.1021/acs.jmedchem.5b00443
- 14. Hoque, J.; Konai, M. M.; Samaddar, S.; Gonuguntala, S.; Manjunath, G. B.; Ghosh, C.; Haldar, J., Selective and broad spectrum amphiphilic small molecules to combat bacterial resistance and eradicate biofilms.

ANNUAL REPORT 2015-16

- Chemical Communications 2015, 51 (71), 13670-13673. http://dx.doi.org/10.1039/c5cc05159b
- 15. Konai, M. M.; Adhikary, U.; Samaddar, S.; Ghosh, C.; Haldar, J., Structure-Activity Relationship of Amino Acid Tunable Lipidated Norspermidine Conjugates: Disrupting Biofilms with Potent Activity against Bacterial Persisters. *Bioconjugate Chemistry* 2015, 26 (12), 2442-2453. http://dx.doi.org/10.1021/acs.bioconjchem.5b00494
- 16. Konai, M. M.; Haldar, J., Lysine-Based Small Molecules That Disrupt Biofilms and Kill both Actively Growing Planktonic and Nondividing Stationary Phase Bacteria. *ACS Infectious Diseases* 2015, 1 (10), 469-478. http://dx.doi.org/10.1021/acsinfecdis.5b00056
- 17. Uppu, D.; Ghosh, C.; Haldar, J., Surviving sepsis in the era of antibiotic resistance: Are there any alternative approaches to antibiotic therapy? *Microbial Pathogenesis* 2015, 80, 7-13. http://dx.doi.org/10.1016/j. micpath.2015.02.001
- 18. Uppu, D.; Manjunath, G. B.; Yarlagadda, V.; Kaviyil, J. E.; Ravikumar, R.; Paramanandham, K.; Shome, B. R.; Haldar, J., Membrane-Active Macromolecules Resensitize NDM-1 Gram-Negative Clinical Isolates to Tetracycline Antibiotics. *PLoS One* 2015, 10 (3), 16. http://dx.doi.org/10.1371/journal.pone.0119422
- 19. Yarlagadda, V.; Konai, M. M.; Manjunath, G. B.; Ghosh, C.; Haldar, J., Tackling vancomycin-resistant bacteria with 'lipophilic-vancomycin-carbohydrate conjugates'. *Journal of Antibiotics* 2015, 68 (5), 302-312. http://dx.doi.org/10.1038/ja.2014.144
- 20. Yarlagadda, V.; Konai, M. M.; Manjunath, G. B.; Prakash, R. G.; Mani, B.; Paramanandham, K.; Ranjan, S. B.; Ravikumar, R.; Chakraborty, S. P.; Roy, S.; Haldar, J., In vivo antibacterial activity and pharmacological properties of the membrane-active glycopeptide antibiotic YV11455. *International Journal of Antimicrobial Agents* 2015, 45 (6), 627-634. http://dx.doi.org/10.1016/j.ijantimicag.2015.02.013
- 21. Yarlagadda, V.; Konai, M. M.; Paramanandham, K.; Nimita, V. C.; Shome, B. R.; Haldar, J., In vivo efficacy and pharmacological properties of a novel glycopeptide (W4465) against vancomycin-intermediate Staphylococcus aureus. *International Journal of Antimicrobial Agents* 2015, 46 (4), 446-450. http://dx.doi. org/10.1016/j.ijantimicag.2015.05.014
- 22. Yarlagadda, V.; Samaddar, S.; Paramanandham, K.; Shome, B. R.; Haldar, J., Membrane Disruption and Enhanced Inhibition of Cell-Wall Biosynthesis: A Synergistic Approach to Tackle Vancomycin-Resistant Bacteria. *Angewandte Chemie-International Edition* 2015, 54 (46), 13644-13649. http://dx.doi. org/10.1002/anie.201507567
- 23. Yarlagadda, V.; Sarkar, P.; Manjunath, G. B.; Haldar, J., Lipophilic vancomycin aglycon dimer with high activity against vancomycin-resistant bacteria. *Bioorganic & Medicinal Chemistry Letters* 2015, 25 (23), 5477-5480. http://dx.doi.org/10.1016/j.bmcl.2015.10.083
- 24. Chatterjee, A.; Biswas, K., Solution-Based Synthesis of Layered Intergrowth Compounds of the Homologous PbmBi2nTe3n+m Series as Nanosheets. *Angewandte Chemie-International Edition* 2015, 54 (19), 5623-5627. http://dx.doi.org/10.1002/anie.201500281
- 25. Guin, S. N.; Biswas, K., Sb deficiencies control hole transport and boost the thermoelectric performance of p-type AgSbSe2. *Journal of Materials Chemistry C* 2015, 3 (40), 10415-10421. http://dx.doi.org/10.1039/c5tc01429h
- 26. Guin, S. N.; Biswas, K., Temperature driven p-n-p type conduction switching materials: current trends and future directions. *Physical Chemistry Chemical Physics* 2015, 17 (16), 10316-10325. http://dx.doi.org/10.1039/c4cp06088a



- 27. Guin, S. N.; Srihari, V.; Biswas, K., Promising thermoelectric performance in n-type AgBiSe2: effect of aliovalent anion doping. *Journal of Materials Chemistry A* 2015, 3 (2), 648-655. http://dx.doi.org/10.1039/c4ta04912h
- 28. Shanker, G. S.; Swarnkar, A.; Chatterjee, A.; Chakraborty, S.; Phukan, M.; Parveen, N.; Biswas, K.; Nag, A., Electronic grade and flexible semiconductor film employing oriented attachment of colloidal ligand-free PbS and PbSe nanocrystals at room temperature. *Nanoscale* 2015, 7 (20), 9204-9214. http://dx.doi. org/10.1039/c5nr01016k
- 29. Perunnal, S.; Roychowdhury, S.; Negi, D. S.; Datta, R.; Biswas, K., High Thermoelectric Performance and Enhanced Mechanical Stability of p-type Ge1-xSbxTe. *Chemistry of Materials* 2015, 27 (20), 7171-7178. http://dx.doi.org/10.1021/acs.chemmater.5b03434
- 30. Roychowdhury, S.; Shenoy, U. S.; Waghmare, U. V.; Biswas, K., Tailoring of Electronic Structure and Thermoelectric Properties of a Topological Crystalline Insulator by Chemical Doping. *Angewandte Chemie-International Edition* 2015, 54 (50), 15241-15245. http://dx.doi.org/10.1002/anie.201508492
- 31. Banik, A.; Shenoy, U. S.; Anand, S.; Waghmare, U. V.; Biswas, K., Mg Alloying in SnTe Facilitates Valence Band Convergence and Optimizes Thermoelectric Properties. *Chemistry of Materials* 2015, 27 (2), 581-587. http://dx.doi.org/10.1021/cm504112m
- 32. Jana, M. K.; Singh, A.; Late, D. J.; Rajamathi, C. R.; Biswas, K.; Felser, C.; Waghmare, U. V.; Rao, C. N. R., A combined experimental and theoretical study of the structural, electronic and vibrational properties of bulk and few-layer Td-WTe2. *Journal of Physics-Condensed Matter* 2015, 27 (28), 12. http://dx.doi. org/10.1088/0953-8984/27/28/285401
- 33. Viswanatha, R.; Waghmare, U. V., Theme Issue on Electronic Structure of Nanostructures and Correlated Nanomaterials: Theory and Experiment. *Pramana-Journal of Physics* 2015, 84 (6), 945-946. http://dx.doi. org/10.1007/s12043-015-0991-y
- 34. Bhattacharjee, S.; Samanta, S. K.; Moitra, P.; Pramoda, K.; Kumar, R.; Bhattacharya, S.; Rao, C. N. R., Nanocomposite Made of an Oligo(p-phenylenevinylene)-Based Trihybrid Thixotropic Metallo(organo) gel Comprising Nanoscale Metal-Organic Particles, Carbon Nanohorns, and Silver Nanoparticles. *Chemistry-a European Journal* 2015, 21 (14), 5467-5476. http://dx.doi.org/10.1002/chem.201405522
- 35. Chhetri, M.; Gupta, U.; Yadgarov, L.; Rosentsveig, R.; Tenne, R.; Rao, C. N. R., Beneficial effect of Re doping on the electrochemical HER activity of MoS2 fullerenes. *Dalton Transactions* 2015, 44 (37), 16399-16404. http://dx.doi.org/10.1039/c5dt02562a
- 36. Dey, S.; Naidu, B. S.; Govindaraj, A.; Rao, C. N. R., Noteworthy performance of La1-xCaxMnO3 perovskites in generating H-2 and CO by the thermochemical splitting of H2O and CO2. *Physical Chemistry Chemical Physics* 2015, 17 (1), 122-125. http://dx.doi.org/10.1039/c4cp04578e
- 37. Dey, S.; Naidu, B. S.; Rao, C. N. R., Ln(0.5)A(0.5)MnO(3) (Ln=Lanthanide, A=Ca, Sr) Perovskites Exhibiting Remarkable Performance in the Thermochemical Generation of CO and H-2 from CO2 and H2O. *Chemistry-a European Journal* 2015, 21 (19), 7077-7081. http://dx.doi.org/10.1002/chem.201500442
- 38. Gopalakrishnan, K.; Sultan, S.; Govindaraj, A.; Rao, C. N. R., Supercapacitors based on composites of PANI with nanosheets of nitrogen-doped RGO, BC1.5N, MoS2 and WS2. *Nano Energy* 2015, 12, 52-58. http://dx.doi.org/10.1016/j.nanoen.2014.12.005
- 39. Gupta, U.; Naidu, B. S.; Rao, C. N. R., Remarkable effect of Pt nanoparticles on visible light-induced oxygen generation from water catalysed by perovskite oxides. *Dalton Transactions* 2015, 44 (2), 472-474.

- http://dx.doi.org/10.1039/c4dt02732a
- 40. Jagadeeswararao, M.; Dey, S.; Nag, A.; Rao, C. N. R., Visible light-induced hydrogen generation using colloidal (ZnS)(0.4)(AgInS2)(0.6) nanocrystals capped by S2- ions. *Journal of Materials Chemistry A* 2015, 3 (16), 8276-8279. http://dx.doi.org/10.1039/c5ta01240f
- 41. Kadambi, S. B.; Pramoda, K.; Ramamurty, U.; Rao, C. N. R., Carbon-Nanohorn-Reinforced Polymer Matrix Composites: Synergetic Benefits in Mechanical Properties. *ACS Applied Materials & Interfaces* 2015, 7 (31), 17016-17022. http://dx.doi.org/10.1021/acsami.5b02792
- 42. Kumar, R.; Gopalakrishnan, K.; Ahmad, I.; Rao, C. N. R., BN-Graphene Composites Generated by Covalent Cross-Linking with Organic Linkers. *Advanced Functional Materials* 2015, 25 (37), 5910-5917. http://dx.doi.org/10.1002/adfm.201502166
- 43. Pramoda, K.; Kumar, R.; Rao, C. N. R., Graphene/Single-Walled Carbon Nanotube Composites Generated by Covalent Cross-Linking. *Chemistry-an Asian Journal* 2015, 10 (10), 2147-2152. http://dx.doi.org/10.1002/asia.201500627
- 44. Pramoda, K.; Moses, K.; Maitra, U.; Rao, C. N. R., Superior Performance of a MoS2-RGO Composite and a Borocarbonitride in the Electrochemical Detection of Dopamine, Uric Acid and Adenine. *Electroanalysis* 2015, 27 (8), 1892-1898. http://dx.doi.org/10.1002/elan.201500021
- 45. Rao, C. N. R., Let us not damn it all! Current Science 2015, 109 (5), 844-844.
- 46. Rao, C. N. R., Notable Effects of Aliovalent Anion Substitution on the Electronic Structure and Properties of Metal Oxides and Sulfides. *Journal of Physical Chemistry Letters* 2015, 6 (16), 3303-3308. http://dx.doi. org/10.1021/acs.jpclett.5b01006
- 47. Rao, C. N. R.; Gopalakrishnan, K.; Maitra, U., Comparative Study of Potential Applications of Graphene, MoS2, and Other Two-Dimensional Materials in Energy Devices, Sensors, and Related Areas. *ACS Applied Materials & Interfaces* 2015, 7 (15), 7809-7832. http://dx.doi.org/10.1021/am509096x
- 48. Rao, C. N. R.; Maitra, U., Inorganic Graphene Analogs. In *Annual Review of Materials Research*, Vol 45, Clarke, D. R., Ed. Annual Reviews: Palo Alto, 2015; Vol. 45, pp 29-62.
- 49. Sreedhara, M. B.; Prasad, B. E.; Moirangthem, M.; Murugavel, R.; Rao, C. N. R., Isolation and characterization of nanosheets containing few layers of the Aurivillius family of oxides and metal-organic compounds. *Journal of Solid State Chemistry* 2015, 224, 21-27. http://dx.doi.org/10.1016/j.jssc.2014.02.020
- 50. Roy, A.; Lingampalli, S. R.; Saha, S.; Rao, C. N. R., Effects of morphology and surface area of the oxide nanostructures on the visible-light induced generation of hydrogen in ZnO(TiO2)/Cd1-xZnxS and ZnO(TiO2)/Pt/Cd1-xZnxS heterostructures (x=0.0, 0.2). *Chemical Physics Letters* 2015, 637, 137-142. http://dx.doi.org/10.1016/j.cplett.2015.08.005
- 51. Vasu, K.; Yamijala, S.; Zak, A.; Gopalakrishnan, K.; Pati, S. K.; Rao, C. N. R., Clean WS2 and MoS2 Nanoribbons Generated by Laser-Induced Unzipping of the Nanotubes. *Small* 2015, 11 (32), 3916-3920. http://dx.doi.org/10.1002/smll.201500350
- 52. Kouser, S.; Lingampalli, S. R.; Chithaiah, P.; Roy, A.; Saha, S.; Waghmare, U. V.; Rao, C. N. R., Extraordinary Changes in the Electronic Structure and Properties of CdS and ZnS by Anionic Substitution: Cosubstitution of P and Cl in Place of S. *Angewandte Chemie-International Edition* 2015, 54 (28), 8149-8153. http://dx.doi.org/10.1002/anie.201501532
- 53. Kouser, S.; Thannikoth, A.; Gupta, U.; Waghmare, U. V.; Rao, C. N. R., 2D-GaS as a Photocatalyst for Water Splitting to Produce H-2. *Small* 2015, 11 (36), 4723-4730. http://dx.doi.org/10.1002/smll.201501077



- 54. Kumar, N.; Sreedhara, M. B.; Kouser, S.; Waghmare, U. V.; Rao, C. N. R., Effect of Nitrogen Substitution in V2O3 on the Metal-Insulator Transition. *Chemphyschem* 2015, 16 (13), 2745-2750. http://dx.doi.org/10.1002/cphc.201500439
- 55. Muthu, D. V. S.; Teredesai, P.; Saha, S.; Suchitra; Waghmare, U. V.; Sood, A. K.; Rao, C. N. R., Pressure-induced structural phase transitions and phonon anomalies in ReO3: Raman and first-principles study. *Physical Review B* 2015, 91 (22), 8. http://dx.doi.org/10.1103/PhysRevB.91.224308
- 56. Heying, B.; Hayerkamp, S.; Rodewald, U. C.; Eckert, H.; Peter, S. C.; Pottgen, R., The germanides ScTGe (T = Co, Ni, Cu, Ru, Rh, Pd, Ag, Ir, Pt, Au) Structure and Sc-45 solid state NMR spectroscopy. *Solid State Sciences* 2015, 39, 15-22. http://dx.doi.org/10.1016/j.solidstatesciences.2014.11.001
- 57. Sarkar, S.; Kalsi, D.; Rayaprol, S.; Peter, S. C., Structural and magnetic properties of Nd2NiGe3. *Journal of Alloys and Compounds* 2015, 632, 172-177. http://dx.doi.org/10.1016/j.jallcom.2015.01.150
- 58. Sarkar, S.; Mumbaraddi, D.; Halappa, P.; Kalsi, D.; Rayaprol, S.; Peter, S. C., Structure and physical properties of RE2AgGe3 (RE = Ce, Pr, Nd) compounds. *Journal of Solid State Chemistry* 2015, 229, 287-295. http://dx.doi.org/10.1016/j.jssc.2015.06.003
- 59. Sarkar, S.; Subbarao, U.; Joseph, B.; Peter, S. C., Mixed valence and metamagnetism in a metal flux grown compound Eu2Pt3Si5. *Journal of Solid State Chemistry* 2015, 225, 181-186. http://dx.doi.org/10.1016/j. jssc.2014.12.023
- 60. Subbarao, U.; Jana, R.; Chondroudi, M.; Balasubramanian, M.; Kanatzidis, M. G.; Peter, S. C., Yb7Ni4InGe12: a quaternary compound having mixed valent Yb atoms grown from indium flux. *Dalton Transactions* 2015, 44 (12), 5797-5804. http://dx.doi.org/10.1039/c4dt03783a
- 61. Subbarao, U.; Sarkar, S.; Peter, S. C., Crystal structure and properties of tetragonal EuAg4In8 grown by metal flux technique. *Journal of Solid State Chemistry* 2015, 226, 126-132. http://dx.doi.org/10.1016/j.jssc.2015.02.013
- 62. Sarkar, S.; Baneijee, S.; Jana, R.; Siva, R.; Pati, S. K.; Balasubramanian, M.; Peter, S. C., Eu3Ir2In15: A Mixed-Valent and Vacancy-Filled Variant of the Sc5Co4Si10 Structure Type with Anomalous Magnetic Properties. *Inorganic Chemistry* 2015, 54 (22), 10855-10864. http://dx.doi.org/10.1021/acs.inorgchem.5b01926
- 63. Sarkar, S.; Jana, R.; Suchitra; Waghmare, U. V.; Kuppan, B.; Sampath, S.; Peter, S. C., Ordered Pd2Ge Intermetallic Nanoparticles as Highly Efficient and Robust Catalyst for Ethanol Oxidation. *Chemistry of Materials* 2015, 27 (21), 7459-7467. http://dx.doi.org/10.1021/acs.chemmater.5b03546
- 64. Shivanna, R.; Rajaram, S.; Narayan, K. S., Interface engineering for efficient fullerene-free organic solar cells. *Applied Physics Letters* 2015, 106 (12), 5. http://dx.doi.org/10.1063/1.4916216
- 65. Shoaee, S.; Deledalle, F.; Tuladhar, P. S.; Shivanna, R.; Rajaram, S.; Narayan, K. S.; Durrant, J. R., A Comparison of Charge Separation Dynamics in Organic Blend Films Employing Fullerene and Perylene Diimide Electron Acceptors. *Journal of Physical Chemistry Letters* 2015, 6 (1), 201-205. http://dx.doi.org/10.1021/jz502385n
- 66. Jain, A.; Achari, A.; Mothi, N.; Eswaramoorthy, M.; George, S. J., Shining light on clay-chromophore hybrids: layered templates for accelerated ring closure photo-oxidation. *Chemical Science* 2015, 6 (11), 6334-6340. http://dx.doi.org/10.1039/c5sc02215k
- 67. Kumar, M.; Reddy, M. D.; Mishra, A.; George, S. J., The molecular recognition controlled stereomutation cycle in a dynamic helical assembly. *Organic & Biomolecular Chemistry* 2015, 13 (39), 9938-9942. http://

- dx.doi.org/10.1039/c5ob01448d
- 68. Sikdar, N.; Jayaramulu, K.; Kiran, V.; Rao, K. V.; Sampath, S.; George, S. J.; Maji, T. K., Redox-Active Metal-Organic Frameworks: Highly Stable Charge-Separated States through Strut/Guest-to-Strut Electron Transfer. *Chemistry-a European Journal* 2015, 21 (33), 11701-11706. http://dx.doi.org/10.1002/chem.201501614
- 69. Bejagam, K. K.; Kulkarni, C.; George, S. J.; Balasubramanian, S., External electric field reverses helical handedness of a supramolecular columnar stack. *Chemical Communications* 2015, 51 (89), 16049-16052. http://dx.doi.org/10.1039/c5cc05569e
- 70. Kumar, R.; Rao, C. N. R., Assemblies of single-walled carbon nanotubes generated by covalent cross-linking with organic linkers. *Journal of Materials Chemistry A* 2015, 3 (13), 6747-6750. http://dx.doi.org/10.1039/c5ta00163c
- 71. Ghosh, C.; Haldar, J., Membrane-Active Small Molecules: Designs Inspired by Antimicrobial Peptides. *Chemmedchem* 2015, 10 (10), 1606-1624. http://dx.doi.org/10.1002/cmdc.201500299
- 72. Biswas, K., Advances in Thermoelectric Materials and Devices for Energy Harnessing and Utilization. *Proceedings of Indian National Science Academy* 2015, 81, 903-913.
- 73. Guin, S. N.; Srihari, V.; Biswas, K., Promising thermoelectric performance in n-type AgBiSe2: effect of aliovalent anion doping. *Journal of Materials Chemistry A* 2015, 3 (2), 648-655. http://dx.doi.org/10.1039/c4ta04912h
- 74. Viswanatha, R., Effect of transition metal dopants on the optical and magnetic properties of semiconductor nanocrystals. *Pramana* 2015, 84 (6), 1055-1064. http://dx.doi.org/10.1007/s12043-015-1001-0
- 75. Acharya, A.; Kumar, S. V.; Ila, H., Diversity-Oriented Synthesis of Substituted Benzo b thiophenes and Their Hetero-Fused Analogues through Palladium-Catalyzed Oxidative C-H Functionalization/ Intramolecular Arylthiolation. *Chemistry-a European Journal* 2015, 21 (47), 17116-17125. http://dx.doi. org/10.1002/chem.201501828

# **Book and Book Chapters**

- 1. Rao, C. N. R.; Biswas, K., *Essentials of Inorganic Materials Synthesis*. John Wiley & Sons: New Jersey, 2016; 978-1-118-83254-7.
- 2. Gopalakrishnan, K.; Govindaraj, A.; Rao, C. N. R., Supercapacitors Based on Graphene and Related Materials. In *Nanocarbons for Advanced Energy Storage*, Wiley-VCH Verlag GmbH & Co. KGaA: 2015; pp 227-252, 9783527680054.

#### Neuroscience Unit (NSU)

- 1. Das, A.; Holmes, T. C.; Sheeba, V., dTRPA1 Modulates Afternoon Peak of Activity of Fruit Flies *Drosophila melanogaster*. *PLoS One* 2015, 10 (7), 21. http://dx.doi.org/10.1371/journal.pone.0134213
- 2. Gogna, N.; Singh, V. J.; Sheeba, V.; Dorai, K., NMR-based investigation of the *Drosophila melanogaster* metabolome under the influence of daily cycles of light and temperature. *Molecular Biosystems* 2015, 11 (12), 3305-3315. http://dx.doi.org/10.1039/c5mb00386e
- 3. Gupta, N.; Madapura, M. P.; Bhat, U. A.; Rao, M. R. S., Mapping of Post-translational Modifications of Transition Proteins, TP1 and TP2, and Identification of Protein Arginine Methyltransferase 4 and Lysine



- Methyltransferase 7 as Methyltransferase for TP2. *Journal of Biological Chemistry* 2015, 290 (19), 12101-12122. http://dx.doi.org/10.1074/jbc.M114.620443
- 4. Mishra, L. N.; Gupta, N.; Rao, S. M. R., Mapping of post-translational modifications of spermatid-specific linker histone H1-like protein, HILS1. *Journal of Proteomics* 2015, 128, 218-230. http://dx.doi.org/10.1016/j.jprot.2015.08.001

# Theoretical Science Unit (TSU)

- 1. Hameed, S.; Jain, K.; Lakshminarayan, A., Real eigenvalues of non-Gaussian random matrices and their products. *Journal of Physics a-Mathematical and Theoretical* 2015, 48 (38), 26. http://dx.doi. org/10.1088/1751-8113/48/38/385204
- 2. Jain, A.; George, S. J., New directions in supramolecular electronics. *Materials Today* 2015, 18 (4), 206-214. http://dx.doi.org/10.1016/j.mattod.2015.01.015
- 3. Jain, K.; Stephan, W., Response of Polygenic Traits Under Stabilizing Selection and Mutation When Loci Have Unequal Effects. *G3-Genes Genomes Genetics* 2015, 5 (6), 1065-1074. http://dx.doi.org/10.1534/g3.115.017970
- 4. John, S.; Jain, K., Effect of drift, selection and recombination on the equilibrium frequency of deleterious mutations. *Journal of Theoretical Biology* 2015, 365, 238-246. http://dx.doi.org/10.1016/j.jtbi.2014.10.023
- 5. Campiglio, P.; Breitwieser, R.; Repain, V.; Guitteny, S.; Chacon, C.; Bellec, A.; Lagoute, J.; Girard, Y.; Rousset, S.; Sassella, A.; Imam, M.; Narasimhan, S., Change of cobalt magnetic anisotropy and spin polarization with alkanethiolates self-assembled monolayers. *New Journal of Physics* 2015, 17, 10. http://dx.doi.org/10.1088/1367-2630/17/6/063022
- 6. Chouhan, R. K.; Ulman, K.; Narasimhan, S., Graphene oxide as an optimal candidate material for methane storage. *Journal of Chemical Physics* 2015, 143 (4), 6. http://dx.doi.org/10.1063/1.4927141
- 7. Das, J.; Biswas, S.; Kundu, A. K.; Narasimhan, S.; Menon, K. S. R., Structure of Cr monolayer on Ag(001): A buried two-dimensional c(2 x 2) antiferromagnet. *Physical Review B* 2015, 91 (12), 8. http://dx.doi. org/10.1103/PhysRevB.91.125435
- 8. Mammen, N.; de Gironcoli, S.; Narasimhan, S., Substrate doping: A strategy for enhancing reactivity on gold nanocatalysts by tuning sp bands. *Journal of Chemical Physics* 2015, 143 (14), 6. http://dx.doi. org/10.1063/1.4932944
- 9. Fiocco, D.; Foffi, G.; Sastry, S., Memory effects in schematic models of glasses subjected to oscillatory deformation. *Journal of Physics-Condensed Matter* 2015, 27 (19), 12. http://dx.doi.org/10.1088/0953-8984/27/19/194130
- 10. Hentschel, H. G. E.; Jaiswal, P. K.; Procaccia, I.; Sastry, S., Stochastic approach to plasticity and yield in amorphous solids. *Physical Review E* 2015, 92 (6), 8. http://dx.doi.org/10.1103/PhysRevE.92.062302
- 11. Maiti, M.; Vinutha, H. A.; Sastry, S.; Heussinger, C., Free volume under shear. *Journal of Chemical Physics* 2015, 143 (14), 5. http://dx.doi.org/10.1063/1.4932338
- 12. Nandi, M. K.; Banerjee, A.; Sengupta, S.; Sastry, S.; Bhattacharyya, S. M., Unraveling the success and failure of mode coupling theory from consideration of entropy. *Journal of Chemical Physics* 2015, 143 (17), 11. http://dx.doi.org/10.1063/1.4934986
- 13. Parmar, A. D. S.; Sastry, S., Kinetic and Thermodynamic Fragilities of Square Well Fluids with Tunable Barriers to Bond Breaking. *Journal of Physical Chemistry B* 2015, 119 (34), 11243-11252. http://dx.doi.

- org/10.1021/acs.jpcb.5b03122
- 14. Chakraborty, S.; Das, S. K., Role of initial correlation in coarsening of a ferromagnet. *European Physical Journal B* 2015, 88 (6), 9. http://dx.doi.org/10.1140/epjb/e2015-60168-4
- 15. Das, S. K., Atomistic simulations of liquid-liquid coexistence in confinement: comparison of thermodynamics and kinetics with bulk. *Molecular Simulation* 2015, 41 (5-6), 382-401. http://dx.doi.org/10.1080/08927022.2014.998214
- 16. Das, S. K.; Roy, S.; Midya, J., Coarsening in fluid phase transitions. *Comptes Rendus Physique* 2015, 16 (3), 303-315. http://dx.doi.org/10.1016/j.crhy.2015.03.006
- 17. Midya, J.; Majumder, S.; Das, S. K., Dimensionality dependence of aging in kinetics of diffusive phase separation: Behavior of order-parameter autocorrelation. *Physical Review E* 2015, 92 (2), 5. http://dx.doi. org/10.1103/PhysRevE.92.022124
- 18. Roy, S.; Das, S. K., Study of critical dynamics in fluids via molecular dynamics in canonical ensemble. *European Physical Journal E* 2015, 38 (12), 7. http://dx.doi.org/10.1140/epje/i2015-15132-2
- 19. Bandyopadhyay, A.; Pati, S. K., Photophysical properties of charge transfer pairs encapsulated inside macrocycle cage: A density functional theory study. *Chemical Physics Letters* 2015, 624, 64-68. http://dx.doi.org/10.1016/j.cplett.2015.02.012
- 20. Banerjee, S.; Pati, S. K., Surface-Mediated Extraction and Photoresponse Modulation of Bisphenol A Derivatives: A Computational Study. *ACS Applied Materials & Interfaces* 2015, 7 (43), 23893-23901. http://dx.doi.org/10.1021/acsami.5b07949
- 21. Das, S.; Samanta, P. K.; Pati, S. K., Watson-Crick base pairing, electronic and photophysical properties of triazole modified adenine analogues: a computational study. *New Journal of Chemistry* 2015, 39 (12), 9249-9256. http://dx.doi.org/10.1039/c5nj01566a
- 22. Ghosh, D.; Parida, P.; Pati, S. K., Stable line defects in silicene. *Physical Review B* 2015, 92 (19), 11. http://dx.doi.org/10.1103/PhysRevB.92.195136
- 23. Ghosh, D.; Parida, P.; Pati, S. K., Spin-crossover molecule based thermoelectric junction. *Applied Physics Letters* 2015, 106 (19), 5. http://dx.doi.org/10.1063/1.4921165
- 24. Narayanaswamy, N.; Das, S.; Samanta, P. K.; Banu, K.; Sharma, G. P.; Mondal, N.; Dhar, S. K.; Pati, S. K.; Govindaraju, T., Sequence-specific recognition of DNA minor groove by an NIR-fluorescence switch-on probe and its potential applications. *Nucleic Acids Research* 2015, 43 (18), 8651-8663. http://dx.doi. org/10.1093/nar/gkv875
- 25. Pandey, B.; Sinha, S.; Pati, S. K., Quantum phases of hardcore bosons in two coupled chains: A density matrix renormalization group study. *Physical Review B* 2015, 91 (21), 7. http://dx.doi.org/10.1103/PhysRevB.91.214432
- 26. Samanta, P. K.; Pati, S. K., Theoretical understanding of two-photon-induced fluorescence of isomorphic nucleoside analogs. *Physical Chemistry Chemical Physics* 2015, 17 (15), 10053-10058. http://dx.doi.org/10.1039/c5cp00134j
- 27. Yamijala, S.; Mukhopadhyay, M.; Pati, S. K., Linear and Nonlinear Optical Properties of Graphene Quantum Dots: A Computational Study. Journal of Physical Chemistry C 2015, 119 (21), 12079-12087. http://dx.doi.org/10.1021/acs.jpcc.5b03531
- 28. Suresh, V. M.; Bandyopadhyay, A.; Roy, S.; Pati, S. K.; Maji, T. K., Highly Luminescent Microporous



- Organic Polymer with Lewis Acidic Boron Sites on the Pore Surface: Ratiometric Sensing and Capture of F- Ions. *Chemistry-a European Journal* 2015, 21 (30), 10799-10804. http://dx.doi.org/10.1002/chem.201500406
- 29. Vasu, K.; Yamijala, S.; Zak, A.; Gopalakrishnan, K.; Pati, S. K.; Rao, C. N. R., Clean WS2 and MoS2 Nanoribbons Generated by Laser-Induced Unzipping of the Nanotubes. *Small* 2015, 11 (32), 3916-3920. http://dx.doi.org/10.1002/smll.201500350
- 30. Sarkar, S.; Baneijee, S.; Jana, R.; Siva, R.; Pati, S. K.; Balasubramanian, M.; Peter, S. C., Eu3Ir2In15: A Mixed-Valent and Vacancy-Filled Variant of the Sc5Co4Si10 Structure Type with Anomalous Magnetic Properties. *Inorganic Chemistry* 2015, 54 (22), 10855-10864. http://dx.doi.org/10.1021/acs.inorgchem.5b01926
- 31. Viswanatha, R.; Waghmare, U. V., Theme Issue on Electronic Structure of Nanostructures and Correlated Nanomaterials: Theory and Experiment. *Pramana-Journal of Physics* 2015, 84 (6), 945-946. http://dx.doi. org/10.1007/s12043-015-0991-y
- 32. Baidya, S.; Waghmare, U. V.; Paramekanti, A.; Saha-Dasgupta, T., Controlled confinement of half-metallic two-dimensional electron gas in BaTiO3/Ba2FeReO6/BaTiO3 heterostructures: A first-principles study. *Physical Review B* 2015, 92 (16), 5. http://dx.doi.org/10.1103/PhysRevB.92.161106
- 33. Bhat, S. S.; Waghmare, U. V.; Ramamurty, U., Effect of oxygen vacancies on the elastic properties of zinc oxide: A first-principles investigation. *Computational Materials Science* 2015, 99, 133-137. http://dx.doi.org/10.1016/j.commatsci.2014.12.005
- 34. Bhattacharjee, S.; Gupta, K.; Jung, N.; Yoo, S. J.; Waghmare, U. V.; Lee, S. C., Site preference of NH3-adsorption on Co, Pt and CoPt surfaces: the role of charge transfer, magnetism and strain. *Physical Chemistry Chemical Physics* 2015, 17 (14), 9335-9340. http://dx.doi.org/10.1039/c4cp05557h
- 35. Bhogra, M.; Ramamurty, U.; Waghmare, U. V., Smaller is Plastic: Polymorphic Structures and Mechanism of Deformation in Nanoscale hcp Metals. *Nano Letters* 2015, 15 (6), 3697-3702. http://dx.doi.org/10.1021/nl504978t
- 36. Kandagal, V. S.; Bharadwaj, M. D.; Waghmare, U. V., Theoretical prediction of a highly conducting solid electrolyte for sodium batteries: Na10GeP2S12. *Journal of Materials Chemistry A* 2015, 3 (24), 12992-12999. http://dx.doi.org/10.1039/c5ta01616a
- 37. Kumar, K.; Sankarasubramanian, R.; Waghmare, U. V., The effect of gamma-gamma 'interface on the tensile and shear strengths of nickel-based superalloys: A first-principles study. *Computational Materials Science* 2015, 97, 26-31. http://dx.doi.org/10.1016/j.commatsci.2014.09.042
- 38. Pal, K.; Anand, S.; Waghmare, U. V., Thermoelectric properties of materials with nontrivial electronic topology. *Journal of Materials Chemistry C* 2015, 3 (46), 12130-12139. http://dx.doi.org/10.1039/c5tc02344k
- 39. Pan, J.; Waghmare, U. V.; Kumar, N.; Ehi-Eromosele, C. O.; Rao, C. N. R., Effect of Nitrogen and Fluorine Co-substitution on the Structure and Magnetic Properties of Cr2O3. *Chemphyschem* 2015, 16 (7), 1502-1508. http://dx.doi.org/10.1002/cphc.201402820
- 40. Paul, A.; Sharma, P.; Waghmare, U. V., Spin-orbit interaction, spin-phonon coupling, and anisotropy in the giant magnetoelastic effect in YMnO3. *Physical Review B* 2015, 92 (5), 10. http://dx.doi.org/10.1103/PhysRevB.92.054106

- 41. Sadasivam, S.; Waghmare, U. V.; Fisher, T. S., Electron-phonon coupling and thermal conductance at a metal-semiconductor interface: First-principles analysis. *Journal of Applied Physics* 2015, 117 (13), 10. http://dx.doi.org/10.1063/1.4916729
- 42. Sarkar, T.; Bharadwaj, M. D.; Waghmare, U. V.; Kumar, P., Mechanism of Charge Transfer in Olivine-Type LiFeSiO4 and LiFe0.5M0.5SiO4 (M = Mg or Al) Cathode Materials: First-Principles Analysis. *Journal of Physical Chemistry C* 2015, 119 (17), 9125-9133. http://dx.doi.org/10.1021/acs.jpcc.5b01692
- 43. Shirodkar, S. N.; Waghmare, U. V.; Fisher, T. S.; Grau-Crespo, R., Engineering the electronic bandgaps and band edge positions in carbon-substituted 2D boron nitride: a first-principles investigation. *Physical Chemistry Chemical Physics* 2015, 17 (20), 13547-13552. http://dx.doi.org/10.1039/c5cp01680k
- 44. Singh, A.; Shirodkar, S. N.; Waghmare, U. V., 1H and 1T polymorphs, structural transitions and anomalous properties of (Mo,W)(S,Se)(2) monolayers: first-principles analysis. *2d Materials* 2015, 2 (3), 12. http://dx.doi.org/10.1088/2053-1583/2/3/035013
- 45. Singh, H. K.; Kumar, P.; Waghmare, U. V., Theoretical Prediction of a Stable 2D Crystal of Vanadium Porphyrin: A Half-Metallic Ferromagnet. *Journal of Physical Chemistry C* 2015, 119 (45), 25657-25662. http://dx.doi.org/10.1021/acs.jpcc.5b09763
- 46. Upadhyay, S.; Sharma, D.; Satsangi, V. R.; Shrivastav, R.; Waghmare, U. V.; Dass, S., Spray pyrolytically deposited Fe-doped Cu2O thin films for solar hydrogen generation: Experiments & first-principles analysis. *Materials Chemistry and Physics* 2015, 160, 32-39. http://dx.doi.org/10.1016/j.matchemphys.2015.04.001
- 47. Mettela, G.; Bhogra, M.; Waghmare, U. V.; Kulkarni, G. U., Ambient Stable Tetragonal and Orthorhombic Phases in Penta-Twinned Bipyramidal Au Microcrystals. *Journal of the American Chemical Society* 2015, 137 (8), 3024-3030. http://dx.doi.org/10.1021/ja512340m
- 48. Kouser, S.; Lingampalli, S. R.; Chithaiah, P.; Roy, A.; Saha, S.; Waghmare, U. V.; Rao, C. N. R., Extraordinary Changes in the Electronic Structure and Properties of CdS and ZnS by Anionic Substitution: Cosubstitution of P and Cl in Place of S. *Angewandte Chemie-International Edition* 2015, 54 (28), 8149-8153. http://dx.doi.org/10.1002/anie.201501532
- 49. Kouser, S.; Thannikoth, A.; Gupta, U.; Waghmare, U. V.; Rao, C. N. R., 2D-GaS as a Photocatalyst for Water Splitting to Produce H-2. *Small* 2015, 11 (36), 4723-4730. http://dx.doi.org/10.1002/smll.201501077
- 50. Kumar, N.; Sreedhara, M. B.; Kouser, S.; Waghmare, U. V.; Rao, C. N. R., Effect of Nitrogen Substitution in V2O3 on the Metal-Insulator Transition. *Chemphyschem* 2015, 16 (13), 2745-2750. http://dx.doi.org/10.1002/cphc.201500439
- 51. Muthu, D. V. S.; Teredesai, P.; Saha, S.; Suchitra; Waghmare, U. V.; Sood, A. K.; Rao, C. N. R., Pressure-induced structural phase transitions and phonon anomalies in ReO3: Raman and first-principles study. *Physical Review B* 2015, 91 (22), 8. http://dx.doi.org/10.1103/PhysRevB.91.224308
- 52. Banik, A.; Shenoy, U. S.; Anand, S.; Waghmare, U. V.; Biswas, K., Mg Alloying in SnTe Facilitates Valence Band Convergence and Optimizes Thermoelectric Properties. *Chemistry of Materials* 2015, 27 (2), 581-587. http://dx.doi.org/10.1021/cm504112m
- 53. Roychowdhury, S.; Shenoy, U. S.; Waghmare, U. V.; Biswas, K., Tailoring of Electronic Structure and Thermoelectric Properties of a Topological Crystalline Insulator by Chemical Doping. *Angewandte Chemie-International Edition* 2015, 54 (50), 15241-15245. http://dx.doi.org/10.1002/anie.201508492
- 54. Sarkar, S.; Jana, R.; Suchitra; Waghmare, U. V.; Kuppan, B.; Sampath, S.; Peter, S. C., Ordered Pd2Ge Intermetallic Nanoparticles as Highly Efficient and Robust Catalyst for Ethanol Oxidation. *Chemistry of*



- Materials 2015, 27 (21), 7459-7467. http://dx.doi.org/10.1021/acs.chemmater.5b03546
- 55. Ekuma, C. E.; Yang, S. X.; Terletska, H.; Tam, K. M.; Vidhyadhiraja, N. S.; Moreno, J.; Jarrell, M., Metalinsulator transition in a weakly interacting disordered electron system. *Physical Review B* 2015, 92 (20), 5. http://dx.doi.org/10.1103/PhysRevB.92.201114
- 56. Kamar, N. A.; Vidhyadhiraja, N. S., Random Local Attraction Driven Metal-Superconductor Transition. *Journal of the Physical Society of Japan* 2015, 84 (1), 6. http://dx.doi.org/10.7566/jpsj.84.014704
- 57. Sen, S.; Moreno, J.; Jarrell, M.; Vidhyadhiraja, N. S., Spectral changes in layered f-electron systems induced by Kondo hole substitution in the boundary layer. *Physical Review B* 2015, 91 (15), 14. http://dx.doi.org/10.1103/PhysRevB.91.155146
- 58. Ekuma, C. E.; Moore, C.; Terletska, H.; Tam, K. M.; Moreno, J.; Jarrell, M., Finite-cluster typical medium theory for disordered electronic systems. *Physical Review B* 2015, 92 (1), 18. http://dx.doi.org/10.1103/PhysRevB.92.014209

# **Book Chapter**

1. Chattopadhyay, A.; Sinha, K. B., Trace Formulae in Operator Theory. In *Operator Algebras and Mathematical Physics*, Bhattacharyya, T.; Dritschel, M. A., Eds. Birkhauser Verlag Ag: Basel, 2015; Vol. 247, pp 1-36.

#### **Conference Papers**

- Misra, D.; Vidhyadhiraja, N. S.; Taraphder, A., A dynamical mean-field study of rare-earth nickelates. In International Conference on Strongly Correlated Electron Systems 2014, Zhitomirsky, M.; DeReotier, P. D., Eds. IOP Publishing Ltd: Bristol, 2015; Vol. 592.
- 2. Narasimhan, S., Teaching density functional theory through experiential learning. In Proceedings of the XXVI Conference on Computational Physics, CCP2014, 2015.

#### **International Centre for Materials Science (ICMS)**

- 1. Gupta, R.; Nagamanasa, H. K.; Ganapathy, R.; Kulkarni, G. U., Viscoelastic nature of Au nanoparticle-PDMS nanocomposite gels. *Bulletin of Materials Science* 2015, 38 (4), 817-823. http://dx.doi.org/10.1007/s12034-015-0957-1
- 2. Mishra, C. K.; Ganapathy, R., Shape of Dynamical Heterogeneities and Fractional Stokes-Einstein and Stokes-Einstein-Debye Relations in Quasi-Two-Dimensional Suspensions of Colloidal Ellipsoids. *Physical Review Letters* 2015, 114 (19), 5. http://dx.doi.org/10.1103/PhysRevLett.114.198302
- 3. Nagamanasa, K. H.; Gokhale, S.; Sood, A. K.; Ganapathy, R., Direct measurements of growing amorphous order and non-monotonic dynamic correlations in a colloidal glass-former. *Nature Physics* 2015, 11 (5), 403-408. http://dx.doi.org/10.1038/nphys3289
- 4. Chhetri, M.; Rana, M.; Loukya, B.; Patil, P. K.; Datta, R.; Gautam, U. K., Mechanochemical Synthesis of Free-Standing Platinum Nanosheets and Their Electrocatalytic Properties. *Advanced Materials* 2015, 27 (30), 4430-4437. http://dx.doi.org/10.1002/adma.201501056
- 5. Kalyani, A. K.; Khatua, D. K.; Loukya, B.; Datta, R.; Fitch, A. N.; Senyshyn, A.; Ranjan, R., Metastable monoclinic and orthorhombic phases and electric field induced irreversible phase transformation at room temperature in the lead-free classical ferroelectric BaTiO3. *Physical Review B* 2015, 91 (10), 12.

- http://dx.doi.org/10.1103/PhysRevB.91.104104
- 6. Loukya, B.; Negi, D. S.; Dileep, K.; Pachauri, N.; Gupta, A.; Datta, R., Effect of Bloch wave electron propagation and momentum-resolved signal detection on the quantitative and site-specific electron magnetic chiral dichroism of magnetic spinel oxide thin films. *Physical Review B* 2015, 91 (13), 10. http://dx.doi.org/10.1103/PhysRevB.91.134412
- 7. Negi, D. S.; Loukya, B.; Datta, R., Native defect induced charge and ferromagnetic spin ordering and coexisting electronic phases in CoO epitaxial thin film. *Applied Physics Letters* 2015, 107 (23), 5. http://dx.doi.org/10.1063/1.4937009
- 8. Negi, D. S.; Loukya, B.; Ramasamy, K.; Gupta, A.; Datta, R., Spatially resolved quantitative magnetic order measurement in spinel CuCr2S4 nanocrystals. *Applied Physics Letters* 2015, 106 (18), 5. http://dx.doi.org/10.1063/1.4919864
- 9. Pachauri, N.; Khodadadi, B.; Althammer, M.; Singh, A. V.; Loukya, B.; Datta, R.; Iliev, M.; Bezmaternykh, L.; Gudim, I.; Mewes, T.; Gupta, A., Study of structural and ferromagnetic resonance properties of spinel lithium ferrite (LiFe5O8) single crystals. *Journal of Applied Physics* 2015, 117 (23), 5. http://dx.doi. org/10.1063/1.4922778
- 10. Rana, M.; Chhetri, M.; Loukya, B.; Patil, P. K.; Datta, R.; Gautam, U. K., High-Yield Synthesis of Sub-10 nm Pt Nanotetrahedra with Bare < 111 > Facets for Efficient Electrocatalytic Applications. *ACS Applied Materials & Interfaces* 2015, 7 (8), 4998-5005. http://dx.doi.org/10.1021/acsami.5b00211
- 11. Sahu, R.; Dileep, K.; Negi, D. S.; Nagaraja, K. K.; Datta, R., Ambipolar behavior of Te and its effect on the optical emission of ZnO: Te epitaxial thin film. *Physica Status Solidi B-Basic Solid State Physics* 2015, 252 (8), 1743-1748. http://dx.doi.org/10.1002/pssb.201451443
- 12. Sahu, R.; Dileep, K.; Negi, D. S.; Nagaraja, K. K.; Shetty, S.; Datta, R., Structural and optical property characterization of epitaxial ZnO:Te thin films grown by pulsed laser deposition. *Journal of Crystal Growth* 2015, 410, 69-76. http://dx.doi.org/10.1016/j.jcrysgro.2014.10.033
- 13. Perunnal, S.; Roychowdhury, S.; Negi, D. S.; Datta, R.; Biswas, K., High Thermoelectric Performance and Enhanced Mechanical Stability of p-type Ge1-xSbxTe. *Chemistry of Materials* 2015, 27 (20), 7171-7178. http://dx.doi.org/10.1021/acs.chemmater.5b03434
- 14. Viswanatha, R.; Waghmare, U. V., Theme Issue on Electronic Structure of Nanostructures and Correlated Nanomaterials: Theory and Experiment. *Pramana-Journal of Physics* 2015, 84 (6), 945-946. http://dx.doi.org/10.1007/s12043-015-0991-y
- 15. Bhattacharjee, S.; Samanta, S. K.; Moitra, P.; Pramoda, K.; Kumar, R.; Bhattacharya, S.; Rao, C. N. R., Nanocomposite Made of an Oligo(p-phenylenevinylene)-Based Trihybrid Thixotropic Metallo(organo) gel Comprising Nanoscale Metal-Organic Particles, Carbon Nanohorns, and Silver Nanoparticles. *Chemistry-a European Journal* 2015, 21 (14), 5467-5476. http://dx.doi.org/10.1002/chem.201405522
- 16. Chhetri, M.; Gupta, U.; Yadgarov, L.; Rosentsveig, R.; Tenne, R.; Rao, C. N. R., Beneficial effect of Re doping on the electrochemical HER activity of MoS2 fullerenes. *Dalton Transactions* 2015, 44 (37), 16399-16404. http://dx.doi.org/10.1039/c5dt02562a
- 17. Dey, S.; Naidu, B. S.; Govindaraj, A.; Rao, C. N. R., Noteworthy performance of La1-xCaxMnO3 perovskites in generating H-2 and CO by the thermochemical splitting of H2O and CO2. *Physical Chemistry Chemical Physics* 2015, 17 (1), 122-125. http://dx.doi.org/10.1039/c4cp04578e
- 18. Dey, S.; Naidu, B. S.; Rao, C. N. R., Ln(0.5)A(0.5)MnO(3) (Ln=Lanthanide, A=Ca, Sr) Perovskites



- Exhibiting Remarkable Performance in the Thermochemical Generation of CO and H-2 from CO2 and H2O. *Chemistry-a European Journal* 2015, 21 (19), 7077-7081. http://dx.doi.org/10.1002/chem.201500442
- 19. Gopalakrishnan, K.; Sultan, S.; Govindaraj, A.; Rao, C. N. R., Supercapacitors based on composites of PANI with nanosheets of nitrogen-doped RGO, BC1.5N, MoS2 and WS2. *Nano Energy* 2015, 12, 52-58. http://dx.doi.org/10.1016/j.nanoen.2014.12.005
- 20. Gupta, U.; Naidu, B. S.; Rao, C. N. R., Remarkable effect of Pt nanoparticles on visible light-induced oxygen generation from water catalysed by perovskite oxides. *Dalton Transactions* 2015, 44 (2), 472-474. http://dx.doi.org/10.1039/c4dt02732a
- 21. Jagadeeswararao, M.; Dey, S.; Nag, A.; Rao, C. N. R., Visible light-induced hydrogen generation using colloidal (ZnS)(0.4)(AgInS2)(0.6) nanocrystals capped by S2- ions. *Journal of Materials Chemistry A* 2015, 3 (16), 8276-8279. http://dx.doi.org/10.1039/c5ta01240f
- 22. Kadambi, S. B.; Pramoda, K.; Ramamurty, U.; Rao, C. N. R., Carbon-Nanohorn-Reinforced Polymer Matrix Composites: Synergetic Benefits in Mechanical Properties. *ACS Applied Materials & Interfaces* 2015, 7 (31), 17016-17022. http://dx.doi.org/10.1021/acsami.5b02792
- 23. Kumar, R.; Gopalakrishnan, K.; Ahmad, I.; Rao, C. N. R., BN-Graphene Composites Generated by Covalent Cross-Linking with Organic Linkers. *Advanced Functional Materials* 2015, 25 (37), 5910-5917. http://dx.doi.org/10.1002/adfm.201502166
- 24. Pramoda, K.; Kumar, R.; Rao, C. N. R., Graphene/Single-Walled Carbon Nanotube Composites Generated by Covalent Cross-Linking. *Chemistry-an Asian Journal* 2015, 10 (10), 2147-2152. http://dx.doi.org/10.1002/asia.201500627
- 25. Pramoda, K.; Moses, K.; Maitra, U.; Rao, C. N. R., Superior Performance of a MoS2-RGO Composite and a Borocarbonitride in the Electrochemical Detection of Dopamine, Uric Acid and Adenine. *Electroanalysis* 2015, 27 (8), 1892-1898. http://dx.doi.org/10.1002/elan.201500021
- 26. Rao, C. N. R., Let us not damn it all! Current Science 2015, 109 (5), 844-844.
- 27. Rao, C. N. R., Notable Effects of Aliovalent Anion Substitution on the Electronic Structure and Properties of Metal Oxides and Sulfides. *Journal of Physical Chemistry Letters* 2015, 6 (16), 3303-3308. http://dx.doi.org/10.1021/acs.jpclett.5b01006
- 28. Rao, C. N. R.; Gopalakrishnan, K.; Maitra, U., Comparative Study of Potential Applications of Graphene, MoS2, and Other Two-Dimensional Materials in Energy Devices, Sensors, and Related Areas. *ACS Applied Materials & Interfaces* 2015, 7 (15), 7809-7832. http://dx.doi.org/10.1021/am509096x
- 29. Sreedhara, M. B.; Prasad, B. E.; Moirangthem, M.; Murugavel, R.; Rao, C. N. R., Isolation and characterization of nanosheets containing few layers of the Aurivillius family of oxides and metal-organic compounds. *Journal of Solid State Chemistry* 2015, 224, 21-27. http://dx.doi.org/10.1016/j.jssc.2014.02.020
- 30. Roy, A.; Lingampalli, S. R.; Saha, S.; Rao, C. N. R., Effects of morphology and surface area of the oxide nanostructures on the visible-light induced generation of hydrogen in ZnO(TiO2)/Cd1-xZnxS and ZnO(TiO2)/Pt/Cd1-xZnxS heterostructures (x=0.0, 0.2). *Chemical Physics Letters* 2015, 637, 137-142. http://dx.doi.org/10.1016/j.cplett.2015.08.005
- 31. Jana, M. K.; Singh, A.; Late, D. J.; Rajamathi, C. R.; Biswas, K.; Felser, C.; Waghmare, U. V.; Rao, C. N. R., A combined experimental and theoretical study of the structural, electronic and vibrational properties of bulk and few-layer Td-WTe2. *Journal of Physics-Condensed Matter* 2015, 27 (28), 12. http://dx.doi.

- org/10.1088/0953-8984/27/28/285401
- 32. Vasu, K.; Yamijala, S.; Zak, A.; Gopalakrishnan, K.; Pati, S. K.; Rao, C. N. R., Clean WS2 and MoS2 Nanoribbons Generated by Laser-Induced Unzipping of the Nanotubes. *Small* 2015, 11 (32), 3916-3920. http://dx.doi.org/10.1002/smll.201500350
- 33. Kouser, S.; Lingampalli, S. R.; Chithaiah, P.; Roy, A.; Saha, S.; Waghmare, U. V.; Rao, C. N. R., Extraordinary Changes in the Electronic Structure and Properties of CdS and ZnS by Anionic Substitution: Cosubstitution of P and Cl in Place of S. *Angewandte Chemie-International Edition* 2015, 54 (28), 8149-8153. http://dx.doi.org/10.1002/anie.201501532
- 34. Kouser, S.; Thannikoth, A.; Gupta, U.; Waghmare, U. V.; Rao, C. N. R., 2D-GaS as a Photocatalyst for Water Splitting to Produce H-2. *Small* 2015, 11 (36), 4723-4730. http://dx.doi.org/10.1002/smll.201501077
- 35. Kumar, N.; Sreedhara, M. B.; Kouser, S.; Waghmare, U. V.; Rao, C. N. R., Effect of Nitrogen Substitution in V2O3 on the Metal-Insulator Transition. *Chemphyschem* 2015, 16 (13), 2745-2750. http://dx.doi.org/10.1002/cphc.201500439
- 36. Muthu, D. V. S.; Teredesai, P.; Saha, S.; Suchitra; Waghmare, U. V.; Sood, A. K.; Rao, C. N. R., Pressure-induced structural phase transitions and phonon anomalies in ReO3: Raman and first-principles study. *Physical Review B* 2015, 91 (22), 8. http://dx.doi.org/10.1103/PhysRevB.91.224308
- 37. Thakur, V.; Siddhanta, S.; Narayana, C.; Shivaprasad, S. M., Size and distribution control of surface plasmon enhanced photoluminescence and SERS signal in Ag-GaN hybrid systems. *RSC Advances* 2015, 5 (129), 106832-106837. http://dx.doi.org/10.1039/c5ra24906f
- 38. Bhasker, H. P.; Thakur, V.; Shivaprasad, S. M.; Dhar, S., Role of quantum confinement in giving rise to high electron mobility in GaN nanowall networks. *Solid State Communications* 2015, 220, 72-76. http://dx.doi.org/10.1016/j.ssc.2015.07.008
- 39. Bhasker, H. P.; Thakur, V.; Shivaprasad, S. M.; Dhar, S., Quantum coherence of electrons in random networks of c-axis oriented wedge-shaped GaN nanowalls grown by molecular beam epitaxy. *Journal of Physics D-Applied Physics* 2015, 48 (25), 7. http://dx.doi.org/10.1088/0022-3727/48/25/255302
- 40. De, A.; Tangi, M.; Shivaprasad, S. M., Pre-nitridation induced In incorporation in InxGa1-xN nanorods on Si(111) grown by molecular beam epitaxy. *Journal of Applied Physics* 2015, 118 (2), 6. http://dx.doi. org/10.1063/1.4926413
- 41. Thakur, V.; Shivaprasad, S. M., Electronic structure of GaN nanowall network analysed by XPS. *Applied Surface Science* 2015, 327, 389-393. http://dx.doi.org/10.1016/j.apsusc.2014.11.082
- 42. Sydam, R.; Deepa, M.; Shivaprasad, S. M.; Srivastava, A. K., A WO3-poly(butyl viologen) layer-by-layer film/ruthenium purple film based electrochromic device switching by 1 volt application. *Solar Energy Materials and Solar Cells* 2015, 132, 148-161. http://dx.doi.org/10.1016/j.solmat.2014.08.034
- 43. Thakur, V.; Nayak, S. K.; Nagaraja, K. K.; Shivaprasad, S. M., Surface Modification Induced Photoluminescence Enhancement of GaN Nanowall Network Grown on c-Sapphire. *Electronic Materials Letters* 2015, 11 (3), 398-403. http://dx.doi.org/10.1007/s13391-015-4388-3
- 44. Kundu, P. P.; Kumari, G.; Chittoory, A. K.; Rajaram, S.; Narayana, C., Raman, IR and DFT studies of mechanism of sodium binding to urea catalyst. *Journal of Molecular Structure* 2015, 1102, 267-274. http://dx.doi.org/10.1016/j.molstruc.2015.08.029
- 45. Chellappan, K. V.; Kandappa, S. K.; Rajaram, S.; Narayan, K. S., Ferroelectric Polymer Matrix for Probing Molecular Organization in Perylene Diimides. *Journal of Physical Chemistry Letters* 2015, 6 (2), 224-229.



- http://dx.doi.org/10.1021/jz5023976
- 46. Shivanna, R.; Rajaram, S.; Narayan, K. S., Interface engineering for efficient fullerene-free organic solar cells. *Applied Physics Letters* 2015, 106 (12), 5. http://dx.doi.org/10.1063/1.4916216
- 47. Shoaee, S.; Deledalle, F.; Tuladhar, P. S.; Shivanna, R.; Rajaram, S.; Narayan, K. S.; Durrant, J. R., A Comparison of Charge Separation Dynamics in Organic Blend Films Employing Fullerene and Perylene Diimide Electron Acceptors. *Journal of Physical Chemistry Letters* 2015, 6 (1), 201-205. http://dx.doi.org/10.1021/jz502385n
- 48. Singh, V.; Mehta, B. R.; Sengar, S. K.; Kulriya, P. K.; Khan, S. A.; Shivaprasad, S. M., Enhanced Hydrogenation Properties of Size Selected Pd-C Core-Shell Nanoparticles; Effect of Carbon Shell Thickness. *Journal of Physical Chemistry C* 2015, 119 (25), 14455-14460. http://dx.doi.org/10.1021/acs.jpcc.5b04205
- 49. Viswanatha, R., Effect of transition metal dopants on the optical and magnetic properties of semiconductor nanocrystals. *Pramana* 2015, 84 (6), 1055-1064. http://dx.doi.org/10.1007/s12043-015-1001-0

# **Book Chapters**

- 1. Rao, C. N. R.; Maitra, U., Inorganic Graphene Analogs. In Annual Review of Materials Research, Vol 45, Clarke, D. R., Ed. *Annual Reviews*: Palo Alto, 2015; Vol. 45, pp 29-62.
- 2. Gopalakrishnan, K.; Govindaraj, A.; Rao, C. N. R., Supercapacitors Based on Graphene and Related Materials. In *Nanocarbons for Advanced Energy Storage*, Wiley-VCH Verlag GmbH & Co. KGaA: 2015; pp 227-252, 9783527680054.

# **Conference Paper**

1. Varun Thakur, Sanjay Kumar Nayak, Kodihalli Keeriti Nagaraja, and S. M. Shivaprasad, Improved structural quality of GaN nanowall network grown on pre-nitrided c-sapphire Emerging Electronics (ICEE), 2014 *IEEE 2nd International Conference*, DOI: 10.1109/ICEmElec.2014.7151177

# RESEARCH PUBLICATIONS OF HONORARY PROFESSORS/HONORARY FACULTY/ ENDOWED PROFESSORS

- 1. Agarwal, G. S.; Dattagupta, S., Generalized fluctuation theorems for classical systems. *Physical Review E* 2015, 92 (5), 5. http://dx.doi.org/10.1103/PhysRevE.92.052139
- 2. Agrawal, P.; Miryala, S.; Varshney, U., Use of Mycobacterium smegmatis Deficient in ADP-Ribosyltransferase as Surrogate for Mycobacterium tuberculosis in Drug Testing and Mutation Analysis. *PLoS One* 2015, 10 (4), 13. http://dx.doi.org/10.1371/journal.pone.0122076
- 3. Ali, A.; Bansal, M.; Bhattacharya, S., Ligand 5,10,15,20-Tetra(N-methyl-4-pyridyl)porphine (TMPyP4) Prefers the Parallel Propeller-Type Human Telomeric G-Quadruplex DNA over Its Other Polymorphs. *Journal of Physical Chemistry B* 2015, 119 (1), 5-14. http://dx.doi.org/10.1021/jp505792z
- 4. Aluri, S.; Rex, K.; Varshney, U., Simultaneous presence of fhs and purT genes is disadvantageous for the fitness of Escherichia coli growth. *FEMS Microbiology Letters* 2015, 362 (14), 6. http://dx.doi.org/10.1093/femsle/fnv101
- 5. Bhattacharjee, S.; Bhattacharya, S., Charge Transfer Induces Formation of Stimuli-Responsive, Chiral, Cohesive Vesicles-on-a-String that Eventually Turn into a Hydrogel. *Chemistry-an Asian Journal* 2015, 10 (3), 572-580. http://dx.doi.org/10.1002/asia.201403205

- 6. Bhattacharjee, S.; Bhattacharya, S., Orotic acid as a useful supramolecular synthon for the fabrication of an OPV based hydrogel: stoichiometry dependent injectable behavior. *Chemical Communications* 2015, 51 (31), 6765-6768. http://dx.doi.org/10.1039/c5cc01002k
- 7. Bhattacharjee, S.; Bhattacharya, S., Role of synergistic pi-pi stacking and X-H center dot center dot center dot Cl (X = C, N, O) H-bonding interactions in gelation and gel phase crystallization. *Chemical Communications* 2015, 51 (32), 7019-7022. http://dx.doi.org/10.1039/c5cc00930h
- 8. Chakrabarty, S.; Karmakar, S.; Dasgupta, C., Dynamics of Glass Forming Liquids with Randomly Pinned Particles. *Scientific Reports* 2015, 5, 10. http://dx.doi.org/10.1038/srep12577
- 9. Chakrabarty, S.; Karmakar, S.; Dasgupta, C., Vanishing of configurational entropy may not imply an ideal glass transition in randomly pinned liquids. *Proceedings of the National Academy of Sciences of the United States of America* 2015, 112 (35), E4819-E4820. http://dx.doi.org/10.1073/pnas.1512745112
- 10. Dandapat, B. S.; Singh, S. K., Unsteady two-layer film flow on a non-uniform rotating disk in presence of uniform transverse magnetic field. *Applied Mathematics and Computation* 2015, 258, 545-555. http://dx.doi.org/10.1016/j.amc.2015.02.050
- 11. Datta, S.; Bhattacharya, S., Ag+-induced reverse vesicle to helical fiber transformation in a self-assembly by adjusting the keto-enol equilibrium of a chiral salicylideneaniline. *Chemical Communications* 2015, 51 (73), 13929-13932. http://dx.doi.org/10.1039/c5cc05367f
- 12. Datta, S.; Bhattacharya, S., Differential response of cholesterol based pyrimidine systems with oxyethylene type spacers to gelation and mesogen formation in the presence of alkali metal ions. *Soft Matter* 2015, 11 (10), 1945-1953. http://dx.doi.org/10.1039/c4sm02792b
- 13. Datta, S.; Bhattacharya, S., Multifarious facets of sugar-derived molecular gels: molecular features, mechanisms of self-assembly and emerging applications. *Chemical Society Reviews* 2015, 44 (15), 5596-5637. http://dx.doi.org/10.1039/c5cs00093a
- 14. Dattagupta, S., Coherence versus decoherence a few illustrative examples. *Current Science* 2015, 109 (11), 1951-1957.
- 15. Dirks, A.; Mikelsons, K.; Krishnamurthy, H. R.; Freericks, J. K., Feshbach modulation spectroscopy of the Fermi-Hubbard model. *Physical Review A* 2015, 92 (5), 5. http://dx.doi.org/10.1103/PhysRevA.92.053612
- 16. Erinjery, J. J.; Kavana, T. S.; Singh, M., Food resources, distribution and seasonal variations in ranging in lion-tailed macaques, Macaca silenus in the Western Ghats, India. *Primates* 2015, 56 (1), 45-54. http://dx.doi.org/10.1007/s10329-014-0447-x
- 17. Freericks, J. K.; Krishnamurthy, H. R.; Sentef, M. A.; Devereaux, T. P., Gauge invariance in the theoretical description of time-resolved angle-resolved pump/probe photoemission spectroscopy. *Physica Scripta* 2015, T165, 6. http://dx.doi.org/10.1088/0031-8949/2015/t165/014012
- 18. Gupta, A.; Perlekar, P.; Pandit, R., Two-dimensional homogeneous isotropic fluid turbulence with polymer additives. *Physical Review E* 2015, 91 (3), 7. http://dx.doi.org/10.1103/PhysRevE.91.033013
- 19. Gurav, N. D.; Kulkarni, A. D.; Gejji, S. P.; Pathak, R. K., CH3OH center dot center dot center dot (H2O) (n) n=1-4 clusters in external electric fields. *Journal of Chemical Physics* 2015, 142 (21), 15. http://dx.doi. org/10.1063/1.4921380
- 20. Jamsheer, K. M.; Mannully, C. T.; Gopan, N.; Laxmi, A., Comprehensive Evolutionary and Expression



- Analysis of FCS-Like Zinc finger Gene Family Yields Insights into Their Origin, Expansion and Divergence. *PLoS One* 2015, 10 (8), 24. http://dx.doi.org/10.1371/journal.pone.0134328
- 21. Karunakaran, V.; Prabhu, D. D.; Das, S.; Varughese, S., Transformation of photophysical properties from solution to solid state in alkoxy-cyano-diphenylacetylene molecules. *Physical Chemistry Chemical Physics* 2015, 17 (28), 18768-18779. http://dx.doi.org/10.1039/c5cp02762d
- 22. Kauffman, L. H.; Ul-Haq, R., The mysterious connection between mathematics and physics. *Progress in Biophysics & Molecular Biology* 2015, 119 (3), 453-459. http://dx.doi.org/10.1016/j.pbiomolbio.2015.08.012
- 23. Kaumanns, W.; Singh, M., Towards more individual-based and fitness-oriented captive mammal population management. *Current Science* 2015, 109 (6), 1121-1129.
- 24. Kavana, T. S.; Erinjery, J. J.; Singh, M., Folivory as a Constraint on Social Behaviour of Langurs in South India. *Folia Primatologica* 2015, 86 (4), 420-431. http://dx.doi.org/10.1159/000438990
- 25. Kumar, K.; Vulugundam, G.; Kondaiah, P.; Bhattacharya, S., Co-liposomes of redox-active alkyl-ferrocene modified low MW branched PEI and DOPE for efficacious gene delivery in serum. *Journal of Materials Chemistry B* 2015, 3 (11), 2318-2330. http://dx.doi.org/10.1039/c4tb01771d
- 26. Kumar, P.; Kulkarni, A. D.; Yashonath, S., Influence of a Counterion on the Ion Atmosphere of an Anion: A Molecular Dynamics Study of LiX and CsX (X = F-, Cl-, I-) in Methanol. *Journal of Physical Chemistry B* 2015, 119 (34), 10921-10933. http://dx.doi.org/10.1021/acs.jpcb.5b00481
- 27. Maji, B.; Kumar, K.; Muniyappa, K.; Bhattacharya, S., New dimeric carbazole-benzimidazole mixed ligands for the stabilization of human telomeric G-quadruplex DNA and as telomerase inhibitors. A remarkable influence of the spacer. *Organic & Biomolecular Chemistry* 2015, 13 (30), 8335-8348. http://dx.doi.org/10.1039/c5ob00675a
- 28. Mangalam, M.; Desai, N.; Singh, M., Division of Labor in Hand Usage Is Associated with Higher Hand Performance in Free-Ranging Bonnet Macaques, Macaca radiate. *PLoS One* 2015, 10 (3), 10. http://dx.doi. org/10.1371/journal.pone.0119337
- 29. Mitra, A.; Nettimi, R. P.; Ramachandran, A.; Saha, P.; Gadagkar, R., Males and females of the social wasp Ropalidia marginata do not differ in their cuticular hydrocarbon profiles and do not seem to use any long-distance volatile mate attraction cues. *Insectes Sociaux* 2015, 62 (3), 281-289. http://dx.doi. org/10.1007/s00040-015-0408-4
- 30. Mukherjee, S.; Knut, R.; Mohseni, S. M.; Nguyen, T. N. A.; Chung, S.; Le, Q. T.; Akerman, J.; Persson, J.; Sahoo, A.; Hazarika, A.; Pal, B.; Thiess, S.; Gorgoi, M.; Kumar, P. S. A.; Drube, W.; Karis, O.; Sarma, D. D., Role of boron diffusion in CoFeB/MgO magnetic tunnel junctions. *Physical Review B* 2015, 91 (8), 6. http://dx.doi.org/10.1103/PhysRevB.91.085311
- 31. Palazzesi, F.; Prakash, M. K.; Bonomi, M.; Barducci, A., Accuracy of Current All-Atom Force-Fields in Modeling Protein Disordered States. *Journal of Chemical Theory and Computation* 2015, 11 (1), 2-7. http://dx.doi.org/10.1021/ct500718s
- 32. Qurashi, A.; Subrahmanyam, K. S.; Kumar, P., Nanofiller graphene-ZnO hybrid nanoarchitecture: optical, electrical and optoelectronic investigation. *Journal of Materials Chemistry C* 2015, 3 (45), 11959-11964. http://dx.doi.org/10.1039/c5tc02729b
- 33. Roy, S.; Choubey, S.; Bhar, K.; Sikdar, N.; Costa, J. S.; Mitra, P.; Ghosh, B. K., Counter anion dependent gradual spin transition in a 1D cobalt(II) coordination polymer. *Dalton Transactions* 2015, 44 (17), 7774-7776. http://dx.doi.org/10.1039/c5dt00056d

- 34. Sah, S.; Aluri, S.; Rex, K.; Varshney, U., One-Carbon Metabolic Pathway Rewiring in Escherichia coli Reveals an Evolutionary Advantage of 10-Formyltetrahydrofolate Synthetase (Fhs) in Survival under Hypoxia. *Journal of Bacteriology* 2015, 197 (4), 717-726. http://dx.doi.org/10.1128/jb.02365-14
- 35. Sah, S.; Varshney, U., Impact of Mutating the Key Residues of a Bifunctional 5,10-Methylenetetrahydrofolate Dehydrogenase-Cyclohydrolase from Escherichia coli on Its Activities. *Biochemistry* 2015, 54 (22), 3504-3513. http://dx.doi.org/10.1021/acs.biochem.5b00400
- 36. Sang, P. B.; Srinath, T.; Patil, A. G.; Woo, E. J.; Varshney, U., A unique uracil-DNA binding protein of the uracil DNA glycosylase superfamily. *Nucleic Acids Research* 2015, 43 (17), 8452-8463. http://dx.doi.org/10.1093/nar/gkv854
- 37. Sasidharan, A.; Swaroop, S.; Koduri, C. K.; Girish, C. M.; Chandran, P.; Panchakarla, L. S.; Somasundaram, V. H.; Gowd, G. S.; Nair, S.; Koyakutty, M., Comparative in vivo toxicity, organ biodistribution and immune response of pristine, carboxylated and PEGylated few-layer graphene sheets in Swiss albino mice: A three month study. *Carbon* 2015, 95, 511-524. http://dx.doi.org/10.1016/j. carbon.2015.08.074
- 38. Shetty, S.; Bhattacharyya, S.; Varshney, U., Is the cellular initiation of translation an exclusive property of the initiator tRNAs? *RNA Biology* 2015, 12 (7), 675-680. http://dx.doi.org/10.1080/15476286.2015.104350 7
- 39. Shukla, V.; Gupta, A.; Pandit, R., Homogeneous isotropic superfluid turbulence in two dimensions: Inverse and forward cascades in the Hall-Vinen-Bekharevich-Khalatnikov model. *Physical Review B* 2015, 92 (10), 9. http://dx.doi.org/10.1103/PhysRevB.92.104510
- 40. Singh, S. K.; Dandapat, B. S., Thin film flow of Casson liquid over a nonlinear stretching sheet in the presence of a uniform transverse magnetic field. *Canadian Journal of Physics* 2015, 93 (10), 1067-1075. http://dx.doi.org/10.1139/cjp-2014-0294
- 41. Sorb, Y. A.; Ravindran, T. R., Synthesis of Ge-Sn at high pressure and high temperature in a laser-heated diamond anvil cell. *Philosophical Magazine* 2015, 95 (2), 158-166. http://dx.doi.org/10.1080/14786435.201 4.993346
- 42. Sorb, Y. A.; Sornadurai, D.; Condensed Matter Phys Div Mat, S., Structural phase transitions of ionic layered PbFX (X = Cl- or Br-) compounds under high pressure. *Materials Research Bulletin* 2015, 65, 1-6. http://dx.doi.org/10.1016/j.materresbull.2014.12.055
- 43. Sunda, A. P., Ammonium-based protic ionic liquid doped Nafion membranes as anhydrous fuel cell electrolytes. *Journal of Materials Chemistry A* 2015, 3 (24), 12905-12912. http://dx.doi.org/10.1039/c5ta02315g
- 44. Sureshkumar, D.; Gunasundari, T.; Chandrasekaran, S., Tandem aziridine ring opening-disulfide formation-reduction-Michael addition in one-pot mediated by tetrathiomolybdate. *Tetrahedron* 2015, 71 (39), 7267-7281. http://dx.doi.org/10.1016/j.tet.2015.04.003
- 45. Tewari, M.; Monika; Varghese, R. K.; Menon, M.; Seth, P., Astrocytes mediate HIV-1 Tat-induced neuronal damage via ligand-gated ion channel P2X7R. *Journal of Neurochemistry* 2015, 132 (4), 464-476. http://dx.doi.org/10.1111/jnc.12953
- 46. Zaunmair, P.; Mangalam, M.; Kaumanns, W.; Singh, M.; Slotta-Bachmayr, L., Patterns of dominance relationships among the females of a captive female-only group of lion-tailed macaques (Macaca silenus) during the course of the introduction of a new adult male. *Current Science* 2015, 109 (4), 803-807.



- 47. Zhang, W.; Naidu, B. S.; Ou, J. Z.; O'Mullane, A. P.; Chrimes, A. F.; Carey, B. J.; Wang, Y. C.; Tang, S. Y.; Sivan, V.; Mitchell, A.; Bhargava, S. K.; Kalantar-zadeh, K., Liquid Metal/Metal Oxide Frameworks with Incorporated Ga2O3 for Photocatalysis. *ACS Applied Materials & Interfaces* 2015, 7 (3), 1943-1948. http://dx.doi.org/10.1021/am5077364
- 48. Zimik, S.; Nayak, A. R.; Pandit, R., A Computational Study of the Factors Influencing the PVC-Triggering Ability of a Cluster of Early Afterdepolarization-Capable Myocytes. *PLoS One* 2015, 10 (12), 24. http://dx.doi.org/10.1371/journal.pone.0144979
- 49. Zimik, S.; Vandersickel, N.; Nayak, A. R.; Panfilov, A. V.; Pandit, R., A Comparative Study of Early Afterdepolarization-Mediated Fibrillation in Two Mathematical Models for Human Ventricular Cells. *PLoS One* 2015, 10 (6), 20. http://dx.doi.org/10.1371/journal.pone.0130632

\*\*\*

# AWARDS / DISTINCTIONS

The following faculty and honorary faculty members of the Centre have received various honours and awards both at the national and international level in recognition of their significant contributions to the progress of science and technology.

#### Prof. C. N. R. Rao

Japan Government's highest civilian award, the Order of the Rising Sun, Gold and Silver Star.

Honorary Doctor of Science from Institute of Liver and Biliary Sciences (ILBS), New Delhi.

Honorary Doctor of Engineering from National Cheng Kung University, Tainan, Taiwan.

Kanbirkar Award 2016 of Shivaji University, Kolhapur.

Honoris Causa Doctorate of Science of D.Y. Patil University, Pune.

Honoris Causa Doctorate of Science of IIT Kanpur.

#### Prof. Roddam Narasimha

Guru Shreshta - 2015 from the Institution of Engineering and Technology, September 15, 2015.

Distinguished Alumnus in the Global Alumni Meet of University of Mysore Alumni Association on February 06, 2016.

#### Prof. M.R.S. Rao

Goyal Prize in Life Sciences for 2012-2013

#### Prof. Umesh V. Waghmare

Infosys Prize in Engineering and Computer Science (2015).

CNR Rao Prize Lecture in Advanced Materials, Materials Research Society of India (2016).

### Prof. K. R. Sreenivas

Prof. Satish Dhawan Award Young Engineers for the year 2013

# Prof. Tapas Kumar Kundu

Received the Dr. Nitya Anand endowment lecture award by Indian National Science Academy, 2015.

Received the G.P. Chatterjee Memorial Award for 2015-2016, awarded by the Indian Science Congress Association, Ministry of Science and Technology, Govt. of India. Presented at the 103rd Indian Science Congress, January 2016.

#### **Prof. Srikanth Sastry**

Distinguished Alumnus Award, Indian Institute of Technology, Bombay, 2015.

## Dr. T. Govindaraju

Sir C V Raman State Award Young Scientists for the years 2014



#### Dr. Sebastian C. Peter

MRSI (Materials Research Society of India) Medal for 2016.

## Dr. Subi J. George

NASI-SCOPUS Young Scientist Award 2015 in Chemistry.

#### Dr. Santosh Ansumali

2016 Outstanding Referee of American Physical Society (APS) journals.

#### Dr. Kanishka Biswas

NASI-Young Scientist Platinum Jubilee Award (2015) in Chemical Sciences.

Young Scientist Research Award, DAE-BRNS, India (2015).

Emerging Investigator 2015 in inorganic chemistry by Inorganic Chemistry Frontiers, Royal Society of Chemistry (RSC).

#### The Most Valuable Staff Member prize

Mr. H. S. Seetharama Sarma, Sr. Admin Assistant was awarded "The Most Valuable Staff Member" prize for the year 2015.

#### **IPO Motivation Award 2015**

A special award titled "IPO MOTIVATION AWARD" from Indian Patent Office has been conferred upon Jawaharlal Nehru Centre for Advanced Scientific Research in the National IP Awards 2015 function, in recognition of significant achievements of the organisation in the field of patent oriented R & D and IP promotion.

#### Best Ornamental/Vegetable Garden to the Centre

The Centre bagged consolidated prize for "Best Ornamental/Vegetable Garden" instituted by the Mysore Horticultural Society, Lalbagh, Bangalore. The prize was presented at a function on August 14, 2015.

#### AWARDS RECEIVED BY THE STUDENTS

Mr. S. R. Lingampalli (Ph. D. student, NCU), Mr. K. Gopalakrishnan (Ph. D. student, CPMU), Ms. Sunita Dey (Ph. D. student, CPMU) and Mr. Uttam Gupta (Ph. D. student, CPMU), research supervisor: Prof. C. N. R. Rao, were awarded the Sheikh Saqr Student Fellowships.

Mr. Divakara SS Murthy Uppu, a student of Prof. Jayanta Haldar, NCU received Gandhian Young Technological (GYTI) Award 2016 under Technological-Edge category (BIRAC-GYTI) at a function held at Rashtrapathi Bhavan, New Delhi on December 13, 2015. The research group will receive 15 lakh grant to take the invention forward.

Mr. Piyush Chaturbedy (Research Associate, CPMU; supervisor: Prof. M. Eswaramoorthy has received ACS Chemical Biology Best Poster Award in International Symposium on Chemical Biology and Drug Discovery at Kolkata during March 1-3, 2016.

Ms. Ananya Mishra (Ph. D. student, NCU; research supervisor: Dr. Subi George) was awarded best poster prize in the 18th CRSI National Symposium in Chemistry at Chandigrah during February 5-7, 2016.

#### AWARDS RECEIVED BY HONORARY FACULTY MEMBERS

# Prof. Dipankar Chatterji

Padma Shri-2016

# Prof. Raghavendra Gadagkar

Cross of the Order of Merit of the Federal Republic of Germany – 2015

# **FELLOWSHIPS**

#### Prof. C.N.R. Rao

Corresponding Member of Australian Academy of Sciences

# Prof. V. Nagaraja

President Elect, Indian Society of Cell Biology (2015-16)

#### Mrs. Indumati Rao

Fellow of the National Academy of Sciences.

# Prof. Anuranjan Anand

Fellow of Indian National Science Academy (INSA), New Delhi

# Prof. Chandrabhas Narayana

Sheikh Sagr RAK-CAM Senior Fellowships

# **Prof. Srikanth Sastry**

Sheikh Saqr RAK-CAM Senior Fellowship J C Bose National Research Fellowship, 2015.

# Dr. Rajesh Ganapathy

Sheikh Sagr Career Award Fellowship

# Dr. Ranjani Viswanatha

Sheikh Sagr Career Award Fellowship

#### FELLOWSHIP RECEIVED BY HONORARY FACULTY MEMBER

# Prof. Ajay Sood

Fellow of the Royal Society, London.



# **MEMBERSHIPS / APPOINTMENTS**

# Prof. K. S. Narayan

Member of Physics - Expert Committee for DST-FIST Programme.

Member of DST - Solar Energy Research Initiative (SERI) Committee.

Member of Project Advisory Committee of the International Cooperation Programmes of DST-

Materials Sciences and Engineering.

#### Prof. Shobhana Narasimhan

Member, Board of Governors, IIT Gandhinagar.

Member, Executive Council, Central University, Sagar, Madhya Pradesh.

Core Group Member, Young Scientists Expert Committee, SERB.

#### Dr. Kanishka Biswas

Young Affiliate of The World Academy of Sciences (TWAS) for the year 2015.

#### Dr. Ranjani Viswanatha

Founding member, Indian National Young Academy of Science (INYAS), a Young Academy under the umbrella of INSA.

# Prof. Tapas Kumar Kundu

Vice President, the Society of Biological Chemists (India), 2015-16.

Adjunct Faculty in the Special Centre for Molecular Medicine, Jawaharlal Nehru University, New Delhi (2015-2020).

Visiting Professor in the Department of Biological Science, Indian Institute of Science Education and Research, Kolkata, 2015.

#### Dr. Sebastian C. Peter

Member, Indian National Young Academy of Science (2016-2020).

# **EDITORIAL BOARDS**

# Prof. Shobhana Narasimhan

Editorial Board Member, Current Science.

Editorial Board Member, Nature Scientific Reports.

#### Dr. T. Govindaraju

Member of the Board of Scientific Advisors of Bioorganics & Applied Materials Private Limited

# EDITORIAL BOARD MEMBERSHIP OF HONORARY FACULTY MEMBER

# Prof. Raghavendra Gadagkar

Member, Current Ethology (2015 - )



# FINANCIAL STATEMENT

Name : JAWAHARLAL NEHRU CENTRE FOR

ADVANCED SCIENTIFIC RESEARCH

Address : Jakkur Post, Bangalore - 560 064

Year Ended : 31st March 2016

Assessment Year : 2016-17

ANNUAL REPORT 2015-16



# G.R. VENKATANARAYANA

CHARTERED ACCOUNTANTS

Partners:

CA. G.R. Venkatanarayana, B.Com., F.C.A.,

CA. G.S. Umesh, B.Com., F.C.A.,

CA. Venugopal N. Hegde, B.Com., F.C.A.,

No. 618, 75th Cross, 6th Block, Rajajinagar, Bengaluru-560 010. Ph: 23404921 / 64537325 Fax: 23500525

Email: grvauditor@gmail.com 1grvenkat@gmail.com

# AUDITORS' REPORT TO THE MEMBERS OF THE GOVERNING BODY OF JAWAHARLAL NEHRU CENTRE FOR ADVANCED SCIENTIFIC RESEARCH

We have audited the attached Balance Sheet of Jawaharlal Nehru Centre For Advanced Scientific Research as at March 31, 2016 and also the Income & Expenditure Account for the year ended on that date and the Receipts and Payment account for the year ended on that date annexed thereto.

# Management's responsibility for the financial statements

Management is responsible for the preparation of these financial statements that give a true and fair view of the financial position and financial performance and drawn up in prescribed forms as suggested by Department of Science & Technology of Government of India and are in conformity with the generally accepted accounting principles in India. This responsibility includes the design, implementation and maintenance of internal control relevant to preparation and presentation of the financial statements that give a true and fair view and are free from material misstatement whether due to fraud or error.

#### Auditor's responsibility

Our responsibility is to express an opinion on these financial statements based on our audit. We conducted our audit in accordance with auditing standards generally accepted in India. Those standards require that we comply with the ethical requirements and plan and perform the audit to obtain reasonable assurance about whether the financial statements are free of material misstatement.

An audit involves performing procedures to obtain audit evidence about the amounts and disclosures in the financial statements. The procedure selected depends on the auditors' judgment including the assessments of risks of material misstatement of the financial statements, whether due to fraud or error. In making those risk assessments, the auditors consider internal controls relevant to the JNCASR's preparation and fair presentation of the financial statements in order to design audit procedures that are appropriate in the circumstances. An audit also includes assessing the accounting principles used and significant estimates made by management as well as evaluating the overall financial statements presentation. We believe that the audit evidence we have obtained is sufficient and appropriate to provide a basis for our audit opinion.



Accountant

# Opinion

In our opinion and to the best of our information and according to the explanations given to us, the financial statements have been drawn up in prescribed forms under the Department of Science & Technology of Government of India, and are in conformity with the generally accepted accounting principles in India and read along with the notes forming part of the accounts, give a true and fair view;

i) In the case of Balance sheet, of the state of affairs of the entity as at March 31, 2016; and

ii) In the case of Income and Expenditure account, of the excess of income over expenditure for the year ended on that date.

# Report on other legal and regulatory requirements

- 1. We have obtained all the information and explanations, which to the best of our knowledge and belief were necessary for the purpose of our audit.
- 2. In our opinion proper books of accounts as required by law have been kept by Jawaharlal Nehru Centre For Advanced Scientific Research so for as it appears from our examination of those books.
- 3. The Balance Sheet, Income and Expenditure Account and Receipts and Payment account dealt with by this report are in agreement with the books of account.
- 4. The Balance Sheet and Income and Expenditure Account dealt with by this report are prepared in accordance with the Accounting Standards issued by the Institute of Chartered Accountants of India subject to the following observations:
- (i) Non-Provisions of accrued liability in respect of leave encashment which is not in conformity with the Accounting, Standard 15 [Accounting for retirement benefits in the financial statements of Employers] issued by the Institute of Chartered Accountants of India, [Refer Note No.3 of Schedule No.24]
- (ii) The amount spent on acquisition of fixed assets has been deducted from the total grants/ subsidies received in the Income & Expenditure account. This is not in conformity with the Accounting Standard- 5 issued by the Institute of Chartered Accountants of India. It has been explained that this format has been consistently used to present the accounts before the authority granting the funds.

(iii) Royalty received during the year Rs. 3,88,009/- has been credited to Corpus Fund and not to the Income and Expenditure Account, which is not in accordance with the generally accepted accounting principles.

(iv) The Institution has to regularize the contributions/ grants received during the year from foreign funding agencies, as the registration granted to the Institution under the provisions of Foreign Contribution Regulation Act, 2010 has been withdrawn w.ef. June 19, 20,15. The Foreign contributions received thereafter requires approval from the authorities concerned.

For M/s G R Venkatanarayana Chartered Accountants

> (G R Venkatanarayana) Partner

Membership No. 018067 Firm Regn. No. 004616S

M/s. G.R. VERNATANARAYANA
Chartered Accountants
618, 75th Cross, 6th Block,
Rajajinagar, BANGALORE-560 010



Place: Bangalore

Date: 14.07.2016

### JAWAHARLAL NEHRU CENTRE FOR ADVANCED SCIENTIFIC RESEARCH BALANCE SHEET AS AT 31st MARCH 2016

| Description                                | Schedule                        | Current year      | Previous year     |
|--|---------------------------------|-------------------|-------------------|
| ė  |                                 | 2015-16<br>Amount | 2014-15<br>Amount |
| LIABILITIES                                |                                 | Amount            | Alijount          |
| Corpus/capital fund                        | 1                               | 2,35,72,86,607.27 | 2,29,87,92,268.05 |
| Reserves & surpluses                       | 2                               | 18,72,372.55      | -5,00,14,036.28   |
| Earmarked and endowment funds              | 3                               | 27,59,27,184.34   | 24,54,67,567.83   |
| Secured loans and borrowings               | 4                               | 0.00              | 0.00              |
| Unsecured loans and borrowings             | 1<br>2<br>3<br>4<br>5<br>6<br>7 | 0.00              | 0.00              |
| Deferred credit liabilities                | 6                               | 0.00              | 0.00              |
| Current liabilities and provisions         | 7                               | 2,04,27,968.22    | 2,61,38,376.02    |
| Other funds-cluster studies                |                                 | 39,541.00         | 39,541.00         |
| Scheme balances                            | s 1                             | 54,57,69,288.84   | 26,79,86,630.43   |
|  | otal                            | 3,20,13,22,962.22 | 2,78,84,10,347.05 |
| ASSETS                                     |                                 |                   |                   |
| Fixed assets (Gross)                       | 8                               | 2,35,72,86,607.27 | 2,29,87,92,268.05 |
| Investments-Endowment funds                | 8 9                             | 25,35,59,101.88   | 22,30,01,170.00   |
| Investment - Others                        | 10                              | 0.00              | 0.00              |
| Current Assets, loans, advances etc.       | 11                              | 59,04,77,253.07   | 26,66,16,909.00   |
|  |                                 |                   |                   |
|  | otal                            | 3,20,13,22,962.22 | 2,78,84,10,347.05 |
| Significant accounting policies            | 24                              |                   |                   |
| Contingent liabilities & notes on accounts | 25                              |                   |                   |

Accountant

BANGA

Schedule 1 to 25 are integral part of accounts

This is the Balance sheet referred to in our report of even date.

For M/s G R Venkatanarayana Chartered Accountants

[G.R.VENKATNARAYANA]
Partner

Membership No. 018067 Place : Bangalore, Date : 14/07/2016. For Jawaharlal Nehru Centre for Advanced Scientific Research

> Sampad Patra Accounts Officer

Prof. V. Nagaraja President A. N. Jayachandra Sr. Administrative Officer

# JAWAHARLAL NEHRU CENTRE FOR ADVANCED SCIENTIFIC RESEARCH INCOME AND EXPENDITURE ACCOUNT FOR THE YEAR ENDED 31 MARCH 2016

| Description                                  | Schedule | Current year                                   | Previous year   |
|--|----------|--|-----------------|
|  | No       | 2015-16  | 2014-15         |
| Income                                       |          | Amount   | Amount          |
| Income from services                         | 12       | 0.00   | 0.00            |
| Grants/subsidies received                    | 13       | 60,00,00,000.00                                | 53,45,97,000.00 |
| arana/subsidies received                     | 15       | 60,00,00,000.00                                | 53,45,97,000.00 |
| Less: Extent of fixed assests procured       | 1 1      | 5,84,94,339.22                                 | 12,70,31,508.73 |
| i inco doctor product                        | 1 1      | 54,15,05,660.78                                | 40,75,65,491.27 |
| Add:Proceeds of sale of fixed assets         | 1 1      | 0.00   | 0.00            |
|  | 1 1      | 54,15,05,660.78                                | 40,75,65,491.27 |
| Income from fees/subscriptions etc           | 14       | 22,88,005.00                                   | 19,33,880.00    |
| Income from investments                      | 15       | 0.00   | 0.00            |
| Royalty income, publication, licence fee etc | 16       | 1,10,949.00                                    | 7,58,858.22     |
| Interest earned                              | 17       | 26,24,252.00                                   | 1,75,79,306.00  |
| Other income                                 | 18       | 2,78,38,100.93                                 | 8,35,24,196.00  |
| Increase/decrease in stocks                  | 19       | 0.00   | 0.00            |
| То   | tal      | 57,43,66,967.71                                | 51,13,61,731.49 |
| Expenditure                                  |          |  |                 |
| Establishment expenses                       | 20       | 30,86,52,566.36                                | 26,36,01,891.00 |
| Other administrative expenses                | 21       | 21,36,58,488.11                                | 24,22,06,205.70 |
| Expenditure on grants, subsidies etc         | 22       | 0.00   | 0.00            |
| Interest & bank charges                      | 23       | 35,255.41                                      | 46,485.00       |
| To   | tal      | 52,23,46,309.88                                | 50,58,54,581.70 |
|  |          | Station of the calculation actions with the co |                 |
| Excess of income over expenditure            |          | 5,20,20,657.83                                 | 55,07,149.79    |
| - Prior period expenses                      |          | 1,34,249.00                                    | 0.00            |
| Balance brought forward                      |          | -5,00,14,036.28                                | -5,55,21,186.07 |
| Balance carried to balance sheet             |          | 18,72,372,55                                   | -5,00,14,036.28 |
| Significant accounting policies (Enclosed)   | 24       |  |                 |
| Contingent liabilities & notes on accounts   | 25       |  |                 |

Schedule 1 to 25 are integral part of Accounts

This is the Income and Expenditure account referred to in our report of even date.

For M/s G R Venkatanarayana Chartered Accountants

[G.R.VENKATNARAYANA]
Partner
Membership No. 018067

Place: Bangalore, Date: 14/07/2016.

For Jawaharlal Nehru Centre for Advanced Scientific Research

> Sampad Patra Accounts Officer

Prof. V. Nagaraja President A. N. Jayachandra Sr. Administrative Officer



JAWAHARLAL CENTRE FOR ADVANCED SCIENTIFIC RESEARCH RECEIPTS AND PAYMENT ACCOUNT FOR THE YEAR ENDED 31.03.2016

| OPENING BALANCES & RECEIPTS   | 2015-16<br>Amount                                  | 2014-15<br>Amount                                   | PAYMENTS & CLOSING BALANCES   | 2015-16<br>Amount | 2014-15<br>Amount               |
|---|--|---|---|-------------------|---------------------------------|
| 1.Opening balances: - Cash in hand & imprest at Centre                        | 3,67,733.00  | 1,34,088.00   | 1   | 30,82,26,662.36   | 25,97,65,377.00                 |
| Bank balances:  |  |   | - Administrative Expenses - Expenditure on behalf of endowments   | 20,37,45,452.11   | 23,23,97,416.05<br>40,58,298.00 |
| In savings bank accounts:   |  |   | Sub total :   | 51,52,63,890.47   | 49,62,21,091.05                 |
| - Canara Bank<br>- Union Bank of India  | 2,37,14,947.57                                     | 30,00,144.13  | 30,00,144.13 II.Payment made against funds 1,75,103.00 for various projects:  | 000               | c                               |
| - SBI<br>In Deposit accounts:   | 2,20,082.00  | 1,42,881.00   | =   | 00:0              | 0.00                            |
| - At Canara Bank<br>- At SBI<br>- At HDFC Trust                               | 5,69,67,000.00<br>6,15,00,000.00<br>8,67,05,500.00 | 11,39,08,000.00<br>6,15,00,000.00<br>8,67,05,500.00 | 11,39,08,000.00 <u>IV.Expenditure on Fixed assets and</u> 6,15,00,000.00 <u>Capital Work-in-progress:</u> 8,67,05,500.00 - Purchase of fixed assets | 5 68 37 073 22    | 12 53 33 550 73                 |
| Sub total :   | 22,96,57,439.57                                    | 26,55,65,716.13                                     |   |                   |                                 |
| II.Grants received:   |  | 45  | V.Refund of surplus money/loans   | 3,00,00,000.00    | 56,781.00                       |
| - From DST-Grant in aid   | 60,00,00,000.00                                    | 53,45,97,000.00                                     | 53,45,97,000.00 VI.Finance charges(Bank charges)  | 36,312.41         | 0.00                            |
| - From other agencies   | 0.00   | 0.00  |   |                   |                                 |
| - On behalf of endowments/corpus  | 27,79,167.63                                       | 65,00,000.00<br>54,10,97,000.00                     |   |                   |                                 |
| III.Income on investments: Interest on FD's: - From earmarked/endowment funds | 36,34,816.00                                       | 94,33,904.00  |   | -                 |                                 |
| - From own funds Sub total :  | 2,15,13,250.00                                     | 48,27,874.00<br>1,42,61,778.00                      |   |                   |                                 |
| N.Interest received on SB accounts:   | 26,24,252.00                                       | 17,51,432.00  |   |                   |                                 |
| soun own tunds  | 6,48,677.00  | 0.00  |   |                   |                                 |
| Sub total :   | 32,72,929.00                                       | 17,51,432.00  |   |                   |                                 |
| Balance carried forward   | 86,08,57,602.20                                    | 82,26,75,926.13                                     | 82,26,75,926.13 Balance carried forward   | 60,21,37,276.10   | 62,16,11,532.78                 |

ANNUAL REPORT 2015-16

# RECEIPTS AND PAYMENT ACCOUNT FOR THE YEAR ENDED 31.03.2016 (Contd...) JAWAHARLAL CENTRE FOR ADVANCED SCIENTIFIC RESEARCH

| OFENING BALANCES & RECEIPTS                 | 2015-16<br>Amount | 2014-15<br>Amount | PAYMENTS & CLOSING BALANCES                    | 2015-16<br>Amount | 2014-15<br>Amount                       |
|---|-------------------|-------------------|--|-------------------|---|
| Balance brought forward                     | 86,08,57,602.20   | 82,26,75,926.13   | 82,26,75,926.13 Balance brought forward        | 60,24,37,276.10   | 62,16,11,532.78                         |
| V.Other Income:                             | e e               | 0 44 050 22       | VII. Other payments:                           |                   |   |
| - Licence fee                               | 0.00              | 1.230.00          | - Earnest money deposit returned               | 000               | 000                                     |
| - Collections from visitors, guest room etc | 22,70,417.00      | 19.55.929.00      | - Staff advances (Festival adv. etc.)          | 40 47 400 00      | 0.00                                    |
| - From fee, subscription etc                | 6,64,075.00       | 4,81,782.00       | - Refund to projects                           | 0.00              | 3 75 00 000 00                          |
| - CSIR fellowships, UGC, DBT, SRFP          | 1,98,91,074.00    | 1,51,17,533.00    | - Other advances                               | 7.000.00          | 000000000000000000000000000000000000000 |
| - Overhead recoveries                       | 0.00              | 2,00,00,000.00    | - Security deposit returned                    | 6.06,442.00       | 0.00                                    |
| - From corpus                               | 00.00             | 0.00              | - TDS payments                                 | 39,00,358.00      | 0.00                                    |
| - From others                               | 30,18,092.93      | 21,80,722.00      | - Advances to faculty                          | 29.69.991.00      | 38.15.532.00                            |
| Sub total:                                  | 2,58,43,658.93    | 4,06,49,052.22    | - Payment to sundry creditors                  | 1,56,82,861.80    | 10,81,55,520.85                         |
|   |                   |                   | Sub total :                                    | 2,42,14,052.80    | 15,01,19,052.85                         |
| VI.Amount received from projects            | 0.00              | 3,00,00,00,000.00 | 3,00,00,000.00 VIII.Closing balances:          |                   |   |
| VIII.Other receipts:                        |                   |                   | - Cash in hand & imprest at Centre             | 1,60,650.00       | 3,67,733.00                             |
| - Income tax refunds                        | 13,52,978.00      | 7,44,878.00       | Bank balances:<br>In savings bank accounts at: |                   |   |
| - From sundry creditors                     | 0000              | 10,17,33,491.85   | - Canara Bank                                  | 2,83,40,348,23    | 2.37.14.947.57                          |
| - Staff advances recovered                  | 3,882.00          | 3,000.00          | - Union Bank of India                          | 1,89,537.00       | 1.82.177.00                             |
| - Settlement of advance to faculty          | 2,91,439.00       | 4,59,085.00       | - State Bank Of India                          | 4,95,435.00       | 2,20,082.00                             |
| - Earnest money received                    | 0.00              | 0.00              | In deposit accounts at:                        |                   |   |
| - Project funding received                  | 0.00              | 0.00              | - At Canara Bank                               | 5,69,67,000.00    | 5,69,67,000.00                          |
| - GSLI receipt                              | 0.00              | 35,192.00         | - At SBI                                       | 7,72,66,669.00    | 6,15,00,000.00                          |
| - Support to meetings                       | 81,26,908.00      | 50,87,400.00      | - At HDFC Trust                                | 10,67,05,500.00   | 8,67,05,500.00                          |
| Sub total :                                 | 97,75,207.00      | 10,80,63,046.85   | Sub total :                                    | 26,99,64,489.23   | 22,92,89,706.57                         |
| TOTAL                                       | 89,64,76,468.13   | 1,00,13,88,025.20 | TOTAL  | 89.64.76.468.13   | 4 00 43 88 025 20                       |

This is the Receipts and payment account referred to in our report of even date.

For Jawaharial Nehru Centre for Advanced Scientific Research

For M/s G R Venkatanarayana

CHARAVAL P [ G.R. VENKATNARAYANA ] Chartered Accountants Partner

Membership No. 018067 Place: Bangalore, Date: 14/07/2016.

A. N. Jayachandra Sr. Administrative Officer

Prof. V. Nagaraja President

JAWAHARLAL NEHRU CENTRE FOR ADVANCED SCIENTIFIC RESEARCH CPF & NPS FUND STATEMENT OF AFFAIRS FOR THE YEAR ENDED 31.03.2016

| Particulars   | Amount                   | Amount                | Particulars  | Amount         | Amount                                 |
|---|--------------------------|-----------------------|--|----------------|--|
| CONTRIBUTORY PROVIDENT FUND   |                          |                       | INVESTMENT OF FUNDS:                                 |                | TIPO III                               |
| SUBSCRIPTION:   |                          |                       | Investments in :                                     |                |  |
| Opening balance<br>Add :Subscriptions received during the year          | 67,88,791.00             | 6,44,33,036.00        | 6,44,33,036.00 Government of India 8 % Bonds (SHCIL) | 1,40,00,000.00 |  |
| <ul> <li>Amount not consider in prior years</li> </ul>                  | 5,81,357.00              |                       |  |                |  |
| Loan repayments   | 31,85,226.00             | 20 000 00 70 7        | Fixed Deposits at Canara Bank                        | 3,62,48,573.00 |  |
| interest on supscriptions   | 00,620,10,00             | 8.08.56.035.00        | 1,04,42,999.00 rixed Deposit at HDFC                 | 6,20,00,000.00 | 11,22,48,573.00                        |
| Less: Loans granted during the year<br>Less: Final settlement           | 23,76,469.00 7,18,460.00 |                       | Closing Cash and Bank Balance:                       |                |  |
|   |                          |                       | Cash at Bank:  |                |  |
| Closing balance   |                          | 7,77,61,106.00        | 7,77,61,106.00 SB A/C No.17513                       |                |  |
| NOTTIBIBITION   |                          |                       | Canara Bank, IISc branch                             | 39,62,347.15   |  |
| Opening balance   |                          | 4.50.76.016.00        | Net closing balance at bank                          |                | 39,62,347.15                           |
| Add: Contribution during the year<br>Amount not consider in prior years | 1,00,745.00              |                       | TDS GOI Bonds (2013-14) receivable                   |                | 1,48,000.00                            |
| Interest on total contributions   | 38,80,643.00             | 65,27,837.00          | 65,27,837.00 TDS-GOI Bonds (2014-15) receivable      |                | 1.48.000.00                            |
| 100 MOS   |                          | 5,16,03,853.00        |  |                |  |
| Less: Final settlement  | 3,44,803.00              |                       | TDS-GOI Bonds (2015-16) receivable                   |                | 1,49,400.00                            |
| Closing balance   |                          | 5,12,59,050.00        | 90   | -              |  |
| NEW PENSION SCHEME  |                          |                       | Accrued interest on Deposits in HDFC                 |                | 1,03,82,033.33                         |
| SUBSCRIPTION  |                          |                       | Accrued interest on Deposits in Canara               |                | 10,74,704.79                           |
| Opening balance   |                          | 80,551.00             | 9.5  |                |  |
| Total   |                          | 80,551.00             |  | · ·            |  |
| Withdrawal  |                          | 0.00                  |  |                |  |
| Closing balance   |                          | 80,551.00             |  |                |  |
| CONTRIBUTION  |                          |                       |  |                |  |
| Opening balance   |                          | 74,482.00             |  |                |  |
| Total   |                          | 74,482.00             |  |                |  |
| Withdrawal  |                          | 0.00                  |  |                |  |
| Closing balance   |                          | 74,482.00             |  |                |  |
| Payable to Centre   |                          | 2,399.00              |  |                |  |
| Payable to canteen  |                          | 2,500.00              | 2,500.00 Balance deficit                             |                | 10,67,029.73                           |
| Total   |                          | 12,91,80,088.00 Total | Total  |                | 12 94 80 088 00                        |
|   |                          | -                     |  |                | ······································ |

14,31,00,000.00 | 10tal
For Jawaharlal Nehru Centre for Advanced Scientific Research

For M/s G R Venkatanarayana

Chartered Accountants

Prof. V. Nagaraja President

A. N. Jayachandra Sr. Administrative Officer

Accounts Officer

Membership No. 018067 Place: Bangalore, dated::14/07/2016. [G.R.VENKATANARAYANA] Partner

# JAWAHARLAL NEHRU CENTRE FOR ADVANCED SCIENTIFIC RESEARCH Schedule forming part of the accounts

| Schedule forming part  |   |  |
|--|---|--|
| Description  | 2015-16                                     | 2014-15                                      |
| SCHEDULE 1 Conital founds  | Amount                                      | Amount                                       |
| SCHEDULE 1- Capital fund: Balance as at the beginning of the year  | 2,29,87,92,268.05                           | 2,17,17,60,759.32                            |
| Lazz - Depresiation up to the end of provious year   | 2,29,87,92,268.05                           | 2,17,17,60,759.32                            |
| Less: Depreciation up to the end of previous year  | 69,89,00,407.00<br><b>1,59,98,91,861.05</b> | 60,45,84,316.00<br><b>1,56,71,76,443.3</b> 2 |
| Add: Addition to fixed assets during current year  | 5,84,94,339.22                              | 12,70,31,508.73                              |
| Less: Deletion to fixed assets during current Year   | <b>1,65,83,86,200.27</b> 0.00               | <b>1,69,42,07,952.0</b> 5                    |
| Less: Depreciation for the current year  | <b>1,65,83,86,200.27</b><br>9,09,74,642.00  | <b>1,69,42,07,952.0</b> 5<br>9,43,16,091.00  |
| Add : Depreciation reserve per contra  | <b>1,56,74,11,558.27</b> 78,98,75,049.00    | <b>1,59,98,91,861.0</b> 5 69,89,00,407.00    |
| TOTAL  | 2,35,72,86,607.27                           | 2,29,87,92,268.05                            |
| SCHEDULE 2- Reserves and surpluses:  | 2/33/72/33/937127                           | 2/23/07/32/200103                            |
| General reserve:   |   |  |
| Surplus/deficit in income and expenditure account  | 18,72,372.55                                | -5,00,14,036.28                              |
| SCHEDULE 3- Earmarked / endowment funds:<br>A: Infrastructure corpus fund  |   |  |
| Opening balance  | 17,22,35,149.54                             | 20,74,14,037.54                              |
| Additions during the year  | 1,03,88,009.00                              | 0.00   |
| Funds-Income from investments made   | 1,60,99,198.39                              | 1,48,21,112.00                               |
| Interest from savings bank - Endowment account Sub total   | 6,48,677.00<br><b>19,93,71,033.93</b>       | 0.00<br><b>22,22,35,149.54</b>               |
| Less : Support to grant accounts   | 0.00  | 5,00,00,000.00                               |
| Total : Infrastructure corpus fund   | 19,93,71,033.93                             | 17,22,35,149.54                              |
| City Taylor Selfer in the City of the City |   |  |
| B : Other funds  |   |  |
| Opening balance of the Funds  Add: Additions:  | 7,32,32,418.29                              | 6,67,95,008.29                               |
| Funds/donations/grants/royalties   | 23,94,733.63                                | 81,73,206.00                                 |
| Funds-Income from investments made   | 44,45,774.49                                | 39,95,708.00                                 |
|  | 8,00,72,926.41                              | 7,89,63,922.29                               |
| Less: Funds-utilisation/expenditure incurred   | 35,16,776.00                                | 57,31,504.00                                 |
| Total : Other funds  | 7,65,56,150.41                              | 7,32,32,418.29                               |
| Grand Total - Infrastructure corpus and other funds  | 27,59,27,184.34                             | 24,54,67,567.83                              |
| SCHEDULE 4- Secured loans and borrowings:  | 0.00  | 0.00   |
| SCHEDULE 5- Unsecured loans and borrowings:  | 0.00  | 0.00   |
| SCHEDULE 6- Deferred credit liabilities:   | 0.00  | 0.00   |
| SCHEDULE 7- Current liabilities and provisions   | E7 04 046 00                                | F2 20 4F6 22                                 |
| Sundry creditors EMD/security deposits   | 57,91,246.00                                | 52,30,156.00                                 |
| Sundry creditors for others  | 1,44,23,504.22                              | 2,09,08,220.02                               |
| Unpaid stipend/salary  | 2,13,218.00                                 | 0.00   |
| TOTAL  | 2,04,27,968.22                              | 2,61,38,376.02                               |



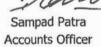
JAWAHARLAL NEHRU CENTRE FOR ADVANCED SCIENTIFIC RESEARCH

| Schedule forming par<br>Description                              | 2015-16                                  | 2014-15   |
|--|--|---|
|  | Amount                                   | Amount  |
| SCHEDULE 8- Fixed assets   |  |   |
| Land - Free hold   | 1,77,15,351.00                           | 1,77,15,351.00  |
| Buiildings :   | 5-00-00-00-00-00-00-00-00-00-00-00-00-00 | P.C. O.C. O.C. T. T. C. |
| General  | 8,78,33,491.26                           |   |
| Hostel building  | 1,56,60,055.00                           | 1,56,60,055.00  |
| New lab building - AMRL  | 2,59,30,339.00                           |   |
| Animal house   | 67,88,701.00                             | 67,87,344.00  |
| Staff housing  | 43,19,353.00<br>30,91,348.00             | 43,19,353.00<br>30,91,348.00                                |
| ETU building<br>Engineering & mechanical unit block              | 74,26,272.00                             | 74,26,272.00  |
| Other buildings like extn. to hostel, College etc.,              | 1,18,83,626.00                           | 1,18,83,626.00  |
| Nano science block   | 70,42,909.00                             | 70,42,909.00  |
| Extention to pauling building - Biology block                    | 47,66,109.00                             | 47,66,109.00  |
| Dining hall & kitchen block                                      | 1,24,04,330.00                           | 1,24,04,330.00  |
| Radio active lab   | 2,03,233.00                              | 2,03,233.00   |
| International centre for material science                        | 5,01,48,316.00                           | 5,01,48,316.00  |
| Lecture hall & academic block                                    | 96,36,712.00                             | 96,36,712.00  |
| Hostel phase II  | 1,95,52,377.00                           | 1,95,52,377.00  |
| STP building   | 2,91,699.00                              | 2,91,699.00   |
| Hostel phase III   | 2,75,01,103.00                           | 2,75,01,103.00  |
| International house  | 2,31,42,418.00                           | 2,31,42,418.00  |
| CNR Rao hall of science  | 1,03,33,669.38                           | 1,03,33,669.38  |
| Extention to HIV lab   | 10,16,085.00                             | 10,16,085.00  |
| Security office block  | 7,42,632.00<br>82,92,632.00              | 7,42,632.00<br>82,92,632.00                                 |
| Animal house - Additional block<br>Residential quarters (Sr. AO) | 36,59,034.00                             | 36,59,034.00  |
| Child care centre  | 7,28,827.00                              | 7,28,827.00   |
| Hostel phase -IV   | 2,59,34,842.00                           | 2,59,34,842.00  |
| Extention to biology lab   | 1,94,24,005.00                           | 1,94,24,005.00  |
| SCADA - DG room  | 2,40,660.00                              | 2,40,660.00   |
| President's residence  | 77,88,054.00                             | 77,88,054.00  |
| Visiting students hostel   | 3,39,82,070.00                           | 3,39,82,070.00  |
| Health centre  | 32,43,422.00                             | 32,43,422.00  |
| Nano institute shivanapura                                       | 37,09,242.00                             | 37,09,242.00  |
| EOBU lab block   | 2,09,11,646.00                           | 2,09,11,646.00  |
| Post-Doc housing-Srirampuram                                     | 1,54,86,086.00                           | 72,07,547.00  |
| Material science lab block                                       | 5,54,31,961.00                           | 5,54,31,961.00  |
| New auditorium   | 2,20,24,759.00<br>28,32,158.00           | 1,18,69,596.00<br>13,99,038.00                              |
| Radio active lab-Type II   | 55,34,04,175.64                          | 53,35,35,996.64   |
| Infrastructure facilities:                                       | 33/34/04/173:04                          | 33,33,33,330.04   |
| Roads, streetlights, drianages, partitions etc                   | 9,60,86,502.32                           | 9,35,62,366.32  |
| Tubewells and water supply                                       | 2,48,912.00                              | 2,48,912.00   |
|  | 9,63,35,414.32                           | 9,38,11,278.32  |
| Plant/machinery/equipment:                                       |  |   |
| Scientific equipments/plant/machinery                            | 85,69,65,732.74                          | 83,92,10,112.45   |
| ICMS - Laboratory equipments & facilities                        | 25,55,39,691.00                          | 25,24,63,341.00   |
| Equipments - Chemistry & physics of materials                    | 7,40,41,456.00                           | 7,40,41,456.00  |
|  | 1,18,65,46,879.74                        | 1,16,57,14,909.45   |
| Others:  |  | 22 22 222 22  |
| /ehicles   | 38,12,510.00                             | 27,03,373.00  |
| Furniture and fixtures   | 7,60,00,105.87                           | 7,14,85,500.87  |
| Office equipment   | 2,00,56,041.41                           | 2,00,56,041.41  |
| Computer/peripherals   | 7,47,66,175.00                           | 7,22,15,961.00<br>11,27,38,560.00                           |
| Electrical installations   | 11,27,38,560.00                          | 2,83,97,426.21  |
| Library books Library journals                                   | 2,86,10,377.14<br>17,08,36,276.15        | 16,50,90,479.15   |
| Library Journals   | 48,68,20,045.57                          | 47,26,87,341.64   |
| Intangible Assets: Softwares                                     | 1,64,64,741.00                           | 1,53,27,391.00  |
| TOTAL  |  | 2,29,87,92,268.05   |
| Less - Depreciation up to the end of previous year               | 69,89,00,407.00                          | 60,45,84,316.00   |
| Depreciation for the current year                                | 9,09,74,642.00                           | 9,43,16,091.00  |
| Written down value of the assets as at the year end              | 1,56,74,11,558.27                        | 1,59,98,91,861.05   |
| Add - depreciation reserve per contra                            | 78,98,75,049.00                          | 69,89,00,407.00   |
| TOTAL  |  | 2,29,87,92,268.05   |



# JAWAHARLAL NEHRU CENTRE FOR ADVANCED SCIENTIFIC RESEARCH Schedule forming part of the accounts

| Description  |         | 2015-16         | 2014-15         |
|--|---------|-----------------|-----------------|
|  |         | Amount          | Amount          |
| COURT I TO Yourselve and a Franchised (and assessment of   |         |                 |                 |
| SCHEDULE 9- Investments - Earmarked/endowment f  | unas    |                 |                 |
| Long term deposits   |         |                 |                 |
| 4  |         |                 |                 |
| Fixed deposits with HDFC (Trust deposits)  |         | 10,67,05,500.00 | 8,67,05,500.00  |
| Fixed deposits with Canara Bank  |         | 5,69,67,000.00  | 5,69,67,000.00  |
| Fixed deposit with SBI   |         | 7,72,66,669.00  | 6,15,00,000.00  |
| Interest accrued on fixed deposits with banks / HDFC   | - 1     | 1,26,19,932.88  | 1,78,28,670.00  |
|  | TOTAL   | 25,35,59,101.88 | 22,30,01,170.00 |
|  |         |                 |                 |
| SCHEDULE 10- Investments - Others Short Term Deposits  |         | 0.00            | 0.00            |
|  | TOTAL   | 0.00            | 0.00            |
|  | - CTALL | 0.00            | 0.00            |
| Schedule 11- Current Assets, loans, advances etc.,   |         | - 1             |                 |
| Cash & bank balances (Schemes)   |         |                 |                 |
| Cash in hand - Schemes account   |         | 63,211.00       | 98,790.00       |
| Cash at bank - Schemes - Canara Bank   |         | 92,28,654.58    | 5,28,87,840.43  |
| Fixed deposit with Canara Bank (Schemes)   |         | 47,42,00,000.00 | 18,50,00,000.00 |
| Fixed deposit with SBI (Schemes)   |         | 18,71,395.00    | 0.00            |
| No. of the Control of | total_  | 48,53,63,260.58 | 23,79,86,630.43 |
| Loans and advances (Schemes)   |         |                 |                 |
| Interest accrued on fixed deposits with banks  |         | 1,37,82,162.00  | 0.00            |
| TDS receivable   |         | 4,58,463.00     | 0.00            |
| Receivables from various funding agencies  |         | 4,61,65,403.26  | 0.00            |
|  | total   | 6,04,06,028.26  | 0.00            |
| Total of Sch   | nemes   | 54,57,69,288.84 | 23,79,86,630.43 |
| Cash & bank balances   |         | 4 40 000 00     | 2 47 560 06     |
| Cash in hand grant account   |         | 1,40,320.00     | 3,17,568.00     |
| Cash in hand endowment account   |         | 20,330.00       | 50,165.00       |
| Cash at bank - Canara Bank - Grants  |         | 2,20,11,844.67  | 64,92,555.64    |
| Cash at bank - Canara Bank - Endowments  |         | 63,74,804.56    | 1,72,22,391.93  |
| Cash at bank - Union Bank  |         | 1,89,537.00     | 1,82,177.00     |
| Cash at bank - SBI   |         | 4,95,435.00     | 2,20,082.00     |
|  | total   | 2,92,32,271.23  | 2,44,84,939.57  |
| Loans and advances   |         | 0.70.000.00     | 400 440 00      |
| Advances to staff  |         | 9,78,882.00     | 4,22,619.00     |
| Other advances & receivables   |         | 14,29,777.00    | 7,03,144.00     |
| Receivable from scheme   |         | 1,00,00,000.00  | 0.00            |
| SRFP - Receivables   |         | 6,38,405.00     | 0.00            |
| TDS receivable   |         | 23,95,770.00    | 29,95,104.00    |
| Imprest balance  |         | 32,859.00       | 24,472.00       |
|  | total   | 1,54,75,693.00  | 41,45,339.00    |
| Total of other than Sch  |         | 4,47,07,964.23  | 2,86,30,278.57  |
|  | OTAL    | 59,04,77,253.07 | 26,66,16,909.00 |





# JAWAHARLAL NEHRU CENTRE FOR ADVANCED SCIENTIFIC RESEARCH Schedule forming part of the accounts

| " Description  |          | 2015-16                             | 2014-15                           |
|--|----------|-------------------------------------|-----------------------------------|
|  |          | Amount                              | Amount                            |
| SCHEDULE 12- Income from sales / services  | -        | 0.00                                | 0.00                              |
| SCHEDULE 13- Grants/subsidies:   |          | 50 00 00 000 00                     | F2 4F 07 000 00                   |
| Grants - DST   |          | 60,00,00,000.00                     | 53,45,97,000.00<br>0.00           |
| Grants - From Governement agencies/travel grants etc.  |          | 0.00                                | 0.00                              |
| Grants - From other Institutes   |          | 0.00                                | 0.00                              |
| Grants - Other international agencies  | TOTAL    | 60,00,00,000.00                     | 53,45,97,000.00                   |
| COURT IN E 4.4 Yearns from for / subscriptions etc.  |          |                                     |                                   |
| SCHEDULE 14- Income from fee/subscriptions etc: Income from fee, subscriptions, medical contribution etc., |          | 22,88,005.00                        | 19,33,880.00                      |
| income from fee, subscriptions, medical contribution etc.,   | TOTAL    | 22,88,005.00                        | 19,33,880.00                      |
| SCHEDULE 15- Income from investments;  | -        | 0.00                                | 0.00                              |
|  |          |                                     |                                   |
| SCHEDULE 16- Royalty income, publication, licence  | fee etc: | 0.00                                | 6 20 402 22                       |
| From royalty   |          | 0.00                                | 6,20,403.22                       |
| Licence fee  | TOTAL    | 1,10,949.00                         | 1,38,455.00<br><b>7,58,858.22</b> |
|  | TOTAL    | 1,10,949.00                         | 7,30,030.22                       |
| SCHEDULE 17- Interest earned:  | 1        | 200                                 | 4 50 27 074 00                    |
| From term deposits   |          | 0.00                                | 1,58,27,874.00<br>17,51,432.00    |
| From SB acounts with nationalised banks  | TOTAL    | 26,24,252.00<br><b>26,24,252.00</b> | 1,75,79,306.00                    |
| SCHEDULE 18- Other income:   |          |                                     |                                   |
|  |          | 45 52 950 00                        | 42,47,473.00                      |
| From Visitors house, Guest rooms, Students residense etc,  |          | 45,52,850.00<br>1,58,52,986.00      | 1,51,17,533.00                    |
| CSIR Fellowships, ICMS, SRFP reimbursement etc,.   |          | 40,38,088.00                        | 1,51,17,555.00                    |
| Prior Year Receipts - SRFP<br>Overhead recoveries  | - 1      | 0.00                                | 90,00,000.00                      |
| Support from JNC Corpus  |          | 0.00                                | 5,00,00,000.00                    |
| Miscellaneous income   |          | 1,16,675.00                         | 0.00                              |
| From others (tender fee & other fee collected)   |          | 32,77,501.93                        | 10,17,026.00                      |
| Other Receipts (Uncashed Cheques reversed)   |          | 0.00                                | 41,42,164.00                      |
| other receipes (officialities arranged to the season)  | TOTAL    | 2,78,38,100.93                      | 8,35,24,196.00                    |
| SCHEDULE 19- Increase / decrease in stock:   | -        | 0.00                                | 0.00                              |

# JAWAHARLAL NEHRU CENTRE FOR ADVANCED SCIENTIFIC RESEARCH Schedule forming part of the accounts

| B1-11  | 2015-16                    | 2014-15         |
|--|----------------------------|-----------------|
| Description  | Amount                     | Amount          |
| SCHEDULE 20- Establishment expenses:                 | 1000 0000 0005 000 000 000 |                 |
| Salaries & scholarship to students                   | 22,63,32,391.11            | 18,34,62,695.00 |
| Wages  | 6,19,07,509.00             |                 |
| Allowances (Medical reimbursements etc.,)            | 63,84,799.25               |                 |
| Bonus  | 3,09,708.00                |                 |
| Contribution to CPF                                  | 47,88,803.00               |                 |
| Contribution to new pension scheme                   | 48,40,482.00               |                 |
| Contribution to group gratuity scheme                | 23,19,171.00               |                 |
| Leave encashment benefits                            | 5,96,231.00                |                 |
| Retirement & terminal benefits                       | 0.00                       | 28,01,907.00    |
| LTC  | 11,73,472.00               | 15,66,985.00    |
| TOTA   | L 30,86,52,566.36          | 26,36,01,891.00 |
| SCHEDULE 21- Other Administrative expenses           |                            |                 |
| Electricity & power                                  | 4,97,04,585.00             | 5,38,49,099.00  |
| Water charges  | 59,60,871.00               | 45,80,521.00    |
| Insurance  | 8,33,263.00                | 7,32,753.00     |
| Repairs & maintenance                                | 3,71,85,964.00             | 4,06,34,393.00  |
| Rents, rates & taxes                                 | 6,63,283.00                | 8,42,329.00     |
| Vehicles running & maintenance                       | 65,78,250.00               | 63,15,438.00    |
| Postage, telephone & communication                   | 74,40,320.00               | 66,82,422.00    |
| Printing, stationery, books                          | 76,69,264.00               | 50,69,699.48    |
| Travelling and conveyance                            | 61,68,955.00               | 35,13,233.00    |
| Expneses on seminars/workshops/discussion meetings   | 58,83,684.06               | 1,26,72,974.50  |
| Membership & subscriptions                           | 1,54,330.00                | 4,95,019.00     |
| Professional charges                                 | 67,93,304.00               | 1,40,15,036.00  |
| Laboratory consumables                               | 4,88,48,872.28             | 4,69,86,895.72  |
| Frieght inwards                                      | 4,62,250.00                | 21,49,262.00    |
| Advertisement & publicity                            | 27,25,721.00               | 37,20,479.00    |
| Student residence, guest house, I house, etc         | 29,53,420.00               | 28,99,878.00    |
| Statutory audit fee                                  | 70,000.00                  | 56,180.00       |
| POBE & POCE prgramme                                 | 5,30,064.00                | 12,13,037.00    |
| Summer research fellowship & student programme       | 44,81,153.77               | 19,54,728.00    |
| ICMS - Workshops, Schools etc,.                      | 14,13,435.00               | 16,84,991.00    |
| ICMS - Visitor programmes (National & international) | 1,99,492.00                |                 |
| ICMS - Recurring expenses                            | 81,69,029.00               | 86,45,200.00    |
| ICMS - Scientists & supporting staff                 | 86,88,778.00               | 54,66,788.00    |
| Commonwealth meeting                                 | 80,200.00                  | 1,76,44,350.00  |
| TOTA   | L 21,36,58,488.11          | 24,22,06,205.70 |
| IVIA   |                            |                 |
| SCHEDULE 22- Expenditure on grants, subsidies et     | 0.00                       | 0.00            |
| SCHEDULE 23- Interest and bank charges:              | 35,255.41                  | 46,485.00       |





### **SCHEDULE NO. 24**

### Accounting policies for the Year 2015-16

- 1. The fixed assets are stated at cost. The Centre has identified depreciation on Fixed Assets, and since they are created out of grant in Aid funds, they have been classified the same in the statement of affairs under Capital fund and also under Fixed Assets schedule respectively.
- 2. Grants received and utilized for procurement of Fixed Assets have been reduced from the total grants received in the Income and Expenditure Account and the same have been included under the Capital Fund Account.
- 3. The leave encashment to the staff members is accounted as and when it is paid.
- 4. Investments of the Centre are stated at cost.
- 5. The foreign currency transactions are translated at the rates prevailing on the date of transaction.
- 6. Previous year figures have been regrouped and reclassified to read in conformity with the current year's figures.
- 7. The Centre has put in to operation a system whereby the accounting standards with respect to the above are brought in conformity with the mandatory accounting standards recommended by the institute of Chartered Accounting of India
- 8. Royalty and overhead have been accounted under Corpus Fund.
- 9. The Expenditure listed under Schedule 20 as Establishment Expenses included the salaries paid to Faculty, Scientific and Research Personnel. The Expenditure listed under the Schedule 21 as Administrative Expenses included the expenses towards Laboratory Consumables and Seminar/Workshops/Discussion meetings exclusively incurred for Research purpose.

10. Fluctuations in foreign currency on account of procurement of fixed assets are capitalized with the respective fixed asset.

Sampad Patra

Accounts Officer/

Prof. V. Nagaraja President

Place: Bangalore Date: 14/07/2016. A. N. Jayachandra Sr. Administrative Officer

For M/s G R Venkatanarayana Chartered Accountants

[G.R.VENKATNARAYANA]
Partner

Membership No. 018067

# JAWAHARLAL NEHRU CENTRE FOR ADVANCED SCIENTIFIC RESEARCH Schedule forming part of the accounts

### **SCHEDULE 25**

| 2015-16 | 2014-15              |
|---------|----------------------|
| Amount  | Amount               |
| NIL     | NIL                  |
| NIL     | NIL                  |
|         |                      |
|         |                      |
| NIL     | NIL                  |
|         | Amount<br>NIL<br>NIL |





Inauguration of Neuroscience building by Hon'ble Union Minister of Science & Technology & Earth Sciences, Dr. Harsh Vardhan, February 09, 2016.



Dr. Harsh Vardhan, Hon'ble Union Minister of Science and Technology and Earth Sciences visited the Centre for an interaction with Prof. C.N.R. Rao and faculty members. He also inaugurated the Neuroscience Unit building on February 09, 2016.



Prof Umesh V. Waghmare received the prestigious Infosys Prize (Engineering & Computer Science) 2015. Hon'ble President of India, Shri Pranab Mukherjee presented the prize at a function held on February 13, 2016.



Mr. Kris Gopalakrishnan, speaker of ISRO Satish Dhawan Lecture, with Prof. C.N.R. Rao and Prof. V. Nagaraja, February 24, 2016 at Kannada Auditorium, JNCASR.



National Science Day Programme, February 25, 2016.



The first JNCASR-Industry meeting (March 08, 2016)



# JAWAHARLAL NEHRU CENTRE FOR ADVANCED SCIENTIFIC RESEARCH

(A Deemed to be University)

Jakkur, Bangalore – 560 064 | Tel: 080 2208 2750 | Fax: 080 2208 2766 e-mail: admin@jncasr-ac-in | Website: http://www-jncasr-ac-in